

Report on the first half of the fiscal year 2007/08

Key Figures for the Wolford Group (May 1 to October 31, 2007)

Amounts in thousands of EUR	First quarter ended	Second quarter ended	Six months ended		Change
except per-share data		Oct. 31, 2007	Oct. 31, 2007		in %
Sales	30,517	45,990	76,507	64,737	18.18%
EBITDA	(1,427)	9,842	8,415	6,704	25.53%
EBITDA margin	-4.68%	21.40%	11.00%	10.36%	
EBIT	(3,066)	8,162	5,096	3,562	43.07%
EBIT margin	-10.05%	17.75%	6.66%	5.50%	
Profit/(loss) from continuing operations before taxes	(3,544)	7,551	4,007	2,605	53.84%
Net profit/(loss) for the period	(2,999)	6,613	3,614	2,543	42.13%
Earnings/(loss) per share in EUR	(0.61)	1.35	0.74	0.54	37.78%
Profit from continuing operations before taxes,					
plus depreciation, amortization and impairment	(1,905)	9,231	7,326	5,746	27.48%
Capital expenditure excluding financial assets	2,665	1,723	4,388	4,011	9.40%
Depreciation, amortization and impairment	1,639	1,680	3,319	3,142	5.64%
Net debt			29,098	28,014	3.87%
Shareholders' equity			76,187	66,366	14.80%
Equity ratio based on total assets			47.92%	46.09%	
Debt/equity ratio			38.19%	42.21%	
Average staff count for period (in full-time equivalents)			1,630	1,426	14.31%

Notes to the IFRS interim consolidated financial statements for the period ended October 31, 2007: Wolford's fiscal year ends on April 30. Information on the first half of the year thus relates to the period from May 1 to October 31. The interim report for the period ended October 31, 2007 was prepared in accordance with International Financial Reporting Standards, specifically IAS 34 (Interim Reporting). The accounting policies from April 30, 2007 were applied unchanged. This report and these financial statements have not been audited or reviewed by an independent auditor.

Stock Data

in EUR	2007/08	2006/07
ISIN		AT0000834007
Number of shares outstanding at Oct. 31	5,000,000	5,000,000
of which dividend-bearing	4,900,000	4,750,000
Earnings per share for the period	0.74 EUR	0.54 EUR
Stock price on April 30	34.99 EUR	19.40 EUR
Stock price high for first half of fiscal year	39.74 EUR	32.50 EUR
Stock price low for first half of fiscal year	30.50 EUR	16.66 EUR
Stock price on Oct. 31	30.70 EUR	32.50 EUR
Market capitalization on Oct. 31	153,500,000 EUR	162,500,000 EUR
Trading volume (average daily number of shares)	16,725	20,196



Market environment

Key drivers of the global economy in the first half of the Wolford Group's 2007/08 fiscal year (the six months from May 1 to October 31, 2007) were the continuing tight international commodity markets and, critically, the difficulties of US subprime mortgage lenders and the resulting slump in the mortgage market. Propelled by

brisk internal consumption and sustained vigorous exports, the positive economic trend in Euroland continued despite the euro's growing strength against the American dollar. In Asia as well, the business trend during the reporting period remained strong.

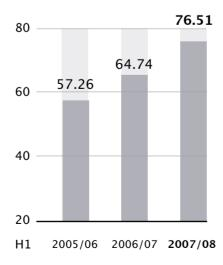
* Sources: WIFO, OECD, OeNB

Sales

Double-digit growth in all principal markets and strategic distribution channels Even amid the significant volatility that characterized the market especially during the second half of the 2007 calendar year, the Wolford Group kept up its rapid growth, with pronounced sales increases both in the first and second quarter of the 2007/08 fiscal year. Cumulative sales over the first six months of the fiscal year grew by 18.2 percent from EUR 64.7 million to EUR 76.5 million. In the

process, Wolford delivered double-digit growth rates in all markets and strategic distribution channels. This is eloquent proof that the consistent realignment of the Wolford product offering – particularly in the Ready-to-Wear lines – and the clearly focussed investment at the points of sale have been the right strategies to pursue.

Sales (in EUR million)



Region by region, the Wolford Group's sales performance was as follows: In markets such as the Netherlands (up 34.3 percent), the United Kingdom (up 32.6 percent in Group currency: 33.1 percent in British pounds) and Scandinavia (up 23.6 percent), the international luxury label from Austria made excellent headway in the first half of the fiscal year. Wolford also achieved substantial growth in the Austrian home market (up 18.6 percent), in France (up 16.3 percent). Switzerland (up 13.6 percent in Group currency; 19.1 percent in Swiss francs) and Spain (up 13.0 percent). Double-digit growth also continued in Germany (up 10.9 percent) and Italy (up 10.3 percent) as well as the USA (up 10.3 percent in Group currency: 18.9 percent in US dollars). In Central and Eastern Europe and Asia/Oceania, Wolford enjoyed attractive sales growth thanks to the intensified, controlled growth strategy implemented in these regions.

The tight focus on monobrand distribution quality was reflected, among other ways, in the growth in controlled distribution. With a sales expansion of 26.7 percent (or 13.3 percent on a like-for-like basis), Wolford's proprietary stores - boutiques, shop-in-shops and factory outlets accounted for much of the growth. In the first half of 2007/08 the prime movers of revenue among these points of sale remained the Wolford boutiques. Thus, sales with partneroperated boutiques increased by 21.5 percent and Wolford-owned boutiques saw even higher sales growth of 28.7 percent. Overall, the boutiques registered revenue growth of 25.9 percent in the six-month reporting period compared to the first half of the prior year.

Earnings

Vigorous earnings growth outpaces rate of sales expansion Even steeper than the sales trend in the first six months of the fiscal year was Wolford's growth in earnings.

In the second quarter, which along with the third quarter is traditionally one of the strongest periods of the fiscal year, the Austrian luxury fashion house was able to grow its earnings even more swiftly than sales. Thus, in the second quarter alone, EBITDA jumped 53.9 percent to

EUR 9.8 million (Q2 2006/07: EUR 6.4 million) and operating profit (EBIT) expanded even more powerfully, by 71.0 percent to EUR 8.2 million (Q2 2006/07: EUR 4.8 million). For the EBITDA margin this translated to an increase of almost 5 percentage points to 21.4 percent; at 17.8 percent the EBIT margin as well was considerably higher than one year earlier (Q2 2006/07: 12.4 percent).

The compelling second quarter made itself felt in earnings figures for the first half of the fiscal year. In total over the first six months of the fiscal year, Wolford's EBITDA climbed 25.5 percent from EUR 6.7 million to EUR 8.4 million and EBIT rose by 43.1 percent to EUR 5.1 million (H1 2006/07: EUR 3.6 million). There was also a marked improvement in pre-tax profit from continuing operations, which measured EUR 4.0 million, up 53.8 percent from twelve months earlier (H1 2006/07: EUR 2.6 million). Profit from continuing operations before taxes plus depreciation, amortization and impairment was boosted by EUR 1.6 million to EUR 7.3 million.

At the reporting date of October 31, 2007, shareholders' equity was EUR 76.2 million, or 14.8 percent higher than the year-earlier level of EUR 66.4 million.

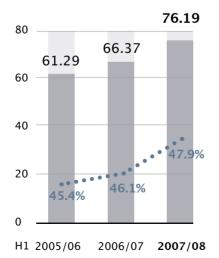
Earnings per share rose by 37.8 percent from EUR 0.54 to EUR 0.74.

On July 24, 2007 the Wolford stock price reached its high for the period at EUR 39.74. The share price generally moved in step with the performance of the ATX Prime index. Wolford's stock price marked its low of EUR 30.50 for the period on October 11, 2007 as well as on October 30, 2007 and closed the first half of the fiscal year at EUR 30.70.

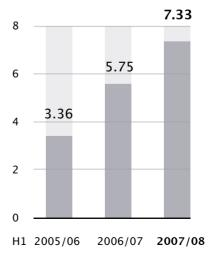
Shareholders' equity

(in EUR million)

•••• Equity ratio as a percentage of total assets



Profit from continuing operations before taxes, plus depreciation, amortization and impairment (in EUR million)



New look

Worldwide rollout of new store concept continued apace Growth remained especially good in those Wolford boutiques and department store shop-in-shops which already feature the new store design's bright and modern look that befits Wolford's positioning in the luxury segment of the market. From the launch of the new concept's rollout in August 2005 to the October 31, 2007 reporting date, the concept has already been put in place at 121 locations (47 Wolford-owned

and 74 partner-operated ones), including 20 stores in the second quarter of this fiscal year alone. The new and distinctive Wolford premium look thus now also graces stores such as the Wolford boutique in New York's trendy Soho area, Wolford's shop-in-shop at London's luxury department store, Harrods, and the Wolford boutiques in Oslo and on Rue St. Honoré in Paris.

Growth in all major product groups

In the first six months of the fiscal year, Wolford recorded significant growth in brand sales across all important product groups. Particularly Legwear and Ready-to-Wear showed compelling increases of, respectively, 16 and 19 percent. Brand sales in the Lingerie and Accessories product groups likewise grew at double-digit rates.

Outlook

Sales expected to rise to about EUR 155 million In the second half of the year Wolford will continue to focus on the twin strategic goals of systematic brand development and the permanent positioning as a luxury fashion brand. Alongside the ongoing optimization of the product portfolio in the areas of women's outer garments (Ready-to-Wear) and Lingerie, Wolford will continue to emphasize the

steady expansion of controlled distribution, primarily in the form of monobrand stores.

For the current 2007/08 fiscal year as a whole, the Executive Board expects the good business performance to continue, with an increase in sales to about EUR 155 million and earnings that grow more rapidly than sales.

Financial calendar

Tuesday	March 18, 2008	Sales/earnings for third quarter of 2007/08
Friday	July 25, 2008	Press conference on results
		for 2007/08 fiscal year, 9:30 a.m., Vienna
Tuesday	September 16, 2008	Annual shareholder meeting, 2:00 p.m., Bregenz
Friday	September 19, 2008	Sales/earnings for first quarter of 2008/09
Thursday	September 25, 2008	Ex-dividend date
Thursday	October 2, 2008	Dividend payment date
Friday	December 19, 2008	Press conference on results for first half
		of 2008/09 fiscal year, 9.30 a.m., Vienna

Current updates are available on the Wolford website at www.wolford.com under Business World/Investor Relations

Consolidated balance sheet at October 31, 2007 (IFRS)

	Six mon	Fiscal year ended	
In thousands of EUR	Oct. 31, 2007	Oct. 31, 2006	Apr. 30, 2007
ASSETS Non-current assets			
Property, plant and equipment	60,934	61,525	61,898
Goodwill	683	681	646
Intangible assets excluding goodwill	6,497	5,146	4,659
Non-current available-for-sale financial assets	8,680	8,873	8,685
Non-current receivables and other assets	1,167	967	1,151
	77,961	77,192	77,039
Deferred tax assets	5,890	4,910	5,782
Current assets			
Inventories	41,276	31,090	34,338
Current receivables and other assets	26,381	22,859	18,576
Prepaid expenses	3,178	2,597	1,346
Current available-for-sale financial assets	36	0	36
Cash and cash equivalents	4,250	5,337	3,434
	75,121	61,883	57,730
Total Assets	158,972	143,985	140,551
SHAREHOLDERS' EQUITY AND LIABILITIES Shareholders' Equity			
Share capital and capital reserves	38,168	38,168	38,167
Other reserves	24,051	24,500	24,871
Retained earnings	18,632	13,447	16,067
Treasury stock	(4,664)	(9,749)	(4,663)
	76,187	66,366	74,442
Deferred tax liabilities	438	152	152
Non-current liabilities			
Long-term debt	8,140	8,497	10,922
Provisions for employee benefits	14,762	13,734	14,488
Other non-current liabilities	110	174	166
	23,012	22,405	25,576
Current liabilities			
Bank loans and overdraft, and current portion of long-term debt_	32,817	31,481	15,226
Current provisions	6,201	5,372	5,507
Trade payables	5,686	5,809	5,901
Advance payments received	841	759	893
Other current liabilities	13,790	11,641	12,854
	59,335	55,062	40,381
Total shareholders' equity and liabilities	158,972	143,985	140,551

Consolidated income statement (IFRS)

	Second quarter ended		Six months ended		
In thousands of EUR	Oct. 31, 2007	Oct. 31, 2006	Oct. 31, 2007	Oct. 31, 2006	
Sales	45,990	38,626	76,507	64,737	
Other operating income	1,265	1,103	1,994	2,300	
Change in inventories of finished goods and work-in-pro	cess (800)	(1,965)	5,179	2,564	
Own work capitalized	16	3	57	23	
Operating output	46,471	37,767	83,737	69,624	
Cost of materials and purchased services	(9,581)	(5,938)	(20,930)	(14,379)	
Staff costs	(17,406)	(15,693)	(36,146)	(31,646)	
Depreciation, amortization and impairment losses on property, plant and equipment and intangible					
assets excluding goodwill	(1,680)	(1,623)	(3,319)	(3,141)	
Goodwill impairment	0	0	0	0	
Other operating expenses	(9,642)	(9,740)	(18,246)	(16,896)	
Operating profit (EBIT)	8,162	4,773	5,096	3,562	
Net interest cost	(447)	(356)	(749)	(633)	
Net investment securities income	37	22	62	46	
Interest cost of employee benefit liabilities	(201)	(185)	(402)	(370)	
Profit from continuing operations before taxes	7,551	4,254	4,007	2,605	
Income taxes	(938)	(406)	(393)	(62)	
Net profit for the period	6,613	3,848	3,614	2,543	
Stock data			Oct. 31, 2007	Oct. 31, 2006	
Earnings per share in EUR* Weighted average number of shares outstanding in '000			0.74 4,900	0.54 4,750	

^{*}Earnings per share for the prior-year period represent basic earnings per share, as there was no dilution effect

Condensed consolidated cash flow statement (IFRS)

Six months ended

In thousands of EUR	Oct. 31, 2007	Oct. 31, 2006
Net cash used in operating activities Net cash used in investing activities	(8,064) (4,404)	(3,490) (4,355)
Net cash from financing activities	13,334	10,858
Net increase in cash and cash equivalents	866	3,012
Cash and cash equivalents at beginning of period Effect of exchange rate fluctuations on cash and	3,434	2,321
cash equivalents at beginning of period	(50)	4
Cash and cash equivalents at end of period	4,250	5,337


Consolidated statement of changes in equity (IFRS)

Six months ended

In thousands of EUR	Oct. 31, 2007	Oct. 31, 2006
Shareholders' equity at beginning of period	74,442	63,972
Net profit for the period Dividends Increase in share capital Sale of treasury stock Currency translation Other changes	3,614 (1,470) 0 0 (858) 459	2,543 0 0 0 0 76 (225)
Shareholders' equity at end of period	76,187	66,366

Condensed primary segment information (by region; IFRS)

In thousands of EUR Oct. 31, 2006	Austria	Other European countries	North America	Asia	Consolidation	Group
Sales	52,136	46,712	11,602	532	(34,475)	76,507
Profit from continuing						
operations before taxes	482	2,802	1,715	115	(1,107)	4,007



WOLFORD AKTIENGESELLSCHAFT

Wolfordstraße 1 6901 Bregenz on Lake Constance, Austria

For further information: WOLFORD AKTIENGESELLSCHAFT

Katrin Flatz

Tel.: (+43 5574) 690 1268
Fax: (+43 5574) 690 1219
E-mail: investor@wolford.com
Website: www.wolford.com

The report on the first half of 2007/08 in German or English can be ordered by calling (+43 5574) 690 1268. It is also available on the Internet at www.wolford.com.

Consulting: Pleon Publico

Public Relations & Lobbying

Layout: www.gruenberg4.at

Photography: Wolford Aktiengesellschaft

Translation: Martin Focken Translating & Editing

Printing: Buchdruckerei Lustenau

Millennium Park 10

Paper: Hello Silk

We have prepared this English translation of the German report on the first half of 2007/08 with great care, but cannot rule out the possibility of discrepancies between them. The English translation is provided solely for readers' convenience and is non-binding. Only the German report is definitive.

© WOLFORD AKTIENGESELLSCHAFT