













# TABLE OF CONTENTS

KTM INDUSTRIES GROUP AT A GLANCE	5
Key figures	5
Group structure	
Foreword of the Executive Board	
Bodies of the Company	
Group companies	
SHARE & CORPORATE GOVERNANCE	24
Share & Investor Relations	24
Corporate Governance Report	
Report by the Supervisory Board	
' , ' ,	
CONSOLIDATED MANAGEMENT REPORT.	67
1. Significant events in the 2016 financial year	68
2. Economic environment	
3. Business development of the segments	
4. Financial performance indicators	
5. Non-Financial Performance Indicators	
6. Risk report	
7. Disclosures pursuant to section 243a (para. 1)	
of the Austrian Commercial Code (UGB)	77
	78

CONSOLIDATED FINANCIAL STATEMENTS	81
Consolidated income statement	82
Consolidated statement of comprehensive income	83
Consolidated balance sheet	84
Consolidated statement of cash flows	86
Consolidated statement of changes in equity	88
Notes to the consolidated financial statements	90
Schedule of equity holdings	158
Segment reporting	
Auditor's report	
Statement of all legal representatives	169
SERVICE	170
Financial calendar	
Imprint	170

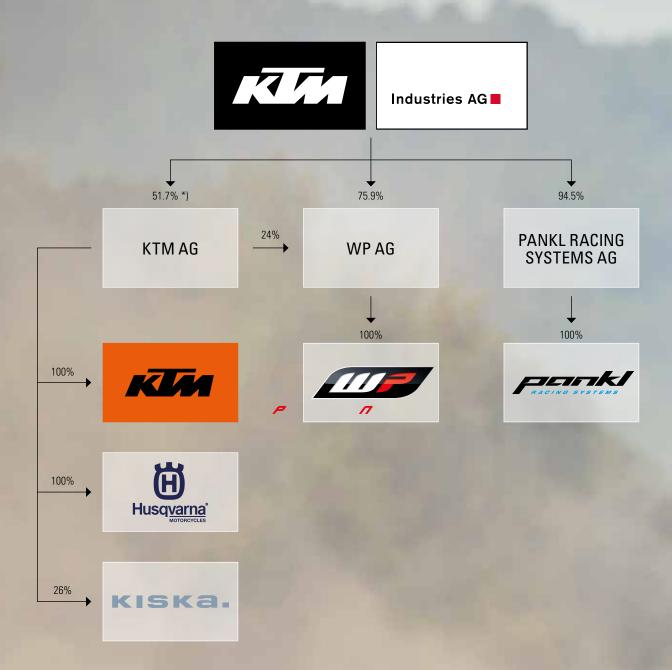


Pol Espargaro \_ Bradley Smith KTM RC16 2017 KTM Media Library Sebas Romero





Earnings ratios		2015	2016	Change in %
Revenue	in € million	1,223.6	1,343.0	10
EBITDA	in € million	178.4	198.4	11
EBIT	in € million	112.9	122.3	8
Result of the financial year	in € million	65.0	89.0	37
EBITDA margin	in %	14.6%	14.8%	-
EBIT margin	in %	9.2%	9.1%	-
Balance sheet ratios		12/31/2015	12/31/2016	Change in %
Balance sheet total	in € million	1,175.9	1,391.8	18
Equity	in € million	386.6	454.9	18
Equity ratio	in %	32.9%	32.7%	-
Net debt	in € million	387.4	364.6	-6
Gearing	in %	100.2%	80.1%	-
Employees		12/31/2015	12/31/2016	Change in %
Number of employees as of balance sheet date (incl. temporary workers and externals)		4,553	5,069	11



### Other shareholdings:

100% K KraftFahrZeug Holding GmbH (formerly: CROSS KraftFahrZeug Holding GmbH)

100% PF Beteiligungsverwaltungs GmbH

24% AGM Durmont Austria GmbH (formerly: Durmont Teppichbodenfabrik GmbH)

18% Wethje Carbon Composites GmbH

12.3% ACstyria Autocluster GmbH

\*) indirectly through K KraftFahrZeug Holding GmbH





FOREWORD

OF THE EXECUTIVE BOARD

The KTM Industries Group is a leading European vehicle group with a strategic focus on the global racing motorcycle segment and on high-tech automotive components. Its globally recognized brands KTM, Husqvarna Motorcycles, WP and Pankl make it a technology and market leader in its respective segments. As in prior years, the main focus was the Company's strategic further growth in the 2016 financial year.

The prior financial year was also characterized by further acquisitions of shares in Pankl Racing Systems AG, which strengthen its strategic positioning within the KTM Industries Group over the long term. KTM Industries AG thus increased its equity holding in Pankl Racing Systems AG from previously 55.9% to 94.5%. Furthermore, as of the reporting date December 31, 2016, KTM Industries AG held 51.7% in KTM AG and (indirectly and directly) 88.3% in WP AG.

### Successful Debut on the SIX Swiss Exchange in Zurich

Its first-time listing on the SIX Swiss Exchange in November 2016 made KTM Industries AG the second Austrian company on the Zurich stock exchange. The SIX Swiss Exchange is therefore a principal stock exchange for KTM Industries shares, which however can also still be traded on the Vienna Stock Exchange.

### KTM Industries AG achieved Sixth Consecutive Results Record

In the 2016 financial year the KTM Industries Group generated record revenue of €1,343.0 million (+10%) after €1,223.6 million in the prior year. EBIT increased to €122.3 million (+8%) after €112.9 million in the prior year. The net result after tax increased from €65.0 million to €89.0 million (+37%). The balance sheet total increased from €1,175.9 million to €1,391.8 million; the equity ratio is 32.7%.

As part of the Group's growth, an additional 516 employees were hired in the 2016 financial year, of which 428 were in Austria. In 2016 the KTM Industries Group employed more than 5,000 people, more than 75% of which were in Austria. After streamlining the Group structure, restructuring and after changing the name of CROSS Industries AG to KTM Industries AG in the prior financial year, the Company is continuing to focus intensively on the automotive niche areas.

### **Record Investments at the Austrian facilities**

€144 million was invested in model development, plants and infrastructure in the prior year for the further growth course. Of particular note are the exhaust production and the Motor Sport Center in Munderfing, the expansion of production capacities in the KTM main facility in Mattighofen and the new high-performance drivetrain plant at Pankl in Kapfenberg.

### **Positive Development in all Operating Areas**

All operating areas significantly increased both revenue and profit in the prior financial year:

### KTM AG

Having sold 203,423 motorcycles, KTM AG is again – in terms of volume – number one in Europe ahead of BMW and Triumph with its brands KTM and Husqvarna, and is the fastest growing motorcycle manufacturer in the world. The strong export ratio stands at over 95%, while over 50% of its products are sold outside Europe.

In the prior financial year KTM AG generated revenue of €1,141.8 million (+11.7%), selling 167,550 vehicles, which corresponds to an increase of 10%. A total of 203,423 vehicles of the KTM and Husqvarna brands have been sold worldwide, including the DUKE 200, DUKE 390, RC 200 and RC 390 sold by Indian KTM partner Bajaj. In addition to KTM's continuing growth, this pleasing development is also mainly due to the successful product development of the Husqvarna models that was received extremely positively on the market.

### WP AG

WP AG, a technology leader in the Power Sports segment, also considerably increased its revenues in the 2016 financial year to €166.1 million (+14.9%) and its EBIT to €12.1 million (prior year: €9.7 million), generating new record values. WP AG established a newly constructed modern exhaust production in 2016 at the Munderfing site, thus concluding its long-term modernization project. The close links to KTM AG realized in 2016 will secure the further growth of the vehicle group.

The products of the WP Group are associated with very high levels of performance; customers therefore have expectations of consistent further development.

### **Pankl Racing Systems AG**

Pankl Racing Systems AG also again surpassed its prior records in revenues in the 2016 financial year. Pankl achieved a revenue increase of 7% to €186.0 million. Primarily due to a very strong fourth quarter, Pankl Racing Systems AG closed the 2016 financial year with record results, while the new Formula One regulations were in particular responsible for a significant boost. The tangible productivity improvements in many areas, which in combination with the increased demand led to disproportional profit improvements, were particularly pleasing.

### Outlook

The KTM Industries Group will continue to focus on organic growth in its core areas in the 2017 financial year, through further expansion of its market shares and global growth, while concentrating more intensively on the emerging markets in addition to introducing new models. Within the group divisions the focus is still on the mutual utilization of synergy potentials and on further development of cooperative projects. The investment volume will continue to rise in the 2017 financial year, while the focus will be on new vehicle models and infrastructure and expansion investments in development.

Wels, March 2017

Stetan Pierer
Chief Executive Officer

# **BODIES OF THE COMPANY**

# EXECUTIVE BOARD

**Stefan Pierer** 

Share & Corporate Governance

CEO

Appointed until February 29, 2020

### **Friedrich Roithner**

CFC

Appointed until February 29, 2020







**Alfred Hörtenhuber** Appointed until January 31, 2018



Wolfgang Plasser Appointed until May 31, 2022

# SUPERVISORY BOARD

### **Josef Blazicek**

Supervisory Board Chairman

Elected until the end of the Annual General Meeting deciding on the ratification of the 2020 financial year

### **Ernst Chalupsky**

Deputy Chairman of the Supervisory Board

Elected until the end of the Annual General Meeting deciding on the ratification of the 2020 financial year

### **Gerald Kiska**

Member

Elected until the end of the Annual General Meeting deciding on the ratification of the 2019 financial year

### Klaus Rinnerberger

Member

Elected until the end of the Annual General Meeting deciding on the ratification of the 2019 financial year

Share & Corporate Governance









Start of cooperation with Bajaj group

Husqvarna Motorcycles

Introduction of Motorcycle Stability Control developed with Bosch Dakar victory





## KTM AG (51.7%)

### **Business Development**

The financial year 2016 will go down as another record year in KTM's history. Group revenue of €1,141.8 million (+11.7% on the prior year) was reached; around 95% of the revenues were generated outside of Austria. Taking into account the KTM DUKE 200, KTM DUKE 390, KTM RC 200 and KTM RC 390 sold in India by our partner Bajaj, sales were increased in the 2016 financial year to 203,423 vehicles (+11.1% on the prior year) globally. KTM therefore generated EBITDA in the prior financial year of €160.0 million (+13.1% on the prior year) and EBIT of €102.8 million (+8.1% on the prior year).

In June 2016, a  $\[ \in \]$ 120 million bonded loan issue was successfully placed, with maturities of between five and ten years.

As of December 31, 2016 the number of employees stood at 2,931.

KTM Share ■ 48% Bajaj Auto
International Holdings B.V. ■ 0.3% Free-float

In April 2016, KTM AG's principal shareholder made a public takeover bid for all free-floating shares in KTM AG to accompany the withdrawal of KTM AG shares from the Third Market (MTF) of the Vienna Stock Exchange. At the end of June 24, 2016, the shares were withdrawn from the Third Market of the Vienna Stock Exchange and converted from bearer shares to registered shares in autumn 2016.

### **Outlook**

For 2017 KTM expects to see slight growth in the global motorcycle market. With new products, consistent strategy implementation and by focusing on commercial business development to expand the quantity and quality of our sales partners, KTM expects to continue to gain market shares.

### **Key Figures**

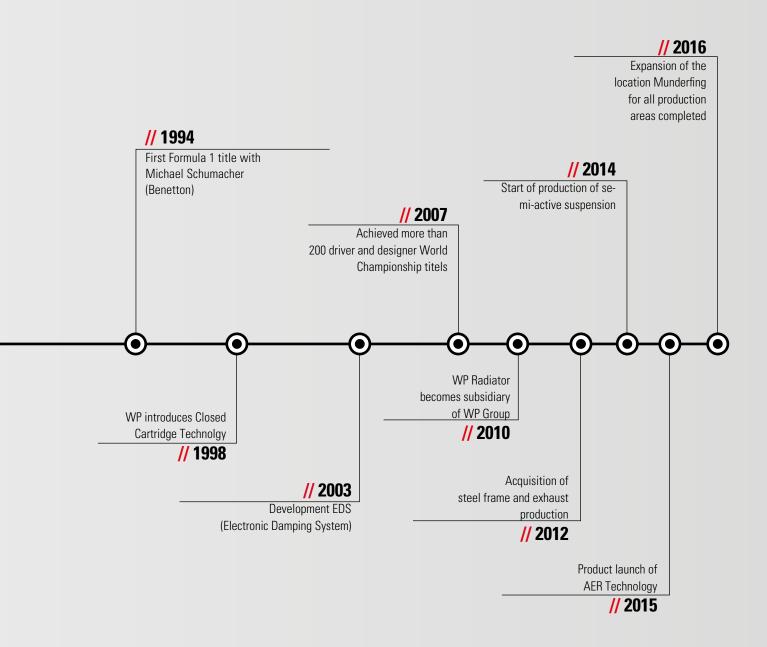
Earnings Ratios		2015	2016	Change in %
Revenue	in € million	1,022.5	1,141.8	12%
EBITDA	in € million	141.5	160.0	13%
EBIT	in € million	95.1	102.8	8%
Net result after tax	in € million	63.9	72.1	13%
Balance Sheet Ratios		12/31/2015	12/31/2016	Change in %
Balance sheet total	in € million	848.9	1,056.5	24%
Equity	in € million	379.8	428.0	13%
Equity ratio		44.7%	40.5%	-
Net debt	in € million	97.2	80.9	-17%
Gearing		25.6%	18.9%	-
Stock Exchange Indicators		2015	2016	Change in %
Number of shares	units	10,845,000	10,845,000	-
Market capitalization	in € million	1,323.1	*)	-
End-of-month share quotation	in €	122.0	*)	-

<sup>\*)</sup> last trading day of the KTM AG share on the Vienna Stock Exchange was 6/24/2016

# WP AG (88.3%)











### WP AG (88.3%)

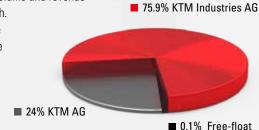
### **Business Development**

The WP Group's 2016 financial year was characterized by strong revenue growth and strategic reorientation. The group's revenue was increased to €166.1 million (prior year: €144.6 million). The rise in revenue could be seen in all product divisions and across a majority of customer segments. WP grew faster than the market due to KTM's strong growth. Earnings before taxes stood at €11.4 million, a significant increase on the prior year: €8.7 million).

Despite subdued growth across the market as a whole, WP showed very strong volume and revenue growth in the area of chassis components, which was due to KTM's strong growth.

Close collaboration with KTM is crucial for WP's further growth, which is why the R&D and Factory Racing divisions were for strategic reasons incorporated into the KTM Group in 2016.

As of December 31, 2016 the number of employees stood at 615.



### **WP Share**

In April 2016, WP AG's principal shareholder made a voluntary public takeover bid for all free-floating shares in WP AG to accompany the withdrawal of WP AG shares from the Second Regulated Market of the Vienna Stock Exchange. At the end of June 10, 2016, the shares were withdrawn from the Second Regulated Market of the Vienna Stock Exchange and converted from bearer shares into registered shares in autumn 2016.

### Outlook

The order level in all areas of business is above that of the prior year, and for this reason we expect at least the same level of revenue in 2017. The primary goal in this year is the consolidation of the concern at the now increased revenue level and an improvement in the operating earnings margin.

### **Key Figures**

Earnings Ratios		2015	2016	Change in %
Revenue	in € million	144.6	166.1	15%
EBITDA	in € million	13.6	16.6	23%
EBIT	in € million	9.7	12.1	25%
Net result after tax	in € million	7.1	14.2	100%
Balance Sheet Ratios		12/31/2015	12/31/2016	Change in %
Balance sheet total	in € million	99.6	106.5	7%
Equity	in € million	42.3	53.5	26%
Equity ratio		42.4%	50.2%	-
Net debt	in € million	20.0	24.9	24%
Gearing		47.3%	46.5%	-
Stock Exchange Indicators		2015	2016	Change in %
Number of shares	units	5,000,000	5,000,000	-
Market capitalization	in € million	70.5	*)	-
End-of-month share quotation	in €	14.10	*)	-

<sup>\*)</sup> last trading day of the WP AG share on the Vienna Stock Exchange was 6/10/2016

# PANKL RACING SYSTEMS AG (94.5%)







### 2010

Combination of the US companies CP and Carrillo

### 2012

Acquisition of 51% in Pankl APC Turbosystems GmbH (turbocharger – formerly APC Advanced Propulsion Concepts Mannheim GmbH)

### 2016

Groundbreaking of the High Performance drivetrain systems in Kapfenberg





## PANKL RACING SYSTEMS AG (94.5%)

### **Business Development**

In the 2016 financial year the Pankl Group's revenues were increased 7% on the prior year to a new record of €186.0 million (prior year: €173.6 million). The Pankl Group's operating result rose primarily due to the strong final quarter caused by improved Formula 1 business due to new regulations, reaching a new record level of €13.2 million (prior year: €10.2 million). The EBIT margin stands at 7.1% (prior year: 5.9%). Profit after taxes stood at €10.0 million following €7.9 million in the prior year.

In the racing business, the Pankl Group benefited, primarily in the fourth quarter of the 2016 financial year, from the changes to regulations in Formula 1 for the 2017 season. The high-performance business grew robustly over the prior year. The aviation business stabilized as far as was possible, but the 2016 financial year was also characterized by a difficult market environment for helicopters.

As of December 31, 2016 the number of employees stood at 1,514.

# ■ 5.5% Free-float ■ 94.5% KTM Industries A

### **Pankl Share**

Over the reporting period of twelve months, the highest closing price stands at €35.0 and the lowest at €26.5. The Pankl share closed at €34.0 on December 31, 2016.

With 3,150,000 shares admitted to trading, the market capitalization stood at €107.1 million as of December 31, 2016.

### Outlook

At the start of the 2017 financial year, the order levels of the Pankl subsidiaries are above that of the prior year. Above all, the start up of the new high performance drivetrain plant in Kapfenberg, the largest investment in the corporation's history by far, will be of outstanding significance in 2017.

### **Key Figures**

Entre Bar		0045	0040	01 : 0/
Earnings Ratios		2015	2016	Change in %
Revenue	in € million	173.6	186.0	7%
EBITDA	in € million	23.6	26.2	11%
EBIT	in € million	10.2	13.2	29%
Net result after tax	in € million	7.9	10.0	26%
Balance Sheet Ratios		12/31/2015	12/31/2016	Change in %
Balance sheet total	in € million	180,7	195.6	8%
Equity	in € million	82.9	80.2	-3%
Equity ratio		45.9%	41.0%	-
Net debt	in € million	69.1	73.4	6%
Gearing		83.4%	91.5%	-
Stock Exchange Indicators		2015	2016	Change in %
Number of shares	units	3,150,000	3,150,000	-
Market capitalization	in € million	86.6	107.1	24%
End-of-month share quotation	in €	27.5	34.0	24%

KTM Industries Group

## & INVESTOR RELATIONS

### Successful Debut on the SIX Swiss Exchange in Zurich

KTM Industries AG is the second Austrian concern to be listed on the SIX Swiss Exchange in Zurich, being listed since November 14, 2016. The Swiss Exchange therefore became a principal stock exchange for KTM Industries shares, which can also still be traded on the Vienna Stock Exchange.

KTM Industries AG is aiming for a broad concentration of trading in its shares on the SIX Swiss Exchange. The planned change from the "prime market" segment to the "standard market" segment on the Vienna Stock Exchange at the end of March 2017 should also create the conditions necessary for the shares to be accepted into the Swiss Performance Index (SPI). To increase the trading liquidity of the shares and to expand the shareholder group, the principal shareholder, Pierer Industrie AG, sold some of its equity holding (27,205,398 shares, equivalent to around 12.1% of the company's share capital) in the first quarter of 2017 to qualified investors and institutional investors as part of an offer without prospectus.

Bank Vontobel AG was commissioned by the execution of the first-time listing and the international private placement without prospectus sought.

### **Development of the KTM Industries Share**

The KTM Industries share was launched on November 14, 2016 on the SIX Swiss Exchange for the first time at a price of CHF 4.90 and closed at CHF 5.35 on the last day of trading (12/30/2016), which was equivalent to value growth of around 9.2% in those six weeks. The highest closing price on the SIX Swiss Exchange was CHF 5.79 and the lowest was CHF 5.14. The market capitalization stood at CHF 1,205.8 million as of 12/31/2016.

On the Vienna Stock Exchange, the share's closing price on the first trading day of the 2016 financial year was  $\[ \le \]$ 3.75, and  $\[ \le \]$ 5.10 on the last day of trading (12/30/2016). The highest closing price in the 2016 financial year was  $\[ \le \]$ 5.18 and the lowest was  $\[ \le \]$ 3.35. The market capitalization stood at  $\[ \le \]$ 1,149.2 million as of 12/31/2016.

### Development of the KTM Industries Share 01/01/2016 - 12/31/2016



### Shareholder Structure as of 12/31/2016

The share capital of €225,386,742 is divided into 225,386,742 no-par bearer shares with voting rights, where every ordinary share has an equal stake in the share capital.

74.89% Pierer Industrie AG

Following the successfully executed private placement on February 23, 2017 the free float increased from around 25.11% to 37.18%.

Pierer Industrie AG continues to hold an equity holding of around 62.82% of the company's share capital.

■ 25.11% Free-float



Dividend

On April 27, 2017 the Executive Board will propose to the Annual General Meeting the distribution of a dividend of €0.03 per share. Given earnings per share of €0.23 this means a distribution ratio of 13%. For 225,386,742 shares with dividend rights, an amount of around €6.76 million will therefore be distributed.

### **Investor Relations Activities**

The management of KTM Industries AG endeavors to practice a policy of transparent, swift and comprehensive information to and communication with capital market participants as well as the general public. At regular intervals information is therefore provided on the economic position as well as on the future development of the KTM Industries Group. To ensure transparency, service and currency, all financial reports, press releases, ad-hoc announcements, voting rights communications and corporate presentations will be published on the company's website www.ktm-industries.com thus making them available to all shareholders at the same time.

### More information on the KTM Industries Share

Investor Relations: Mag. Michaela Friepess
Telephone: +43 7242 69 402
Fax: +43 7242 69 402 109
E-mail: info@ktm-industries.com

ISIN: AT0000820659

Stock exchange code: KTMI
Reuters: KTMI:VI
Bloomberg: KTMI:AV

Stock category: No-par ordinary bearer shares

**CLOSING PRICE EURO** 

**5.10** 

CLOSING PRICE CHF

5.35 2.32



# **CORPORATE GOVERNANCE**

CURPURATE GOVERNANCE 2016 in accordance with the  Austrian Code of Corporate Governance (ÖCGK)	27
01 Adherence to the Austrian Code of Corporate Governance (ÖCC	SK) 28
02 Members of the corporate bodies and their remuneration	30
Working procedures of the Executive Board	30
Composition of the Executive Board	30
Working procedures of the Supervisory Board	32
Composition of the Supervisory Board	
Committees of the Supervisory Board and their members	34
Independence of the Supervisory Board	35
Remuneration Report	
04 Audits and external evaluation	
of the SIX SWISS EXCHANGE	
Group structure and shareholder base	
2. Capital structure	
Capital structure     Supervisory Board	44
Supervisory Board      Executive Board	44 48
Supervisory Board      Executive Board      Compensation, shareholdings and loans	44 48 53
Supervisory Board  4. Executive Board	44 48 53
Supervisory Board      Executive Board      Compensation, shareholdings and loans	44 48 53 59
3. Supervisory Board  4. Executive Board  5. Compensation, shareholdings and loans  6. Shareholders' participation rights	44 53 59 60

### 01 Adherence to the Austrian Code of Corporate Governance (ÖCGK)

The Austrian Code of Corporate Governance provides Austrian stock corporations with a framework for managing and monitoring their company. The Code aims to establish a system of management and control for companies and groups that is accountable and geared towards creating sustainable, long-term value. It is designed to provide a high degree of transparency for all stakeholders of a company.

The Code is based on the provisions of Austrian stock corporation, stock exchange, and capital market law, the EU recommendations regarding the responsibilities of members of Supervisory Boards and the compensation of company directors, as well as the OECD Principles of Corporate Governance. Since 2002, the Code has undergone a number of revisions. The present Corporate Governance Report is based on the most recent version of the Code, which was adopted in January 2015. The Code can be accessed by the public at www. corporate-governance.at.

KTM Industries AG is fully committed to the Austrian Code of Corporate Governance in its current version. This commitment by KTM Industries AG is voluntary and aims to boost shareholder confidence and to constantly optimize the high internal legal, behavioral and ethical standards of KTM Industries AG. The company is further obligated to fulfil the standards of the Code due to the listing of its shares in the Prime Market segment of the Vienna Stock Exchange.

The Corporate Governance Report for the 2016 financial year is publicly available on the homepage of the company (www.ktm-industries. com) in the section Investor Relations > Corporate Governance > Corporate Governance Report.

As a result of this commitment, KTM Industries AG has to comply with more than just the legal requirements ("L-Rules"). This voluntary self-imposed obligation means that it must explain non-compliance with the so-called C-Rules ("comply or explain") which go above and beyond the legal requirements. In accordance with this part of the Austrian Code of Corporate Governance, KTM Industries AG explains its non-compliance with C-Rules of the Code as follows:

"C-Rule 18": In light of the company's size, no separate internal audit department has been set up. However, the company has established an internal controlling and reporting system enabling the Executive Board to identify risks and quickly implement an appropriate response. The Supervisory Board, particularly the Audit Committee, is kept regularly informed about the internal control mechanisms and risk management in place across the group. Further information on risk management can be found in the notes to the consolidated financial statements as at December 31, 2016.

"C-Rule 21": The company and its main direct subsidiaries comply with the provisions of the Compliance Decree for Issuers (ECV). As a result of the large number of subsidiaries, the application of the decree cannot be extended to all subsidiaries; due to the size of the KTM Industries Group, this would result in unmanageable administrative expenses. Following extensive discussions and involvement of the subsidiaries, the Executive Board of the company has therefore decided to refrain from an application to all subsidiaries.

"C-Rules 27 and 30": The variable annual compensation components are unlimited in terms of their amount and are dependent on the performance indicators of companies of the KTM Industries Group. No details of the Executive Board remuneration, especially of the individual performance criteria of the variable compensation, will be published. In the company's opinion, the provision of this information in addition to the information provided in the Corporate Governance report, would not provide shareholders with any further relevant capital market information.

"C-Rule 36": The Supervisory Board strives to continually improve its organization, work procedures and efficiency. An explicit self-evaluation did not take place during the financial year under review.

"C-Rules 39, 41 and 43": As the Supervisory Board of KTM Industries consisted solely of four members during the 2016 financial year, a Remuneration and Nomination Committee, as well as a committee that is authorized to make decisions in urgent cases, has not been established, as it would not lead to an increase in the efficiency of the Supervisory Board's work. The tasks of the Remuneration and Nomination Committee are fulfilled by the entire Supervisory Board.

"C-Rule 49": The conclusion of contracts with members of the Supervisory Board, by means of which such members are committed to performing a service for the company outside of their activities on the Supervisory Board in return for remuneration not of minor value, shall legally require the consent of the Supervisory Board. However, these shall not be published by the company in view of the associated company and business secrets. In addition, the notes to the consolidated financial statements contain notes regarding "related party transactions", which detail the remuneration of Supervisory Board members outside of their activities on the Supervisory Board.

"C-Rule 83": This rule is not complied with, since the company-specific risk management is established at the level of the affiliated companies and therefore, risk management forms part of the investment management due to the holding function.

In addition, KTM Industries AG also endeavors to comply, without exception, not only with the minimum requirements, but also with all of the Code's R-Rules (Recommendations).

The company is committed to the principle of transparency and the goal of providing a true and fair view for the benefit of all shareholders. All relevant information is published in our annual report, quarterly reports, on the corporate website and within the context of our ongoing press relations work. Reports are prepared in accordance with the international financial reporting standards (IFRS). KTM Industries AG also informs its shareholders of all issues and developments of relevance to the company by means of ad-hoc announcements and press releases. We will include important dates on the financial calendar. All information is published on the website within the "Investor Relations" or "Newsroom" sections. It is therefore available to all shareholders at the same time.

The company has issued a total of 225,386,742 ordinary shares. There are no preferential shares or restrictions on these ordinary shares. Accordingly, the principle of "one share – one vote" fully applies. The Austrian Takeover Act ensures that every shareholder will receive the same price for the shares in the event of a takeover bid (public tender offer). The shareholder structure at KTM Industries AG is depicted in the "Share & Investor Relations" section of the annual report.

### **O2** Members of the corporate bodies and their remuneration:

The boards of KTM Industries AG consist of the Executive Board, the Supervisory Board and the Annual General Meeting. The Executive and Supervisory Board cooperate at regular intervals on the basis of open and transparent discussion.

Consolidated management report

### Working procedures of the Executive Board:

The Executive Board of KTM Industries AG or the individual Executive Board members, respectively, act on the basis of the laws, the Articles of Association and the Executive Board's rules of procedure, which have been laid down by the Supervisory Board and which govern the rules for cooperation between the Executive Board members as well as the allocation of the duties within the Executive Board.

Coordination within the Executive Board occurs during regular meetings, which are held approximately every two to four weeks, but also in the form of an informal exchange of information. Matters discussed at the Executive Board meetings include the current operations and the company strategy. Any current or outstanding management or leadership measures that are to be implemented by the Executive Board members responsible under the rules of procedure are also discussed.

The rules of procedure require the Executive Board or the individual Executive Board members to provide extensive information and reporting to the Supervisory Board and to define an extensive catalog of measures and legal transactions that require the approval of the Supervisory Board.

### **Composition of the Executive Board:**

The Executive Board of KTM Industries AG consists of four members (rule 16):

### DI Stefan Pierer (CEO), born 1956

- Initial appointment: June 02, 2015
- End of the current term of office: February 29, 2020
- Responsible for the strategic and operational management of the Group, as well as the strategic/operational management of KTM Group

After graduating from the Montan University in Leoben, Austria (Business and Energy Management), Stefan Pierer began his career as a sales assistant at HOVAL GmbH in Marchtrenk in 1982, where he continued as a sales manager and authorized signatory. In 1987, he founded the KTM Industries Group, where he acts as majority shareholder and member of the Executive Board. He has been shareholder and member of the Executive Board of the KTM Group since 1992. In 2011, he established Pierer Industrie AG, where he is sole shareholder and Chairman of the Executive Board.

Further main functions within the Group:

- Chairman of the Executive Board of KTM AG
- Chairman of the Executive Board of Pierer Industrie AG
- Chairman of the Supervisory Board of Pankl Racing Systems AG
- Deputy Chairman of the Supervisory Board of WP AG

Mandates on supervisory boards or comparable functions in other foreign and domestic companies, not included in the consolidated financial statements:

- Chairman of the Supervisory Board of Wirtschaftspark Wels Errichtungs- und Betriebs-Aktiengesellschaft
- Member of the Supervisory Board of ATHOS Immobilien Aktiengesellschaft (until March 9, 2017)

### Mag. Friedrich Roithner (CFO), born 1963

- Initial appointment: June 02, 2015
- End of the current term of office: February 29, 2020
- Responsible for finance/(Group) accounting/tax and legal affairs

After graduating from the Johannes Kepler University of Linz (Business Administration), Friedrich Roithner started his career at Ernst & Young GmbH. After three years, he switched to Austria Metall AG, where worked until 2006 (he became a member of the Executive Board in 2002). Since 2007, Friedrich Roithner has been part of the management team at the KTM Industries Group. From March 2008 until June 2010, Friedrich Roithner was a member of the Executive Board of Unternehmens Invest AG; since July 2010, he has been a member of the Executive Board of KTM Industries AG.

Further main functions within the Group:

- Member of the Executive Board of KTM AG (until July 21, 2016)
- Member of the Executive Board of Pierer Industrie AG
- Chairman of the Supervisory Board of KTM AG (since July 21, 2016)
- Member of the Supervisory Board of WP AG
- Member of the Supervisory Board of Pankl Racing Systems AG

Mandates on supervisory boards or comparable functions in other foreign and domestic companies, not included in the consolidated financial statements:

- Member of the Supervisory Board of Wirtschaftspark Wels Errichtungs- und Betriebs-Aktiengesellschaft
- Member of the Supervisory Board of All for One Steeb AG (D) (until August 11, 2016)

### Ing. Alfred Hörtenhuber, born 1955

- Initial appointment: June 02, 2015
- End of the current term of office: January 31, 2018
- Responsible for the strategic/operational management of the WP Group

After graduating from high school, Alfred Hörtenhuber began his professional career as a sales assistant at K. Rosenbauer KG in Leonding (Austria) in 1975, before becoming export manager for Western Europe. He completed his management training at the MZSG St. Gallen and the IMD Lausanne. In 1985, Alfred Hörtenhuber joined the Miba Group, where he started out as marketing manager. In 1990, he became a member of the Executive Board and was responsible for marketing, research and development at Miba Sintermetall AG. In 1998, he was appointed CEO of the Miba Friction Group and member of the Executive Board of Miba AG Holding. Since 2008, Alfred Hörtenhuber has been a member of the Executive Board of the KTM Industries Group and, since October 2010, has also been a member of the Executive Board of KTM Industries AG.

Further main functions within the Group:

- Member of the Executive Board of WP AG
- Member of the Supervisory Board of Pankl Racing Systems AG

Mandates on supervisory boards or comparable functions in other foreign and domestic companies, not included in the consolidated financial statements:

■ None

### Mag. Wolfgang Plasser, born 1962

- Initial appointment: June 02, 2015
- End of the current term of office: May 31, 2022
- Responsible for the strategic/operational management of the Pankl Group

**Share & Corporate Governance** 

Wolfgang Plasser was born in Upper Austria in 1962 and studied business sciences at the Vienna University of Economics and Business. Important positions during his professional career include his roles at KPMG, at the Investment Bank Austria and as CFO at Vossen AG, as well as at Ocean Consulting GmbH. Wolfgang Plasser joined the Executive Board of Pankl Racing Systems AG in 2004 and took on the role of CEO in 2006.

Further main functions within the Group:

■ Member of the Executive Board of Pankl Racing Systems AG

Mandates on supervisory boards or comparable functions in other foreign and domestic companies, not included in the consolidated financial statements:

■ None

### Working procedures of the Supervisory Board:

During the 2016 financial year, the Supervisory Board diligently performed the duties and tasks incumbent upon it under Austrian law, the Articles of Association, the Austrian Code of Corporate Governance (OCGK), and the Rules of Procedure. All members of the Supervisory Board and its committees are free and independent according to the terms of the Austrian Code of Corporate Governance. The Supervisory Board held a total of four meetings during the 2016 financial year, therefore at least one per quarter (C-Rule 36 of the ÖCGK). The meetings lasted approximately two and a half hours on average. In addition, two Audit Committee meetings were held; the meetings lasted approximately one hour on average.

In accordance with the Articles of Association, the Supervisory Board has elected a Chairman and a Deputy Chairman and has appointed an Audit Committee in order to comply with legal requirements.

The Supervisory Board meetings were conducted by the Chairman, or, in the event that he was unable to attend, by his representative.

Members of the Supervisory Board receive the agenda 14 days before each meeting, together with comprehensive information concerning each point included on the agenda. In urgent cases, the Chairman of the Supervisory Board is permitted to shorten that period, provided he can provide evidence that all Members of the Supervisory Board have been informed of this. In the event that the above-mentioned period is shortened, and if not all Members of the Supervisory Board are present or represented, only those points on the agenda that resulted in the notice period being shortened shall be addressed.

A quorum of the Supervisory Board shall be present when all Members of the Supervisory Board have been duly invited and at least half of the elected members, but no fewer than three members, including the Chairman or his Deputy, participate in the meeting in person.

Supervisory Board decisions shall be made on the basis of a simple majority of the votes cast; in the event that votes are tied, the Chairman of the Supervisory Board shall cast the deciding vote.

The Supervisory Board shall be entitled to request written reports from the Executive Board at any time with regard to company affairs and management issues. As a general rule, the Executive Board shall also participate in meetings of the Supervisory Board and the Audit Committee, unless the Chairman of the Supervisory Board states otherwise. Members of the Executive Board do not possess any voting rights.

During the Supervisory Board meeting, the Members of the Executive Board will provide a comprehensive explanation of the course of business and the personal and financial development of the Group. Lengthy discussions take place between the Executive Board and the members. Resolutions concerning investments, acquisitions and other requests made in accordance with the rules of procedure of the Executive Board represent an additional focus for each Supervisory Board meeting.

The committees formed by the Supervisory Board shall carry out their tasks on behalf of the Supervisory Board. Each committee must comprise at least 2 members. For each committee formed, the Supervisory Board shall appoint a chairman from among the members of that committee. The rules of procedure of the Supervisory Board shall apply with regard to the notice period, the meetings and resolutions of a committee.

The Supervisory Board shall also be entitled to task an individual member with the supervision and auditing of individual business transactions. That member of the Supervisory Board must report to the Supervisory Board with regard to its activities.

No contracts requiring approval by the Supervisory Board were concluded between the company and members of the Supervisory Board (C-Rule 49 of the ÖCGK).

Furthermore, the Audit Committee monitored the financial reporting processes (including the preparation of the consolidated financial statements) and the work of the auditor (including the audit of the consolidated financial statements) as well as the effectiveness of the system of internal control, the risk management system and the audit system. Finally, the independence of the auditor (group financial auditor) was reviewed and monitored, with regard in particular to the additional services provided to the audited company.

For further information regarding the Supervisory Board's work methods, please refer to the Supervisory Board report.

### **Composition of the Supervisory Board:**

The Supervisory Board of the company comprises four members and is composed as follows

### Josef Blazicek, born 1964

- Chairman of the Supervisory Board
- Initial appointment: 2008
- End of the current term of office: Annual General Meeting which decides on the financial year 2020

Further mandates on supervisory boards or similar functions in other foreign and domestic companies, listed on a stock exchange:

■ KTM AG (until July 21, 2016) (the KTM AG shares were delisted on June 24, 2016), Pankl Racing Systems AG, All for One Steeb AG (Germany)

### Dr. Ernst Chalupsky, born 1954

- Deputy chairman of the Supervisory Board
- Initial appointment: 2014
- End of the current term of office: Annual General Meeting which decides on the financial year 2020

Further mandates on supervisory boards or similar functions in other foreign and domestic companies, listed on a stock exchange:

■ KTM AG (the KTM AG shares were delisted on June 24, 2016)

### Mag. Gerald Kiska, born 1959

- Member of the Supervisory Board
- Initial appointment: 2014
- End of the current term of office: Annual General Meeting which decides on the financial year 2019

Further mandates on supervisory boards or similar functions in other foreign and domestic companies, listed on a stock exchange:

■ WP AG (until July 20, 2016) (the WP AG shares were delisted on June 10, 2016)

### Mag. Klaus Rinnerberger, born 1964

- Member of the Supervisory Board
- Initial appointment: 2015
- End of the current term of office: Annual General Meeting which decides on the financial year 2019

Further mandates on supervisory boards or similar functions in other foreign and domestic companies, listed on a stock exchange:

■ None

### **Committees of the Supervisory Board and their members:**

The Audit Committee of the company comprises three members and is composed as follows:

Mag. Klaus Rinnerberger	Josef Blazicek	Dr. Ernst Chalupsky
Chairman	Deputy Chairman	Member

In accordance with the Stock Corporation Act, the Supervisory Board of KTM Industries AG established an Audit Committee to perform its scheduled supervisory and control functions.

The Audit Committee is responsible for the auditing and preparation for the approval of the annual financial report, the proposed distribution of net income and the management report, as well as the auditing of the consolidated financial statements and the corporate governance report. The Audit Committee makes a proposal for the selection of the auditor and presents the proposal of the Supervisory Board to the Annual General Meeting for voting. In line with C-Rule 81a of the ÖCGK, the Audit Committee must establish a mutual line of communication with the financial auditor in a meeting.

The Audit Committee of KTM Industries AG held two meetings during the 2016 financial year, in which a representative of the certified public accountant also participated.

Since the Supervisory Board consists of no more than six members, the tasks of the Remuneration and Nomination committee are fulfilled by the entire Supervisory Board.

### **Independence of the Supervisory Board**

A member of the Supervisory Board shall be deemed to be independent if said member does not have any business or personal relations with the company or its Executive Board that constitute a material conflict of interests and are therefore capable of influencing the behavior of the member.

Dr Ernst Chalupsky is shareholder and managing director of Saxinger, Chalupsky & Partner Rechtsanwälte GmbH. The KTM Industries Group is advised by Saxinger, Chalupsky & Partner Rechtsanwälte GmbH concerning legal affairs. The consulting services used are based on standard terms and conditions

Consulting and other services offered by Kiska GmbH, the managing partner of which is the Supervisory Board member Gerald Kiska, are used in accordance with standard terms.

The independence of the Supervisory Board members is defined by the following guidelines:

- **Criterion 1:** The Supervisory Board member was not a member of the Executive Board or a top executive of KTM Industries AG or a subsidiary of the company during the previous five-year period.
- **Criterion 2:** The Supervisory Board member does not or did not maintain any business relationships with the company or a subsidiary of the company in the previous year of a scope which may be considered significant for the Supervisory Board member. This also applies to business relationships with companies in which the Supervisory Board member has a considerable economic interest, but not to performing roles on committees within the Group. Approval of individual transactions by the Supervisory Board pursuant to L-Rule 48 of the Austrian Code of Corporate Governance does not automatically disqualify the Supervisory Board member from being independent.
- Criterion 3: The Supervisory Board member was not an auditor of the company, a shareholder or employee of the auditing company during the previous three years.
- **Criterion 4:** The Supervisory Board member is not a member of the Executive Board of another company, in which a member of the Executive Board of KTM Industries AG serves on its Supervisory Board.
- **Criterion 5:** The Supervisory Board member has not been on the Supervisory Board of the company for more than 15 years. This does not apply to Supervisory Board members, who are shareholders with a direct investment in the company or who represent the interests of such a shareholder.
- Criterion 6: The Supervisory Board member is not a close family member (direct descendant, spouse, common law spouse, parent, uncle, aunt, sibling, niece or nephew) of a member of the Executive Board of the company or of people who fulfill one of the other criteria described above.

According to C-Rule 54 of the Austrian Code of Corporate Governance, the Supervisory Board of the company shall include at least one independent member delegated by the shareholders who is not a shareholder with a share of more than 10% or who represents such a shareholder's interests. This requirement of C-Rule 54 has been met, since no member of the Supervisory Board is a shareholder with a share of more than 10% or who represents such a shareholder's interests.

According to C-Rule 53, the Supervisory Board member Gerald Kiska is not independent from the company and the Executive Board. The other members of the Supervisory Board of KTM Industries AG admit to the criteria of independence according to C-Rule 53 and declare themselves independent.

### **Remuneration report:**

While establishing the total remuneration for members of the Executive Board, the Supervisory Board must ensure proportionality of the remuneration with the tasks assumed by, and performance delivered by, the individual member of the Executive Board, the situation of the company and the ordinary remuneration, and undertakes to take into account long-term incentives with regard to sustained corporate development.

Members of the Executive Board are remunerated in accordance with agreements under private law that have been concluded between the Member of the Executive Board and the company, represented by the Supervisory Board.

The remuneration of the members of the Executive Board of KTM Industries AG consists of both fixed and variable components. The variable components of the remuneration shall be established in advance in accordance with individual agreements and shall be linked to measurable, sustainable, long-term and multi-annual performance criteria and shall not encourage the taking of inappropriate risks. The variable components of the remuneration are unlimited in terms of their amount and, for the 2016 financial year, are based on the following performance indicators: EBIT, EBT, operative cash flow and free cash flow<sup>1)</sup> of the companies belonging to the KTM Industries Group. The variable components of the remuneration that have been established for each of the Members of the Executive Board by virtue of the individual agreements will each be based on different performance indicators (see table below on page 37). The weighting of the individual parameters for the variable components of the remuneration shall be discretionary and are to be established on a case-by-case basis by the company, the Supervisory Board and the Member of the Executive Board in question.

The remuneration policy is reviewed by the Supervisory Board each year. No external benchmarking takes place with regard to remuneration or the remuneration structure. The chairman of the Supervisory Board shall provide the Annual General Meeting with information concerning the principles of the remuneration system once per year.

The members of the Executive Board are eligible for a company car. Accident insurance provides insurance cover in the case of death or disability. Personal liability insurance covers the legal liability of the Executive Board members that results from personal injuries, material damage or financial losses suffered by third parties. Insurance cover exists for claims for damages due to financial losses suffered by third parties or the company as a result of breaches of duty committed by a member of executive bodies of the company. The company bears the cost of these insurance policies.

For group internal mandates and functions, no additional remuneration is granted.

In the case of premature termination without a compelling reason, the fixed salary shall be paid out for the contractual period.

The members of the Executive Board, except Stefan Pierer, render their services on the basis of employment contracts liable to income tax. The board activity of Stefan Pierer is regulated by a posting agreement with Pierer Konzerngesellschaft mbH. No further agreements with the Executive Board exist in respect of occupational retirement benefit plans. According to the contract, the Executive Board members are eligible for voluntary severance pay; however, as a general rule, they are submitted to the system of "Abfertigung Neu" (new severance pay).

No stock option plans or similar share-based remuneration systems exist. D&O insurance exists and it covers the Executive Board and Supervisory Board, as well as the management of the group companies.

The total remuneration paid to Executive Board Members, including the performance-related components, amounted to €4.24 million during the 2016 financial year (previous year: €4.52 million). The most important calculation parameter for the variable remuneration is — alongside the individually agreed performance-related target achievement — the development of individual performance indicators of the Group. During the 2016 financial year, no loans or advance payments were granted to Members of the Executive Board. As of balance sheet date December 31, 2016, no loans or advance payments to current or previous Executive Board members exist. During the 2016 financial year, no non-standard remuneration was paid to persons related to Members of the Executive Board and no loans were granted to such persons.

<sup>1</sup> The free cash flow value is calculated on the basis of the total Group cash flow from operating activities minus Group cash flow from investment activities.

Executive Board remuneration for the 2016 financial year (group level):

	Fixed (in EUR)	Fixed in %	Variable (in EUR)	Variable in %	Total
Stefan Pierer	375,519	20	1,480,100(1)	80	1,855,619
Friedrich Roithner	199,102	26	573,447 <sup>(2)</sup>	74	772,549
Alfred Hörtenhuber *)	290,070	53	258,144 <sup>(3)</sup>	47	548,214
Wolfgang Plasser *)	393,684	59	270,250 <sup>(4)</sup>	41	663,934
Total	1,258,375	33	2,581,941	67	3,840,316

- (1) The variable component of the remuneration is based on the EBT value and the free cash flow of the KTM Group.
- (2) The variable component of the remuneration is based on the EBIT value of the KTM Industries Group.
- (3) The variable component of the remuneration is based on the EBT value and the operative cash flow of the WP Group.
- (4) The variable component of the remuneration is based on the EBIT value of the Pankl Group.

In addition, the Members of the Executive Board received income from previous periods amounting to EUR 403k.

\*) Alfred Hörtenhuber concluded an employee/Executive Board contract with KTM Industries AG; since October 1, 2015, he has been charged to WP AG pursuant to a posting agreement.

Wolfgang Plasser was appointed to the Executive Board of KTM Industries upon registration of the merger on June 2, 2015. As a result of his membership of the Executive Board of Pankl Racing Systems AG, his full annual salary has been quoted for easy comparison. Since October 1, 2015, Wolfgang Plasser has been charged to KTM Industries AG pursuant to a posting agreement. Furthermore, he has been posted to Pankl Racing Systems AG pursuant to a posting agreement.

The amount of the total remuneration of the Supervisory Board members is resolved within the framework of the Annual General Meeting for the respective preceding financial year of the Annual General Meeting. The proposed resolution is to be submitted by the Executive Board. As a general rule, discretion is to be applied when drawing up the proposed resolution and while passing the resolution at the Annual General Meeting; account is to be taken of responsibilities and the scope of activity, together with the economic position of the company. If members of the Supervisory Board are also shareholders of the company, they are not subject to a voting prohibition in the Annual General Meeting, regarding the voting on the remuneration of the members of the Supervisory Board.

As part of the 19th Annual General Meeting held on April 27, 2016, the total remuneration for the 2015 financial year for the Supervisory Board was resolved to be EUR 53,000. The total remuneration paid to the Supervisory Board during the 2015 financial year actually amounted to €46,000. In his capacity as a member of the Executive Board of Pierer Industrie AG, Klaus Rinnerberger has committed to acting as a member of the Supervisory Boards of companies belonging to the Group and he shall not be entitled to receive any separate remuneration for roles of this nature. For the 2016 financial year, the total remuneration of the Supervisory Board was recognized in the income statement in the amount of EUR 28,000. Members of the Supervisory Board that are elected to the Supervisory Board or leave during a financial year receive the remuneration commensurate with the duration of their actual affiliation with the Supervisory Board pro rata temporis.

The Executive Board will propose total remuneration of this amount to the 20th Annual General Meeting for the 2016 financial year, which is scheduled to take place on April 27, 2017. The individual distribution should be divided as follows, subject to the approval of the Annual General Meeting:

Supervisory Board member	Remuneration
Josef Blazicek	
■ Chairman of the Supervisory Board	EUR 16,000
<ul> <li>Deputy chairman of the Audit Committee</li> </ul>	
Dr. Ernst Chalupsky	EUR 8.000
<ul> <li>Deputy chairman of the Supervisory Board</li> </ul>	EUN 0,000
Member of the Audit Committee	
Mag. Gerald Kiska	EUR 4.000
■ Member of the Supervisory Board	EUN 4,000
Mag. Klaus Rinnerberger	FUD 0
<ul><li>Member of the Supervisory Board</li></ul>	EUR 0
■ Chairman of the Audit Committee	
Total	EUR 28,000

In addition to the annual expenses allowance, the Supervisory Board members receive compensation for their cash expenses for the expenses that they actually incur. The Supervisory Board members are furthermore covered by the company's manager liability insurance up to a certain upper limit, which covers the personal liability of the Supervisory Board members in case of a negligent breach of duties in exercising their activity as a board of the company. During the 2016 financial year, no loans or advance payments were granted to members of the Supervisory Board. As of balance sheet date December 31, 2016, no loans or advance payments to current or previous Supervisory Board members exist. During the 2016 financial year, no non-standard remuneration was paid to persons related to members of the Supervisory Board and no loans were granted to such persons. In addition, in 2016 no (other) remuneration has been paid to members of the Supervisory Board. Other business relationships with Supervisory Board members did not exist.

#### 03 Measures to promote women

We do not expect a woman to be appointed to the Executive Board for the time being, as there are no plans to expand the Executive Board and existing contracts are not due to expire for some time. Equal treatment of female and male employees and equal career opportunities are a matter of course for KTM Industries AG. A specific program to promote the career advancement of women has not been set up.

#### 04 Audits and external evaluation

KPMG Austria GmbH Wirtschaftsprüfungs- und Steuerberatungsgesellschaft, Linz, was appointed by the 19th Annual General Meeting to serve as the auditors of the consolidated financial statements and annual financial statements of the company for the financial year from January 1, 2016 until December 31, 2016. In addition to this function, KPMG and partner offices around the world also sporadically provide tax and financial consulting services on behalf of the Group. The auditor's expenses are made up as follows: Audit of the consolidated financial statements (not including subgroups) EUR 120,000 (previous year: EUR 115,000), and audit of the annual financial statements EUR 28,800 (previous year: EUR 28,000). Other consultancy services carried out in connection with audit-related services amount to EUR 186,580.

In accordance with C-Rule 62 of the Austrian Code of Corporate Governance, the company commissions an external evaluation of compliance with the C and R-Rules of the Code regularly, every three years. KTM Industries AG has commissioned Oberhammer Rechtsanwälte GmbH to evaluate the previous year. The complete report, including the results of the evaluation for the 2015 financial year, is available at www.ktm-industries.com.

The next external evaluation will be conducted in 2019 for the 2018 financial year.

٠

# Report pursuant to the Directive on Corporate Governance (DCG) of the SIX SWISS EXCHANGE

As an Austrian company listed in Switzerland, KTM Industries AG is subject to the rules of the Directive on Information relating to Corporate Governance of the SIX Swiss Exchange (the "Swiss Directive on Corporate Governance"). The Swiss Directive on Corporate Governance is available at https://www.six-exchange-regulation.com/dam/downloads/regulation/admission-manual/directives /06\_16-DCG\_en.pdf.

KTM Industries AG draws your attention to the fact that the company has been established under Austrian law and that the names, responsibilities and duties of organs of the company may therefore diverge from the rules applicable in Switzerland. In consequence, only Austrian legal terminology will be used in what follows. Companies that are not constituted in accordance with the Swiss Code of Obligations are required to fulfill the stipulations of the Swiss Directive on Corporate Governance, which are formulated with close reference to the Code of Obligations, in a manner analogous to Swiss companies. A short description of Austrian organizational structure therefore follows:

- **Executive Board:** The Executive Board is responsible for the general management and representation of the company; it is the sole organ of general management and representation. The Executive Board is not bound by any instructions from the shareholders or the Supervisory Board; rather, it acts under its own responsibility and without being under orders. Only when undertaking certain extraordinary transactions is the Executive Board required to obtain the consent of the Supervisory Board. Where the Swiss Directive on Corporate Governance requires details of the "management", details regarding the Executive Board will be provided accordingly. However, the function of the Executive Board does not precisely match that of the "management" in a Swiss company.
- **Supervisory Board:** DThe Supervisory Board appoints, dismisses and oversees the Executive Board. Its consent is also required for certain legal transactions. Where the Swiss Directive on Corporate Governance requires details of the "board of directors", details regarding the Supervisory Board will be provided accordingly. However, the function of the Supervisory Board does not precisely match that of the board of directors of a Swiss company.
- **General Meeting:** The General Meeting, as the highest board of the company, appoints and dismisses the members of the Supervisory Board and appoints the auditor. Where the Swiss Directive on Corporate Governance requires details of the "general meeting of shareholders", details regarding the General Meeting will be provided accordingly. Differences exist between Austrian and Swiss law with respect to general meetings.

# 1. Group structure and shareholder base

#### 1.1. Group structure

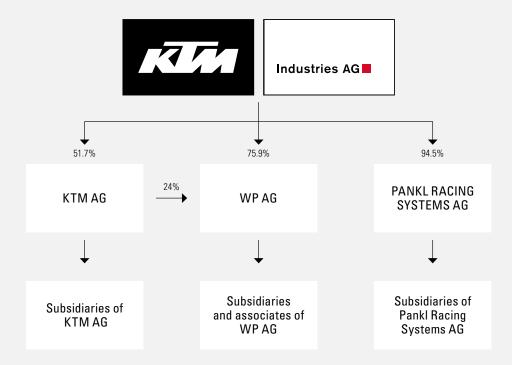
KTM Industries AG, with registered office in 4600 Wels, Edisonstraße 1, Austria, has had its primary listing on the SIX Swiss Exchange since November 14, 2016 (ISIN: AT0000820659, Security Number: 504.289). KTM Industries AG has share capital of EUR 225,386,742, divided into 225,386,742 voting bearer shares of no par value. Every share has an equal stake in the share capital.

The object of KTM Industries AG is in particular to act as a holding company, with a particular focus on the acquisition and administration of industrial companies and holdings in such companies, the management of companies and holdings forming part of the KTM Industries Group and the performance of services for these companies (group services), as well as corporate advisory services in general. This corporate object is laid down in § 2 of the articles of association, which can be found on the KTM Industries AG website (http://www.ktm-industries.at/index.php/corporate-governance/satzung-der-gesellschaft).

Management of the KTM Industries Group is carried out by a management team that includes divisional managers who are responsible for managing a particular product group within the framework of the strategy set by the Executive Board. Divisional managers report directly to the Executive Board of KTM Industries AG.

KTM Industries AG is the parent company of the KTM Industries Group. The KTM Industries Group is a leading European vehicle group with a strategic focus on the global racing motorcycle segment and on high-tech automotive components. The KTM Industries Group consists of core divisions, namely (i) vehicle manufacturing, through its holdings in the KTM Group and (ii) high performance, through its holdings in the Pankl Group and WP Group.

The structure of the KTM Industries Group is shown in simplified form in the chart below:



The KTM Industries Group comprises the following core areas:

#### **KTM Group**

K KraftFahrZeug Holding GmbH, the registered office of which is in Wels, Austria, is the parent company of KTM AG and thus of the KTM Group.

The share capital of K KraftFahrZeug Holding GmbH is EUR 35,000. KTM Industries AG owns 100% of K KraftFahrZeug Holding GmbH.

KTM AG has its registered office in Mattighofen, Austria. The share capital of KTM AG is EUR 10,845,000. KTM Industries AG holds approximately 51.7% of KTM AG. This interest is held via K KraftFahrZeug Holding GmbH.

KTM AG owns KTM Sportmotorcycle GmbH, KTM-Racing AG, KTM Immobilien GmbH, KTM Sportcar GmbH and Husqvarna Motorcycles GmbH as well as holdings in KTM Technologies GmbH, Kiska GmbH and the sales subsidiaries of the KTM Group and Husqvarna Group.

The KTM Group is a global manufacturer of Offroad and Street vehicles. Its products are sold under the "KTM-Group" and "Husqvarna" brands. The KTM Group develops, manufactures and sells high-performance and competition-ready vehicles for the Offroad and Street segments. As well as Offroad and Street motorcycles, the product range includes mini-motorcycles, the KTM X-BOW and brand accessories (spare parts, technical accessories and clothing).

The Group's products are sold worldwide via 28 sales subsidiaries and two joint ventures (in Dubai and New Zealand) to over 2,000 independent dealers and importers.

#### **WP Group**

WP AG has its registered office in Munderfing, Austria and is the holding company for the WP Group. It has no operating activities other than the acquisition and retention of equity holdings. The core business of the company is the acquisition and administration of industrial companies and holdings in such companies, the management of companies belonging to the WP Group, the provision of services for those companies, and the provision of corporate advisory services. The company's long-term profits derive from the main investee companies.

The share capital of WP AG is EUR 5,000,000. KTM Industries holds a direct interest of approximately 75.9% in WP AG and a further interest of approximately 24% via KTM AG.

The parent company of the WP Group for operational purposes is WP Performance Systems GmbH, which has its registered office in Munderfing, Austria. WP AG is the sole shareholder in WP Performance Systems GmbH. The share capital of WP Performance Systems GmbH is EUR 100,000.

The object of the WP Group is the development, production and sale of the following chassis components for motorcycles and vehicles: (i) suspension components, (ii) frame construction and related welded-steel components, (iii) exhaust systems and (iv) cooling systems.

WP Group is a comprehensive systems provider to the international motorcycle and power sports industry. The Group offers a wide range of products and can develop, test and produce the entire chassis of a motorcycle.

WP Group products are sold under the "WP Suspension", "WP" and "WP Performance Systems" brands.

#### **Pankl Group**

Pankl Racing Systems AG, the registered office of which is in Bruck an der Mur, Austria, is the parent company of the Pankl Group, which comprises 15 companies in total. It is primarily a holding company.

The share capital of Pankl Racing Systems AG is EUR 3,150,000. The company's shares are listed on the Official Market of the Vienna Stock Exchange (ISIN AT0000800800). KTM Industries AG has a direct holding of approximately 94.5% in Pankl Racing Systems AG. As at December 31, 2016, Pankl Racing Systems AG had a market capitalization of approximately EUR 107.1 million.

In Austria, Pankl Racing Systems AG holds Pankl Aerospace Systems Europe GmbH, Pankl Beteiligungs GmbH, Pankl Schmiedetechnik GmbH & Co KG, Pankl Drivetrain Systems GmbH & Co KG, Pankl Engine Systems GmbH & Co KG, Capital Technology Beteiligungs GmbH and the holding in Pankl APC Turbosystems GmbH. Outside Austria, the Pankl Group has 100% interests in Pankl Racing Systems UK Ltd., Pankl Holdings, Inc. and their subsidiaries.

The Pankl Group develops, produces, services and sells high-tech engine and drivetrain systems for global racing, luxury car and aerospace brands, especially helicopter and aircraft engine manufacturers. Pankl products are made from high-grade innovate materials designed to withstand extreme mechanical stress.

For more information on the divisions of KTM Industries AG, see pages 12-23 of the Annual Report.

A detailed list of the active non-listed subsidiaries of KTM Industries AG can be found in the schedule of equity holdings (pages 158-162)

#### 1.2. Significant shareholders

The shareholder structure of KTM Industries AG as at December 31, 2016 was as follows:

Pierer Group:

■ Pierer Industrie AG 74.89%
■ Pierer Konzerngesellschaft mbH 1.14%
Free float 23.97%

As at December 31, 2016, the Pierer Group thus held approximately 76.03% of the share capital and voting rights of KTM Industries AG.

KTM Industries AG is not aware of any other shareholders holding over 3 percent of the company's voting rights, whether directly or indirectly.

Between the listing of KTM Industries AG on the SIX Swiss Exchange on 11/14/2016 and the report-ing date of 12/31/2016, no transactions were carried out that were notifiable pursuant to articles 120 et segg. of the Financial Markets Infrastructure Act (FMIA).

For the sake of completeness, it is noted that on February 23, 2017 (i.e. after the reporting date), Pierer Industrie AG, which is controlled by Stefan Pierer, a member of the Executive Board of KTM Industries AG, sold 27,205,398 shares in KTM Industries AG to institutional investors at a price of CHF 4.90 by way of an international private placement carried out without the issue of a prospectus. These shares represent a holding of approximately 12.07% in KTM Industries AG. Also on February 23, 2017, Pierer Konzerngesellschaft mbH bought 304,878 shares (about 0.14%) at a price of EUR 4.42 and sold 139,428 shares (about 0.06%) at a price of EUR 4.59. On February 23, 2017, the holding of the Pierer Group in KTM Industries AG thus fell below the threshold of 66  $^2$ / $_3$ % and is now approximately 64.04%.

Notifications of significant shareholders and shareholder groups made to KTM Industries AG and the Disclosure Office of SIX Swiss Exchange AG pursuant to Art.120 et segq. of the Financial Markets Infrastructure Act (FMIA) can be viewed on the publications platform of the Disclosure Office at https://www.six-exchange-regulation.com/de/home/publications/significant-shareholders.html.

#### 1.3 Cross-shareholdings

There are no cross-shareholdings.

## 2. Capital structure

#### 2.1 Capital

As at the reporting date, the share capital of KTM Industries AG was EUR 225.386.742 and was fully paid-up. The share capital of KTM Industries AG is divided into 225,386,742 bearer shares of no par value, each of which represents an equal interest in the share capital.

The shares grant the rights that are due to stockholders under the Austrian Stock Corporation Act. These include in particular the right to payout of the dividend resolved upon at the General Meeting as well as the right to vote at General Meetings.

#### 2.2 Authorized and conditional capital in particular

#### **Authorized capital:**

As at the reporting date, KTM Industries AG had no unissued authorized capital<sup>1</sup>.

1) Source: Articles of association of KTM Industries AG, which is available on the website: http://www.ktm-industries.com/index.php/en/corporate-governance/articles-association

#### **Conditional capital:**

As at the reporting date, KTM Industries AG had no conditional capital <sup>2</sup>.

2) Source: Articles of association of KTM Industries AG, which is available on the website: http://www.ktm-industries.com/index.php/en/corporate-governance/articles-association

#### 2.3 Changes in capital in the last three reporting periods

The merger of CROSS Industries AG into BF HOLDING AG (now KTM Industries AG) was entered in the Register of Companies on June 2, 2015. In the course of the merger, the share capital BF HOLDING AG was increased by EUR 210,000,000 (from EUR 15,386,742 to EUR 225,386,742) through the issue of 210,000,000 new shares. These new shares were allocated to Pierer Industrie AG as sole shareholder of the transferring company. No further changes to the share capital have occurred in the last three reporting periods.

In consequence of the merger, BF HOLDING AG was renamed CROSS Industries AG. The company's name was changed to "KTM Industries AG" at the Extraordinary General Meeting of July 21, 2016. The corresponding amendment to the articles of association3 was entered in the Register of Companies on July 29, 2016.

The consolidated equity of KTM Industries AG was EUR 370.9 million at December 31, 2014, EUR 386.6 million at December 31, 2015 and EUR 454.9 million at December 31, 2016. Information on changes in equity is set out in the consolidated statement of changes in equity in the Annual Report (pages 88-89).

3) The articles of association are available on the website of KTM Industries AG: http://www.ktm-industries.com/index.php/en/corporate-qovernance/articles-association

#### 2.4/2.5 Shares and participation certificates/dividend-right certificates

As at the reporting date, the share capital of KTM Industries AG was EUR 225.386.742 and was fully paid-up. The share capital of KTM Industries AG is divided into 225,386,742 bearer shares of no par value, each of which represents an equal interest in the share capital.

KTM Industries AG has issued no participation certificates or dividend-right certificates.

The following rights attach to shares in KTM Industries AG:

#### **Rights over assets:**

#### Right to dividends / Right to participate in profit

Every shareholder has the right to the distribution of a dividend from the net profit disclosed in the annual financial statements. Under the company's articles of association<sup>4</sup>, the General Meeting of KTM Industries AG is entitled to exclude all or part of the profit or retained earnings from distribution. Should the General Meeting thus resolve to exclude the profit from distribution, the shareholder shall have no claim to it, even if the company has achieved a profit during the past financial year and disclosed it on its statement of financial position.

Each shareholder's share in the profit of the company is determined in proportion to his share of the share capital. There are no restrictions in this regard affecting non-local investors. Dividends that are not claimed within 30 years of the date of entitlement shall expire and shall be assigned to the company's unrestricted reserves. Resolutions concerning the distribution of dividends on the company's shares for any financial year shall be made at the Annual General Meeting for the following year, which shall rule on a proposal submitted by the Executive Board and Supervisory Board. Dividends may only be paid from retained earnings as disclosed in the (separate) annual financial statements of the company, as prepared in accordance with the Austrian Companies Code. The amount available for distribution shall be the profit for the year, plus or minus retained earnings/losses brought forward from the previous year, plus or minus transfers to/from reserves. By law, certain reserves must be formed which must be deducted from the retained earnings available for distribution.

Dividends passed by the General Meeting shall be paid out in accordance with the rules of the relevant clearing system, as the shares entitled to dividends are held in a clearing system.

4) The articles of association are available on the website of KTM Industries AG: http://www.ktm-industries.com/index.php/en/corporate-governance/articles-association

#### Pre-emption rights regarding subscription offers for shares of the same category

In the event of a capital increase, every shareholder may request to be allotted a number of shares in proportion to his current holding. This pre-emption right serves firstly to allow the shareholder to maintain his current interest (antidilution) and secondly to preserve the value of his current interest (asset protection). Pre-emption rights may be overridden by a resolution adopted at the General Meeting, subject to a qualified majority of three quarters of the share capital represented. A valid reason for overriding the pre-emption right must exist.

#### Right to a share of the balance in the event of liquidation

In the event of a winding-up (liquidation), every shareholder has a claim to the assets remaining after all debts have been settled (liquidation proceeds). The shareholder will thus become a creditor of the company, with a claim that may be enforced in court. Liquidation proceeds are to be distributed among the shareholders in proportion to their shareholdings. They need not be in cash; they may also be distributed in the form of other assets.

Consolidated management report

Dissolution of the company shall be in accordance with the Austrian Stock Corporation Act.

#### **Rights in relation to General Meetings:**

#### Right to attend

Every shareholder has the right to attend the General Meetings, as shareholders exercise their rights at General Meetings. Shareholders are entitled to attend General Meetings insofar as they hold shares on the evidence date, that is, at the end of the tenth day before the day of the General Meeting in question. A securities account confirmation as per § 10a of the Austrian Stock Corporation Act suffices as evidence of a shareholding; this must be supplied to the company no later than the third working day before the General Meeting. Shareholders do not need to attend the General Meeting in person; they may also appoint a proxy to represent them or issue a voting instruction.

#### **Right of petition**

Pursuant to § 109 of the Austrian Stock Corporation Act, shareholders whose cumulative holdings reach 5% of the share capital may demand in writing that certain points be placed on the agenda of the General Meeting and announced. Each agenda point thus moved must include a proposal for a resolution and provide grounds. The petitioning shareholders must have held the shares for at least three months before the petition is submitted. The shareholders' demand must reach the company no later than the 21st day before an Annual General Meeting, or no later than the 19th day before any other General Meeting (§ 109(2) Austrian Stock Corporation Act).

Pursuant to § 110 of the Austrian Stock Corporation Act, shareholders whose cumulative holdings reach 1% of the share capital may submit proposed resolutions on each point of the agenda to the company in text form and demand that said proposals be made available on the company's website together with the names of the shareholders concerned, the grounds for the proposal and the opinion, if any, of the Executive or Supervisory Board. The demand shall be valid if it reaches the company no later than on the seventh working day before the General Meeting. Where the proposal is for the election of a member of the Supervisory Board, the declaration of the nominee as per § 87(2) of the Austrian Stock Corporation Act shall be submitted in place of the grounds for the proposal.

Pursuant to § 119 of the Austrian Stock Corporation Act, every shareholder has the right to propose a motion on any point on the agenda at a General Meeting. Where a motion is proposed at the General Meeting itself, there is no requirement to provide grounds.

## Right to information / Right of inquiry

Pursuant to § 118 of the Austrian Stock Corporation Act, information on matters concerning the company is to be given to every shareholder on demand at the General Meeting, insofar as such information is necessary for the factual assessment of a point on the agenda. The right to information allows information to be obtained on the company's position and serves as a basis for the company's decision-making.

In principle, the obligation to provide information is incumbent on the Executive Board only, not on the Supervisory Board, except as regards matters that concern the Supervisory Board alone.

Information need not be provided if, according to reasonable commercial judgment, it is of a nature that may cause substantial harm to the company or a related company, or if providing it would be a criminal offense. Further, information need not be provided where it has been constantly available in question-and-answer form on the company's website for at least seven days before the start of the General Meeting.

#### Right to speak

Every shareholder has the right to express his opinion at the General Meeting. The General Meeting is the shareholders' forum for information and discussion. The chairman of the Meeting may restrict the right to speak from the start of the meeting or as required. The right to speak as such may not be set aside entirely.

#### **Voting rights**

Every shareholder has a right to vote at the General Meeting in proportion to his shareholding. The articles of association<sup>5</sup> cannot generally grant a shareholder more votes than he has shares; however, it is permissible to restrict voting rights for holdings exceeding a certain size. Shareholders may exercise their voting right in three ways: they may vote for a motion, vote against the motion, or abstain. Voting rights in respect of specific resolutions are suspended in certain cases of a shareholder's conflict of interest.

Where the law does not prescribe a different majority, the General Meeting shall pass resolutions by simple majority of the votes cast and, in those cases where a majority of the capital is required, by simple majority of the share capital represented.

5) The articles of association are available on the website of KTM Industries AG: http://www.ktm-industries.com/index.php/en/corporate-governance/articles-association

#### **Right of objection**

At various points, the Austrian Stock Corporation Act lays down the option or duty of a shareholder to raise objections in order to safeguard or exercise his rights (e.g. objection to the issue of dividend warrants, objection to the minutes of the General Meeting, objection to a resolution to convert the company to another legal form).

#### Right of avoidance

Every shareholder has the right to have resolutions adopted at the General Meeting declared void, whereby avoidance shall entail the rescission of a validly passed resolution. All resolutions may be contested that contravene the law or the articles of association but are not void ab initio. Shareholders must have their objections minuted in order to have a right to avoidance.

6) The articles of association are available on the website of KTM Industries AG: http://www.ktm-industries.com/index.php/en/corporate-governance/articles-

# 2.6 Limitations on transferability and nominee registrations

KTM Industries AG has only bearer shares in issue. There are no limitations on transferability or company rules on nominee registrations.

#### 2.7 Convertible bonds and options

KTM Industries AG has issued no convertible bonds or options.

# 3. Supervisory Board

# 3.1 / 3.2 / 3.3 / 3.4 Members of the Supervisory Board, other activities, vested interests, cross-interests, election and term of office

The Supervisory Board is made up of at least three members who are separately elected by the General Meeting, plus as many employee representatives as are required pursuant to § 110(1) of the Austrian Labor Relations Act. The members of the Supervisory Board are elected by the General Meeting, for a term that shall not go beyond the end of the General Meeting resolving on the discharge of the Executive Board for the fourth financial year following the election; in determining what constitutes the fourth financial year, the financial year in which the member is elected is excluded.

Members of the Supervisory Board of an Austrian Aktiengesellschaft are non-executive directors in Swiss legal terminology.

As at the reporting date, the Supervisory Board of KTM Industries AG consisted of four members, as below:

Name	Position
Josef Blazicek	Chairman of the Supervisory Board
Dr. Ernst Chalupsky	Deputy Chairman of the Supervisory Board
Gerald Kiska	Member of the Supervisory Board
Klaus Rinnerberger	Member of the Supervisory Board

**Josef Blazicek** (b. 1964), Austrian citizen, has been active in business since completing high school. He began his career in the International Sales division of GIRO Credit Bank der Österreichischen Sparkassen AG. From 1989, he was head of the trading department at ERSTE BANK AG, before taking up the same position at INVESTMENTBANK AUSTRIA AG in 1991, where he was inter alia a director of Bank Austria Securities Ltd. in New York. From 2000 to 2003, he was Head of Syndications at ICE Securities Ltd. in London. Subsequently, until 2006, he was managing shareholder at OCEAN Equities Ltd. Until 2005, he was also a partner in the QINO Group in Switzerland, where he was involved in the management of subsidiaries in Switzerland. Mr. Blazicek has been a shareholder in the Vienna-based management consultancy OCEAN Consulting GmbH since 2004.

Josef Blazicek has been a member of the Supervisory Board since 2008. He currently serves as Chairman of the Supervisory Board of KTM Industries AG. His term of office will expire at the end of the General Meeting ruling upon the financial year 2020.

Josef Blazicek holds the following positions that are significant to KTM Industries AG:

- Deputy Chairman of the Supervisory Board of Pierer Industrie AG, 4600 Wels
- Deputy Chairman of the Supervisory Board of Pankl Racing Systems AG, 8605 Kapfenberg

**Dr. Ernst Chalupsky, M.B.L.-HSG** (b. 1954), Austrian citizen, is an attorney and partner in the international law firm of SCWP Schindhelm. Dr. Chalupsky studied at the Johannes Kepler Universität, Linz and trained as an attorney at a highly reputed partnership in Upper Austria. He has been a practicing attorney in Wels since 1982. He was a partner in the firm of Chalupsky & Gumpoldsberger, which merged in 2000 with Saxinger & Baumann to form SCWP. Dr. Chalupsky completed a master's degree in European and International Commercial Law at the Universität St. Gallen in 1996-97.

Dr. Ernst Chalupsky has been a member of the Supervisory Board since 2014. He currently serves as Deputy Chairman of the Supervisory Board of KTM Industries AG. His term of office will expire at the end of the General Meeting ruling upon the financial year 2020.

Dr. Ernst Chalupsky holds the following positions that are significant to KTM Industries AG:

- Chairman of the Supervisory Board of Pierer Industrie AG, 4600 Wels
- Member of the Supervisory Board of KTM AG, 5230 Mattighofen

Dr. Ernst Chalupsky is partner and general manager of Saxinger, Chalupsky & Partner Rechtsanwälte GmbH. The KTM Industries Group is advised by Saxinger, Chalupsky & Partner Rechtsanwälte GmbH on legal affairs. The advisory services are provided in accordance with standard market terms and conditions.

**Gerald Kiska** (b. 1959), Austrian citizen, studied at the Linz School of Design and subsequently worked at various design bureaus and agencies in Austria and abroad, including Interform Design in Wolfsburg, Form Orange in Götzis, Agentur Idea in Stuttgart and Porsche Design in Zell am See. He established his own design business in Anif, Salzburg, in 1990. From 1994 to 1995, Mr. Kiska taught as a guest professor at the Offenbach am Main School of Design. From 1995 to 2002 he acted as founder and lecturer at the School of Industrial Design in Graz. He also held a guest professorship at the Linz University of Design until 2003.

Gerald Kiska has been a member of the Supervisory Board since 2014. His term of office will expire at the end of the General Meeting ruling upon the financial year 2019.

Gerald Kiska holds the following positions that are significant to KTM Industries AG:

- General Manager, Kiska GmbH, 5081 Anif
- Member of the Supervisory Board of Pierer Industrie AG, 4600 Wels.

Consulting and other services are provided by Kiska GmbH, of which the managing shareholder is the Supervisory Board member Gerald Kiska, in accordance with standard market terms and conditions.

**Klaus Rinnerberger** (b. 1964), Austrian citizen, studied law in Vienna and began his career in 1987 as an auditor and consultant at Arthur Andersen & Co. He subsequently performed a variety of management roles in the automotive industry, including serving on the Executive Boards of Magna Automobiltechnik AG and Magna Steyr AG. In 2009, he joined the Executive Board of Polytec Holding AG, serving as CEO of the Peguform Group after its separation from Polytec until 2011.

Klaus Rinneberger has been a member of the Supervisory Board since 2015. His term of office will expire at the end of the General Meeting ruling upon the financial year 2019.

Klaus Rinneberger holds the following positions that are significant to KTM Industries AG:

Member of the Executive Board of Pierer Industrie AG, 4600 Wels.

The table below shows the names of businesses and companies - insofar as known to the Company - in which the current members of the Supervisory Board of KTM Industries AG have been partners or members of a management, executive or supervisory board during the last three reporting periods. The column headed "Still serving" indicates whether the partnership or membership of a management, executive or supervisory board is still current.

Supervisory Board	Company	Position	Still serving
Josef Blazicek			
	KTM Industries AG	Chairman of Supervisory Board	Yes
	KTM AG	Chairman of Supervisory Board	No
	All for One Steeb AG	Chairman of Supervisory Board	Yes
	BEKO Holding AG	Chairman of Supervisory Board	No
	Pierer Industrie AG	Member/deputy chairman of Supervisory Board	Yes
	Pankl Racing Systems AG	Member/deputy chairman of Supervisory Board	Yes
	QCP Swiss AG	Member of Board of Directors	Yes
	Update software AG	Member of Supervisory Board	No
	Triplan AG	Member of Supervisory Board	No
	Semper Constantia Privatbank AG	Member of Supervisory Board	No
	BF HOLDING AG	Member of Supervisory Board	No
	KTM Motorrad AG	Member of Supervisory Board	No
	KTM-Sportmotorcycle AG	Member/deputy chairman of Supervisory Board	No
	PS GmbH (company dissolved)	General Manager	No
	WP Immobilien GmbH (formerly CROSS Immobilien AG)	Member of Supervisory Board	No
	CROSS Motorsport Systems AG (now WP AG)	Member of Supervisory Board	No
	OCEAN Advisory GmbH	General Manager	No
	OCEAN Consulting GmbH	Shareholder	Yes
Dr. Ernst Chalupsky	Qino Management & Advisory Ltd.	Non-executive Directore	Yes
Dir Ernot Onurupoky	KTM Industries AG	Member/deputy chairman of Supervisory Board	Yes
	Pierer Industrie AG	Chairman of Supervisory Board	Yes
	KTM AG	Member of Supervisory Board	Yes
	Wirtschaftspark Wels Errichtungs- und Betriebsaktiengesellschaft	Member of Supervisory Board	Yes
	TGW Logistics Group GmbH	Member of Supervisory Board	Yes
	MCGA Beteiligungs- und verwaltungs-GmbH	Shareholder/General Manager	Yes
	Saxinger, Chalupsky & Partner Rechtsanwälte GmbH	Partner/General Manager	Yes
	KTM Motorrad AG	Member of Supervisory Board	No
	***************************************		

Supervisory Board	Company	Position	Still serving
	WP Immobilien GmbH	Member of Supervisory Board	No
	(formerly CROSS Immobilien AG)		
	CROSS Motorsport Systems AG	Member of Supervisory Board	No
	(now WP AG)		
	Beteiligungsverwaltungsgesellschaft mbH	Shareholder	No
	PBS Holding AG	Member of Supervisory Board	No
	Zielpunkt GmbH	Member of Supervisory Board	No
	BOW Beteiligungs GmbH	General Manager	No
	ZIP Warenhandel AG	Member/deputy chairman of Supervisory Board	No
	Unternehmens Invest Aktiengesellschaft	Chairman of Supervisory Board	No
Gerald Kiska	Aktiengesenstriatt		
deidiu Kiska	KTM Industries AG	Member of Supervisory Board	Yes
	Kiska GmbH	Shareholder/General Manager	No/Yes
	Kiska Beteiligungs GmbH	Shareholder/General Manager	Yes
	Kiska Holding GmbH	Shareholder/General Manager	Yes
	Österreichische DESIGN Privatstiftung	Member of Executive Board	Yes
	KTM Technologies GmbH	General Manager	Yes
	Pierer Industrie AG	·····	
		Member of Supervisory Board	Yes
	WP AG	Member of Supervisory Board	No
	WP Immobilien GmbH (formerly CROSS Immobilien AG)	Member of Supervisory Board	No
Klaus Rinnerberger			
	KTM Industries AG	Member of Supervisory Board	Yes
	KTM Industries AG	Member of Executive Board	No
	Pierer Industrie AG	Member of Executive Board	Yes
	Schachinger Logistik Holding GmbH	Member of Advisory Board	Yes
	Industrieholding GmbH	Member of Advisory Board	Yes
	Industrieholding GmbH	Chairman of Advisory Board	No

The members of the Supervisory Board have no other material activities, vested interests or cross-interests.

#### 3.5 Internal organizational structure

#### 3.5.1 Allocation of tasks within the Supervisory Board

Please refer to the Report under the Austrian Corporate Governance Code (Composition of the Supervisory Board, Pages 33-34)

#### 3.5.2 Members list, tasks and area of responsibility for each committee of the Supervisory Board

The Supervisory Board has established an Audit Committee from among its members. For reasons of efficiency, since the Supervisory Board of KTM Industries AG is made up of no more than 6 members, the tasks of a compensation committee and appointments committee are fulfilled by the full Supervisory Board.

Please refer to the Report under the Austrian Corporate Governance Code (Committees of the Supervisory Board, Page 34).

#### 3.5.3 Working methods of the Supervisory Board and its committees

Please refer to the Report under the Austrian Corporate Governance Code (Working Methods of the Supervisory Board, Pages 32-33).

#### 3.6 Definition of areas of responsibility

Responsibility for the management of an Austrian Aktiengesellschaft lies with the Executive Board. Neither the Supervisory Board nor the General Meeting has a right to issue instructions to the Executive Board. However, under the Austrian Stock Corporation Act, the Executive Board is required to obtain the consent of the Supervisory Board before entering into certain extraordinary transactions. The Executive Board consults with the Supervisory Board on the strategic direction of the company and discusses the implementation status of the strategy with the Supervisory Board at regular intervals.

The duty of the Supervisory Board is to appoint and dismiss the Executive Board and in particular to review the ongoing activities of the Executive Board. To this end, the Executive Board informs the Supervisory Board of its activities on a regular basis.

In total, the Supervisory Board met on four occasions during 2016, thus at least once per quarter. The meetings lasted approximately two and a half hours on average. Two meetings of the Audit Committee also took place; these meetings lasted approximately one hour on average (see also the Report under the Austrian Corporate Governance Code, Working methods of the Supervisory Board, pages 32-33).

#### 3.7 Information and control instruments vis-à-vis the Executive Board

KTM Industries AG does not have its own risk management system. In light of the company's size, no separate internal audit department has been set up. However, the company has established an internal control and reporting system which enables the Executive Board to identify risks and quickly implement an appropriate response. The Supervisory Board, particularly the Audit Committee, is kept regularly informed about the internal control mechanisms and risk management in place across the group.

Under the internal control and reporting system, identifiable risks in numerous areas of the business are captured and evaluated on an ongoing basis; material results are assessed by the Executive Board and brought to the attention of the Supervisory Board. Further information on risk management can be found in the notes to the consolidated financial statements as at December 31, 2016.

The company's management information system collates a large number of performance indicators from various areas of the KTM Industries Group, as well as comprehensive financial information. The system makes this data available electronically to the company's management in a predesigned format. The Supervisory Board receives monthly and quarterly reports based on information in the management information system.

#### 4. Executive Board

#### 4.1 / 4.2 Members of the Executive Board, other activities and vested interests

Unless otherwise stated below, the members of the Executive Board have no further disclosable activities or vested interests.

The Executive Board of KTM Industries AG currently consists of four members:

Name	Position
Stefan Pierer	Chairman of the Executive Board, CEO
Friedrich Roithner	Deputy Chairman of the Executive Board, CFO
Alfred Hörtenhuber	Member of the Executive Board
Wolfgang Plasser	Member of the Executive Board

**Stefan Pierer** (b. 1956), Austrian citizen, began his career in 1982 at HOVAL GmbH, Marchtrenk, after graduating in business and energy economics from the Montanuniversität Leoben. Initially a sales assistant, he rose to become Head of Sales for Upper Austria and an authorized signatory of the company. He founded what is now the KTM Industries Group in 1987. The KTM Industries Group is an Austrian industrial holdings group with a strategic and operational focus on the motorcycle and motor vehicle sector. Stefan Pierer is Chairman of the Executive Board of KTM Industries AG.

#### Responsibility:

Overall strategic and operational management, strategic and operational management of the KTM Group

# Further main functions within the Group:

- Chairman of the Executive Board of KTM AG
- Chairman of the Executive Board of Pierer Industrie AG
- Chairman of the Supervisory Board of Pankl Racing Systems AG
- Deputy Chairman of the Supervisory Board of WP AG

Membership of supervisory boards or comparable functions in other foreign and domestic companies, excluding companies included in the consolidated financial statements:

- Chairman of the Supervisory Board of Wirtschaftspark Wels Errichtungs- und Betriebs-Aktiengesellschaft
- Member of the Supervisory Board of ATHOS Immobilien Aktiengesellschaft (until March 9, 2017)

**Friedrich Roithner** (b. 1963), Austrian citizen, graduated in business studies from the University of Linz and subsequently worked as an assistant auditor, with a focus on auditing and tax, at an international accountancy firm. From 1992 onwards, he was employed by Austria Metall AG, where he was a member of the Executive Board from 2002 to 2006. Since 2007, Friedrich Roithner has been part of the management team at the KTM Industries Group. Friedrich Roithner is Deputy Chairman and Chief Financial Officer of the KTM Industries AG.

Consolidated management report

#### Responsibility:

■ Finance/(Group) accounting/tax and legal affairs

#### Further main functions within the Group:

- Member of the Executive Board of KTM AG (until July 21, 2016)
- Member of the Executive Board of Pierer Industrie AG
- Chairman of the Supervisory Board of KTM AG (since July 21, 2016)
- Member of the Supervisory Board of WP AG
- Member of the Supervisory Board of Pankl Racing Systems AG

Membership of supervisory boards or comparable functions in other foreign and domestic companies, excluding companies included in the consolidated financial statements:

- Member of the Supervisory Board of Wirtschaftspark Wels Errichtungs- und Betriebs-Aktiengesellschaft
- Member of the Supervisory Board of All for One Steeb AG, (Germany) (until August 11, 2016)

**Ing. Alfred Hörtenhuber** (b. 1955), Austrian citizen, graduated from high school in 1975 and began his career as an assistant salesman at K. Rosenbauer KG in Leonding, later rising to be Head of Exports for Western Europe. He completed his management training at the MZSG St. Gallen and the IMD Lausanne. In 1985, he joined the Miba Group, initially as a marketing manager. In 1990, he became a member of the Executive Board at Miba Sintermetall AG, with responsibility for marketing, research and development. In 1998, he became CEO of the Miba Friction Group and a member of the Executive Board of Miba AG Holding. Alfred Hörtenhuber has been a member of the management team of the KTM Industries Group since February 6, 2008. Alfred Hörtenhuber is a member of the Executive Board of KTM Industries AG.

#### Responsibility:

Strategic/operational management of the WP Group

#### Weitere wesentliche Funktionen im Konzern:

- Member of the Executive Board of WP AG
- Member of the Supervisory Board of Pankl Racing Systems AG

Membership of supervisory boards or comparable functions in other foreign and domestic companies, excluding companies included in the consolidated financial statements:

None

**Wolfgang Plasser** (b. 1962), Austrian citizen, studied business sciences at the Vienna University of Economics and Business. Important positions during his professional career include roles at KPMG, Investment Bank Austria, Vossen AG (as CFO) and Ocean Consulting GmbH. Wolfgang Plasser joined the Executive Board of Pankl Racing Systems AG in 2004 and took on the role of CEO in 2006. Wolfgang Plasser is a member of the Executive Board of the Company.

#### Responsibility:

Strategic/operational management of the Pankl Group

#### Further main functions within the Group:

■ Member of the Executive Board of Pankl Racing Systems AG

Membership of supervisory boards or comparable functions in other foreign and domestic companies, excluding companies included in the consolidated financial statements:

None

The table below shows the names of businesses and companies - insofar as known to the Company - in which the current members of the Executive Board have been partners or members of a management, executive or supervisory board during the last five reporting periods. The column headed "Still serving" indicates whether the partnership or membership of a management, executive or supervisory board is still current.

Member of Executive Board	Company	Position	Still serving
Stefan Pierer			
	KTM Industries AG	Chairman of Executive Board	Yes
	CROSS Motorsport Systems AG (now WP AG)	Member of Executive Board	No
	WP AG	Chairman of Supervisory Board	Yes
	Pierer Konzerngesellschaft mbH	Shareholder/General Manager	Yes
	KTM AG	Chairman of Executive Board	Yes
	KTM Motorrad AG	Chairman of Executive Board	No
	Pierer Industrie AG	Chairman of Executive Board	Yes
	Workspace Unternehmerzentrum GmbH (formerly Pierer Informatik GmbH)	General Manager	Yes
	K KraftFahrZeug Holding GmbH GmbH (formerly CROSS KraftFahr-Zeug Holding GmbH)	General Manager	Yes
	PF Beteiligungsverwaltungs GmbH	General Manager	Yes
	PIERER Immobilien GmbH	General Manager	Yes
	Pierer Anlagenbau GmbH	General Manager	Yes
	PS GmbH (company dissolved)	General Manager	No
	Swisspartners AG	Member of Board of Directors	Yes
	Pierer Swiss AG	Member of Board of Directors	Yes
	Pierer Immobilien GmbH & Co KG	General manager of the general partner company Pierer Immobilien GmbH; Chairman of the Executive Board of the limited partner Pierer Industrie AG	Yes

Member of Executive Board	Company	Position	Still serving
	Pierer Invest Beteiligungs GmbH (company dissolved)	General Manager	No
	UIAG Beteiligungs GmbH (formerly RK Invest Holding GmbH)	General Manager	No
	SP GmbH (company dissolved)	General Manager	No
	Wohnbau-west Bauträger Gesellschaft m.b.H.	General Manager	Yes
	ATHOS Immobilien Aktiengesel-schaft	Member of Supervisory Board	No
	BF HOLDING AG	Chairman of Supervisory Board	No
	Pankl Racing Systems AG	Chairman of Supervisory Board	Yes
	Wirtschaftspark Wels Errichtungs- und Betriebs-Aktiengesellschaft	Chairman of Supervisory Board	Yes
	Privatstiftung Christina	Chairman of Executive Board	Yes
	Österreichische DESIGN Privatstiftung	Chairman of Executive Board	Yes
	Stossier Privatstiftung	Chairman of Executive Board	Yes
	Unternehmens Invest Aktiengesellschaft	Chairman of Executive Board	No
	WP Immobilien GmbH (formerly CROSS Immobilien AG)	Chairman of Executive Board, Chairman of Supervisory Board	No
	CROSS Finanzierungs GmbH (company dissolved)	General Manager	No
	CROSS Integration GmbH (company dissolved)	General Manager	No
	Knünz Invest Beteiligungs GmbH	General Manager	No
	Oberbank Mattigtal Immobilienleasing GmbH	General Manager	No
	P&K Beteiligungs GmbH (company dissolved)	General Manager	No
	PF Beteiligungsverwaltungs GmbH	General Manager	No
	Peguform Holding GmbH	General Manager	No
	Pierer Finanzierungsgesellschaft m.b.H. (company dissolved)	General Manager	No
	Seestern Holding GmbH (This company merged, as the assuming company, with Pierer Industrie AG (registered in Austria, company no. 290677 t) by way of a merger agreement dated 07/23/2013)	General Manager	No
	UIAG Automotive Beteiligungs GmbH	General Manager	No
	Austria Email Aktiengesellschaft	Member/deputy chairman of Supervisory Board	No
	BEKO Holding AG	Member of Supervisory Board	No
	Eternit-Werke Ludwig Hatschek Aktiengesellschaft	Member of Supervisory Board	No
	Unternehmens Invest Aktiengesellschaft	Member of Supervisory Board	No
	WP Components GmbH	Chairman of Supervisory Board	No
Friedrich Roithner			
	KTM Industries AG	Deputy Chairman of the Executive Board	Yes
	WP AG	Member/deputy chairman of Supervisory Board	Yes

Member of Executive Board	Company	Position	Still serving
	CROSS Motorsport Systems AG (now WP AG)	Member of Executive Board	No
	CROSS Motorsport Systems GmbH (now WP AG)	General Manager	No
	KTM AG	Member of Executive Board	No
	KTM AG	Member of Supervisory Board	Yes
	Pierer Industrie AG	Member of Executive Board	Yes
	Workspace Unternehmerzentrum GmbH (formerly Pierer Informatik GmbH	General Manager	Yes
	K KraftFahrZeug Holding GmbH (formerly CROSS KraftFahrZeug Holding GmbH)	General Manager	Yes
	Durmont Teppichbodenfabrik GmbH	General Manager	No
	PF Beteiligungsverwaltungs GmbH	General Manager	Yes
	Pankl Racing Systems AG	Member of Supervisory Board	Yes
	BF HOLDING AG	Member of Supervisory Board	No
	Wirtschaftspark Wels Errichtungs- und Betriebs-Aktiengesellschaft	Member of Supervisory Board	Yes
	Unternehmens Invest Aktiengesellschaft	Member of Executive Board	No
	WP Immobilien GmbH (formerly CROSS Immobilien AG)	Chairman of the Executive Board, General Manager	No
	CROSS Automotive Beteiligungs GmbH (now CROSS Industries AG)	General Manager	No
	CROSS Automotive Holding GmbH (now CROSS Industries AG)	General Manager	No
	CROSS Finanzierungs GmbH (company dissolved)	General Manager	No
	CROSS Integration GmbH (comp-ny dissolved)	General Manager	No
	CROSS Lightweight Technologies Holding GmbH (company dis-solved)	General Manager	No
	KTM Immobilien GmbH	General Manager	No
	KTM Sportmotorcycle GmbH	General Manager	No
	Oberbank Mattigtal Immobilienleasing GmbH	General Manager	No
	PF Beteiligungsverwaltungs GmbH	General Manager	No
	Peguform Holding GmbH	General Manager	No
	Seestern Holding GmbH (This company merged, as the assuming company, with Pierer Industrie AG (registered in Austria, company no. 290677 t) by way of a merger agreement dated 07/23/2013)	General Manager	No
	UIAG Automotive Beteiligungs GmbH	General Manager	No
	BEKO Holding AG	Member of Supervisory Board	No
	WP Components	Member/deputy chairman of Supervisory Board	No
	Pierer Invest Beteiligungs GmbH (company dissolved)	General Manager	No

Member of Executive Board	Company	Position	Still serving
Alfred Hörtenhuber			
	KTM Industries AG	Member of Executive Board	Yes
	WP AG	Member of Executive Board	Yes
	WP Performance Systems GmbH	General Manager	Yes
	WP Components GmbH	General Manager	Yes
	Pankl Racing Systems AG	Member of Supervisory Board	Yes
	KinderPaliativNetzwerk GmbH	Shareholder	Yes
	KTM AG	Member of Supervisory Board	No
	KTM Motorrad AG	Member of Supervisory Board	No
	KTM-Sportmotorcycle AG	Chairman of Supervisory Board	No
	Pankl Racing Systems AG	Member of Executive Board	No
	TGW-Future Privatstiftung	Chairman of Foundation Board	No
	CROSS Motorsport Systems AG (now WP AG)	Member of Executive Board	No
	CROSS Automotive Beteiligungs GmbH (now CROSS Industries)	General Manager	No
	CROSS Automotive Holding GmbH (now CROSS Industries)	General Manager	No
	CROSS Lightweight Technologies Holding GmbH (company dissolved)	General Manager	No
	Knünz Invest Beteiligungs GmbH	General Manager	No
	Wethje Carbon Composites GmbH (formerly Wethje Holding GmbH)	General Manager	No
Wolfgang Plasser	V7144		
	KTM Industries AG	Member of Executive Board	Yes
	Pankl Racing Systems AG	Chairman of Executive Board	Yes
	CROSS Motorsport Systems AG (now WP AG)	Member of Executive Board	No
	CROSS Motorsport Systems GmbH	General Manager	No
	OCEAN Advisory GmbH	General Manager	Yes
	OCEAN Consulting GmbH	General Manager	Yes
	Pankl Holdings, Inc. (CA)	Chairman of Supervisory Board	Yes
	Pankl Aerospace Systems, Inc	Member of Supervisory Board	Yes
	CP-Carrillo, Inc	Member of Supervisory Board	Yes
	Pankl Holdings, Inc. (NV)	Chairman of Supervisory Board	No
	CP-Carrillo, LLC	Member of Supervisory Board	No
	Performance Equipment Company, LLC	Member of Supervisory Board	No
	Pankl Engine Systems, Inc	Member of Supervisory Board	No

# 4.3 Management contracts

There are no management contracts.

# 5. Compensation, shareholdings and loans

#### 5.1 Inhalt und Festsetzungsverfahren der Entschädigungen und der Beteiligungsprogramme

Please refer to the Report under the Austrian Corporate Governance Code (Compensation Report, Pages 36-38)

There are no programs that enable employees at any level or members of the company's boards to acquire equity interests in the company.

#### 5.2 Compensation report as per Art. 14-16 of the Ordinance against Excessive Compensation in Listed Companies (OaEC)

Please refer to the Report under the Austrian Corporate Governance Code (Compensation Report, Pages 36-38) No compensation was paid and no non-cash benefits were granted to former members of the Supervisory or Executive Boards in the 2016 reporting year.

The members of the Executive and Supervisory Boards of KTM Industries AG held shares in the company as at the reporting date:

Person	Direct shareholding	Indirect shareholding	Number of shares	Voting rights in %*
Stefan Pierer	No No	Yes**	171,793,423	76.22
Friedrich Roithner	Yes	No	2,254,000	1.00
Alfred Hörtenhuber	Yes	No	650,000	0.29
Wolfgang Plasser	Yes	No	650,000	0.29
Klaus Rinnerberger	Yes	No	2,254,000	1.00
Josef Blazicek	Yes	No	2,253,865	1.00
Dr. Ernst Chalupsky	Yes	No	426,830	0.19
Gerald Kiska	Yes	No	2,254,000	1.00

<sup>\*</sup> rounded

<sup>\*\*</sup> via Pierer Konzerngesellschaft mbH and Pierer Industrie

# 6. Shareholders' participation rights

#### 6.1 Voting rights restrictions and representation

KTM Industries AG has 225,386,742 shares of no par value in issue. Each share confers one vote. There are no shares with preferential rights and no restrictions on the shares in issue. The principle of "one share — one vote" thus applies. Voting rights may be exercised by proxy. Proxy authorization must be granted in text form to a specific person and forwarded to KTM Industries AG, which must retain or traceably record it.

There are thus no restrictions on voting rights in the articles of association, no group clauses and no rules on granting exceptions.

#### 6.2 Quorums required by the articles of association

Where the law does not prescribe a different majority, the General Meeting shall pass resolutions by simple majority of the votes cast and, in those cases where a majority of the capital is required, by simple majority of the share capital represented.

The articles of association<sup>7</sup> of KTM Industries AG do not set more stringent voting requirements than those set by the Austrian Stock Corporation Act.

7) The articles of association are available on the website of KTM Industries AG: http://www.ktm-industries.com/index.php/en/corporate-governance/articles-association

#### 6.3 / 6.4 Convocation of the general meeting of shareholders, inclusion of items on the agenda

The provisions regarding the convocation of the General Meeting do not diverge from the provisions of the Austrian Stock Corporation Act<sup>8</sup>.

Convocation should be issued no later than the 28th day before an Annual General Meeting, and no later than the 21st day before any other General Meeting. Convocations are published in the "Wiener Zeitung", made known via a European dissemination system and made available on the website of KTM Industries AG.

General Meetings are normally convoked by the Executive Board of the company.

The Executive Board is also obliged to convoke a General Meeting if shareholders holding at least 5% of the share capital submit a written demand for convocation, stating the grounds for the demand and presenting an agenda and a proposed resolution for each point thereon. The articles of association may modify this statutory requirement by relaxing the formal requirements or reducing the minimum size of the shareholding required to demand convocation of a General Meeting. The articles of association of KTM AG currently contain no such provisions modifying the statutory requirements<sup>9</sup>. The petitioning shareholders must have held their shares for at least three months before submitting the petition and retain them until a decision on the petition is made. If the convocation is not issued by the Executive Board, the Executive Board is obliged to assist as necessary with the proper convocation of and preparation for the General Meeting.

- 8) The articles of association are available on the website of KTM Industries AG: http://www.ktm-industries.com/index.php/en/corporate-governance/articles-association
- 9) The articles of association are available on the website of KTM Industries AG: http://www.ktm-industries.com/index.php/en/corporate-governance/articles-association

# 6.5 Share register

KTM Industries AG has only bearer shares in issue. It therefore does not maintain a share register.

# 7. Changes of control and defense measures

#### 7.1 Duty to make an offer

The shares of KTM Industries AG are admitted for trading on the Official Market of the Vienna Stock Exchange. The company is therefore subject to the provisions of the Austrian Takeovers Act. The Austrian Takeovers Act provides for both mandatory and voluntary takeover bids.

#### **Mandatory offers**

If a bidder (acting alone or in concert with other legal entities) obtains a controlling interest in a listed Austrian company, it is obliged under the Takeovers Act to make a mandatory offer to the remaining shareholders. Anyone who controls, directly or indirectly, 30% or more of the permanent voting shares of the listed company is deemed to have a controlling interest.

The obligation to make an offer for all equity shares in a target company is also triggered if a shareholder who has a controlling interest but does not hold more than 50% of the voting shares acquires an additional 2% or more of the voting rights in the company within a twelve-month period ("creeping in").

If a control-relevant threshold is reached, this must be notified to the Takeovers Commission without delay. The offer document must be submitted to the Takeovers Commission within 20 stock-market working days from the date control is attained.

A control-relevant threshold may be reached by a single shareholder or by two or more legal entities acting in concert. It follows that the duty of notification and mandatory offer may be triggered by the conclusion of a syndicate agreement or other agreements. Shareholders acting in concert need not be related parties for company law purposes.

When calculating a control-relevant threshold, treasury shares whose votes are suspended are disregarded.

The Takeovers Act provides for various exceptions to the rules regarding mandatory offers. In such cases, the matter must merely be notified to the Takeovers Commission.

In order to protect the interests of shareholders, the Takeovers Act sets a twofold lower limit to the offer price in the event of a mandatory offer. First, the offer price must not be less than the highest amount of consideration offered by the bidder (or a legal entity acting in concert with the bidder) for shares in the target company during the twelve months before the takeover offer. Second, the offer price must not be less than the average stock-exchange price of shares in the target company, weighted according to trading volumes, over the last six months.

#### Voluntary offer to achieve control

Such a bid may be issued by a bidder who does not have, but wishes to obtain, a controlling interest in the target company. The rules regarding mandatory offers, including those concerning the minimum price, must be applied accordingly.

Where an offer would enable a bidder to obtain a controlling interest, the bidder must, by law, receive declarations of acceptance relating to over 50% of the permanent voting shares that are the object of the offer.

#### Voluntary offer

A voluntary offer is an offer that is neither required by law nor a means to bring about a change of control. In practice, voluntary offers are frequently used by existing controlling shareholders to reduce the free float. Bidders making voluntary offers are not subject to statutory rules regarding the offer price, which they can set freely.

## 7.2 Clauses on change of control

As at the balance sheet date, the management of the company (Executive Board and Supervisory Board) has not made any special contractual agreements to protect itself against a hostile takeover.

#### 8. Auditors

#### 8.1 Duration of mandate and term of office of the lead audit partner

KPMG Austria GmbH Wirtschaftsprüfungs- und Steuerberatungsgesellschaft, Linz, was appointed by the 19th Annual General Meeting to serve as the auditor of the consolidated financial statements and separate financial statements of the company for the 2016 financial year. KPMG Austria GmbH Wirtschaftsprüfungs- und Steuerberatungsgesellschaft was first appointed as group and company auditor for the short accounting period from 10/1/2014 to 12/31/2014.

The lead audit partner is Ernst Pichler, who first fulfilled this role for the short accounting period from 10/1/2014 to 12/31/2014.

#### 8.2 Audit fee

Please refer to the Report under the Austrian Corporate Governance Code (Audit and External Evaluation, Page 39).

#### 8.3 Additional fees

During the 2016 financial year, KPMG Austria GmbH Wirtschaftsprüfungs- und Steuerberatungsgesellschaft charged no advisory fees to KTM Industries AG for additional advisory services.

# 8.4 Information and control instruments pertaining to the auditor of the financial statements

During the reporting year, the auditor attended two meetings of the Supervisory Board and two meetings of the Audit Committee. The auditor is monitored and evaluated at regular intervals by the Audit Committee of the Supervisory Board.

The Audit Committee must also make a suggestion as to the selection of an auditor, and prepare the proposal to be submitted by the Supervisory Board for voting at the General Meeting. In line with C-Rule 81a of the Austrian Corporate Governance Code, the Audit Committee must also meet with the auditor to establish a mutual line of communication.

The compensation paid to the auditor is reviewed regularly for conformity to market terms and conditions. The lead audit partner for the company rotates every 7 years (internal rotation). By virtue of the implementation of Regulation (EU) No. 537/2014 of April 16, 2014 on specific requirements regarding statutory audit of public-interest entities, KTM Industries must change its auditor by the 2024 financial year at the latest (external rotation).

# 9. Information policy

The company maintains an investor relations area on its website at http://www.ktm-industries.com/index.php/ir. This is freely accessible and serves as a permanent information source. All important information can be obtained here, as well as documents on the course of business and the share price (price data, shareholder structure, reports, financial calendar, AGM documents).

As the company's shares are listed in the Prime Market segment of the Official Market of the Vienna Stock Exchange, KTM Industries AG prepared and published annual financial reports and interim (quarterly and half-yearly) reports in both German and English in 2016.

The annual financial report must be published and made available on the internet (http://www.ktm-industries.com/index.php/bericht) no later than four months after the end of the reporting period. The interim (quarterly and half-yearly) reports must cover the first three, six and nine months of the financial year and must be published and made available on the internet (http://www.ktm-industries.com/index.php/bericht) no later than two months after the end of the period covered. Annual reports can also be provided in printed copies or obtained from the website of the Oesterreichische Kontrollbank http://issuerinfo.oekb.at/startpage.html.

The company's shares will move to the Standard Market segment of the Official Market of the Vienna Stock Exchange as from the end of March 2017. As a result, it may be the case in future that only annual and half-yearly financial reports are drawn up and published.

The company is obliged to maintain a connection to a suitable Europe-wide electronic information dissemination system and to disseminate via said system, in German and English, the inside information and information on directors' dealings that must be published under § 48d of the Austrian Exchanges Act. Price-relevant events are publicized promptly via the media and on the website. Inside information concerning KTM Industries AG is available on the websites http://www.ktm-industries.com/index.php/newsroom and http://issuerinfo.oekb.at/startpage.html and can also be obtained at http://www.ktm-industries.com/index.php/ir-kontakt (Investor Relations email subscription).

The financial calendar of KTM Industries AG, showing key dates in the current financial year, is available at http://www.ktm-industries.com/index.php/finanzkal.

Information on the corporate governance of KTM Industries AG (independence requirements for Supervisory Board members, compliance guideline, corporate governance reports, directors' dealings and notices regarding voting rights) is available from the website at http://www.ktm-industries.com/index.php/corporate-governance.

The company's contact details can be found in the imprint notice at the end of this annual report.

# REPORT BY THE SUPERVISORY BOARD



During the 2016 financial year, the Supervisory Board of KTM Industries AG held four meetings, thus fulfilling its duties required by law and under the articles of association; during those meetings, it held intense discussions concerning the overall economic position and the future strategic development of the company and its Group companies as well as significant events. Within the context of its regular reporting, and with comprehensive reports submitted in all meetings, during the 2016 financial year, the Executive Board of KTM Industries AG regularly informed the Supervisory Board of the present state of business and the financial position of the Group, as well as the personnel situation. Additional information was supplied with regard to extraordinary developments.

The Audit Committee dealt in detail with individual specialized issues and subsequently reported its findings to the Supervisory Board. The Presidium of the Supervisory Board was kept regularly informed about the current business situation by the Executive Board. The Audit Committee convened twice. In March 2016, issues concerning the annual and consolidated financial statements for 2015 were covered, together with the proposal for the appointment of the auditor. During the meeting held in December 2016, the auditor provided a brief overview of the planned process, together with the main audit focus for the 2016 financial year. The members of the Audit Committee were Klaus Rinnerberger (Chairman), Josef Blazicek (Deputy Chairman) and Ernst Chalupsky. Since the Supervisory Board consists of no more than six members, the tasks of the Remuneration and Nomination Committee are fulfilled by the entire Supervisory Board.

The annual financial statements and the management report for the 2016 financial year were audited by KPMG Austria GmbH Wirtschaftsprüfungs- und Steuerberatungsgesellschaft, Linz, together with the consolidated financial statements and the Group management report for the 2016 financial year. The audit did not give rise to any objections and the annual and consolidated financial statements for the 2016 financial year were granted an unqualified audit opinion.

The auditor certified that the accounting and the annual financial statements dated December 31, 2016 are consistent with the applicable laws, that the annual financial statements give, in all material respects, as true and fair a view as possible of the company's net assets, financial position and earnings position of the company for the 2016 financial year in accordance with generally accepted accounting principles, and that the management report is consistent with the annual financial statements.

Furthermore, the auditor certified that the consolidated financial statements give a true and fair view in all material respects of the Group's net assets and financial position for the 2016 financial year, as well as of the earnings position and cash flows for the previous financial year in accordance with the International Financial Reporting Standards (IFRS), and that the Group management report is consistent with the consolidated financial statements.

All documents related to the financial statements and the Independent Auditor's Report were discussed in detail with the auditor at the Audit Committee meeting held on March 21, 2017 and presented to the Supervisory Board together with the reports drawn up by the Executive Board and the corporate governance report in its subsequent meeting. The Audit Committee reported to the Supervisory Board that it agreed with the result of the audit and reached the conclusion that the review of the financial statements and management report, together with the consolidated financial statements, the Group management report and the corporate governance report for the 2016 financial year and the documents submitted for auditing are correct and in compliance with the law. The Executive Board's decision regarding accounting policy is economic and practical and there is no reason for any objections.

The Supervisory Board agrees with the report of the Audit Committee and thereby with the result of the audit. The Supervisory Board's final conclusion of the financial statements and the management report, as well as the consolidated financial statements, the group management report and the corporate governance report for the 2016 financial year, give no reason for any objections. Having been accepted by the Supervisory Board, the 2016 annual financial statements can be deemed to have been approved pursuant to Art. 96 (4) of the Austrian Stock Corporation Law (AktG). The Supervisory Board acknowledged the consolidated financial statements and the group management report for the 2016 financial year. The Supervisory Board concurs with the Executive Board with regard to the proposal concerning the distribution of the net profit achieved during the 2016 financial year.

Moreover, following a recommendation by the Audit Committee, a proposal for the election of the auditor for the 2017 financial year was prepared for the 20th Annual General Meeting on April 27, 2017. KPMG Austria GmbH Wirtschaftsprüfungs- und Steuerberatungsgesell-schaft, Linz, has been proposed as auditor for the financial year commencing on January 1, 2017 and ending on December 31, 2017.

During the 19th Annual General Meeting held on April 27, 2016, Josef Blazicek and Dr. Ernst Chalupsky were re-elected as members of the Supervisory Board and shall remain in office until the conclusion of the Annual General Meeting at which the vote concerning the discharge for the 2020 financial year takes place. Gerald Kiska and Klaus Rinnerberger were also once again re-elected as members of the Supervisory Board and shall remain in office until the conclusion the Annual General Meeting at which the vote concerning the discharge for the 2019 financial year takes place.

Furthermore, the appointment of Wolfgang Plasser to the Executive Board was also extended (earlier than planned) to May 31, 2022 by the Supervisory Board.

The Supervisory Board would like to thank the Executive Board, as well as all employees, for their dedication and contribution to the pleasing results achieved during the last financial year. We would also like to convey our thanks to the shareholders, customers and partners that placed their trust in the company and who have therefore played a fundamental role in this success.

Wels, March 2017

Chairman of the Supervisory Board

Josef Blazicek

# CONSOLIDATED MANAGEMENT REPORT

1	Significant events in the 2016 financial year	.68
2.	Economic environment	.68
3.	Business development of the segments	. 69
4.	Financial performance indicators	.70
5.	Non-Financial Performance Indicators	.73
6.	Risk report	.76
7.	Disclosures pursuant to section 243a (para. 1)	
	of the Austrian Commercial Code (UGB)	.77
R	Outlook	78

# CONSOLIDATED MANAGEMENT REPORT

as of 12/31/2016 of KTM Industries AG, Wels

# 1. Significant events in the 2016 financial year

Share & Corporate Governance

The KTM Industries Group is a leading European vehicle group with a strategic focus on the global racing motorcycle segment and on high-tech automotive components. There is a high degree of technological integration within the Group, which in this form is unique in Europe. Strategic partnerships at operating level strengthen our competitiveness in our relevant markets. All these factors are the foundation for the high level of innovation within the KTM Industries Group and secure our organic growth course over the long term. For further information on the majority shareholding we refer to the Group notes (Point I. Company).

In its capital market activities, the KTM Industries Group focused more intensively on the stock exchange listing of KTM Industries AG in the prior financial year. In July 2016, the Group's name was changed from "CROSS Industries AG" to "KTM Industries AG" and listed on the SIX Swiss Exchange in Zurich in November 2016. Its debut on the SIX Swiss Exchange was very successful and the share is developing excellently on the new principal stock exchange.

In order to create a more streamlined capital market structure, delisting of both operating companies KTM AG and WP AG was carried out in the summer of 2016. The free float of both these companies was significantly below 1 percent. The free-float shareholders of KTM AG and WP AG were each offered purchase options accompanying the delisting to allow them an exit. All shareholders who did not accept this offer remain shareholders of KTM AG and WP AG.

The KTM Industries Group continued its successful course during the 2016 financial year. Record revenues of €1,343.0 million were generated. The revenue growth was yielded by the positive development of the operating companies KTM AG, WP AG and Pankl Racing Systems AG, whose revenue and EBIT in the 2016 financial year were each above the prior year's level.

The prior financial year was also characterized by further acquisitions of shares in Pankl Racing Systems AG, which sustainably strengthen its strategic positioning within the KTM Industries Group. KTM Industries AG increased its equity holding in Pankl Racing Systems AG from previously 55.9% to 94.5%.

Furthermore, it was announced that the share sales program of KTM Industries AG was terminated on December 11, 2016. In the period September 7, 2015 through December 11, 2016 71,038 shares were sold via the stock exchange. The Company no longer has treasury shares.

#### 2. Economic environment

According to the January 2017 assessment of the International Monetary Fund (IMF), the global economy is set to experience a slight recovery. The IMF expects to see a 3.4% rise in global economic output in 2017, with growth of 1.9% in 2017 and 2.0% in 2018 being forecast for industrial nations.

Expansion of only 1.6% is forecast for the Eurozone in 2017 and 2018. Growth of 2.3% is anticipated in the US. The IMF forecasts global growth of 3.6% in 2018.

Economic output for emerging and developing nations is forecast to grow by 4.5% for 2017 and 4.8% for 2018. The biggest growth is expected in India, which is forecast to grow by 7.2% in 2017 and by 7.7% in 2018. Growth of 4.9 % is expected in the ASEAN countries in 2017.

# 3. Business development of the segments

#### KTM AG

The overall European market<sup>1</sup> was up 14.3% on the preceding year, with 565,655 vehicles registered. The increase was due mainly to the growth in the largest European markets such as Germany (+14.5%), Italy (+21.6%), Spain (+25.2%) and Sweden (+41.8%).

Amid a difficult market environment, KTM brand vehicles succeeded in gaining additional market shares in key markets such as Austria (up by 7.0 percentage points from the prior year) and Sweden (up by 3.5 percentage points from the prior year). KTM has a share of 9.8% of the total European market (prior year: 8.4%). Husqvarna Motorcycles' market share grew in Sweden (up by 3.8 percentage points from the prior year), Italy (up by 0.4 percentage points from the prior year) and Germany (up by 0.4 percentage points from the prior year). Husqvarna has a market share of 1.6% of the total European market (prior year: 1.1%).

New registrations in the overall U.S. market<sup>2</sup> fell slightly to 406,826 vehicles in the 2016 financial year (prior year: 419,864 vehicles). Despite this, KTM succeeded in increasing its market share of the overall U.S. market to 5.5%, a rise of 0.3 percentage points compared to the prior year. Husqvarna increased its market share in the U.S. by 0.7 percentage points to 1.5%.

Group revenues increased by 11.7% from €1,022.5 million in the previous year to €1,141.8 million. Revenue in North America rose 8.6% from the prior year to €327.7 million and corresponds to 28.7% of total revenue. In Europe, revenues were up 17.8% on the preceding year, rising to €603.6 million; Europe thus accounted for 52.9% of total revenues. Revenue in other countries rose by 1.0% compared to the prior year, to €210.5 million. The percentage of total revenue earned in the other countries was 18.4%.

Motorcycles (including Sportminicycles and X-Bows) represent 83.9% of total revenue, this percentage remaining essentially constant relative to the prior year (83.8%). Revenue in the Offroad segment increased by 23.7% compared to the prior year, to €526.1 million. Revenue in the Street segment, at €381.9 million, showed little movement relative to the prior year (-2.2%). Revenues from Spares, Clothing and Accessories (KTM PowerWear and KTM PowerParts) and Other rose by 11.3% relative to the previous year, to €184.0 million.

#### **WP AG**

The WP Group's 2016 financial year was characterized by strong revenue growth and strategic reorientation. The group's revenue was increased to €166.1 million (prior year: €144.6 million). The rise in revenue could be seen in all product divisions and across a majority of customer segments. WP grew faster than the market due to KTM's strong growth.

Despite subdued growth across the market as a whole, WP showed very strong volume and revenue growth in the area of chassis components, which was due to KTM's strong growth.

The Engine Components segment primarily supplies OEM customers. The markets relevant to WP slightly increased in the prior year. WP grew faster than the market due to KTM's strong growth. More intensive focus is also being placed on development activities in this division. Radiator components were developed in the Radiator product division for Moto GP Sport, which were also successfully used in 2016.

Closer collaboration with KTM is crucial for WP's continued success and thus for further growth, which is why the R&D and Factory Racing divisions were, for strategic reasons, incorporated into the KTM Group in 2016.

<sup>&</sup>lt;sup>1</sup> Motorcycles >= 120 cm<sup>3</sup> excluding Motocross, scooters and ATVs, including electric motorcycles

<sup>&</sup>lt;sup>2</sup> Motorcycles >= 120 cm³ including Motocross, excluding scooters and ATVs, including electric motorcycles

Share & Corporate Governance

#### **Pankl Racing Systems AG**

In the business year 2016, revenues of the Pankl Group increased by 7.1% compared with the prior year to a new record level of €186.0 million. Significant revenue increases compared with 2015 were recorded in the Racing/High Performance segment both in the Racing division and in High Performance. The revenue in the Aerospace segment stabilized at the level of the prior year. The US continued to be the largest single sales market accounting for 25.0% of the total revenues. The largest European markets are Germany (22.9%), Austria (11.1%) and Italy (10.6%).

In the racing business, the Pankl Group benefited, primarily in the fourth quarter of the 2016 financial year, from the changes to regulations in Formula 1 for the 2017 season. The high-performance business grew robustly over the prior year. Overall, the Racing/High Performance segment generated revenue of €161.5 million following €148.7 million in 2015, equivalent to an increase in revenue of 8.6%.

The aviation business stabilized as far as was possible, but the 2016 financial year was also characterized by a difficult market environment for helicopters. At €25.5 million, revenue in the 2016 financial year was slightly below that of the prior year (€25.6 million).

For further information on the individual segments we refer to the consolidated financial statements of the respective companies or their webpages.

# 4. Financial performance indicators

	2016	<b>2015</b> <sup>3)</sup>	2014
€ million			
Earnings Ratios:			
Revenue	1,343.0	1,223.6	1,086.3
EBITDA	198.4	178.4	148.1
EBITDA margin	14.8%	14.6%	13.6%
Result from operating activities (EBIT)	122.3	112.9	93.0
EBIT margin	9.1%	9.2%	8.6%
Result from continuing operations	89.0	65.0	54.9
Result from discontinued operations	0.0	0.0	2.1
Operating cash flow	167.8	106.9	82.1
Balance Sheet Ratios:			
Balance sheet total	1,391.8	1,175.9	1,031.1
Equity	454.9	386.6	370.9
Equity ratio	32.7%	32.9%	36.0%
Working Capital employed 1)	245.2	243.3	206.8
Net debt <sup>2)</sup>	364.6	387.4	315.1

<sup>&</sup>lt;sup>1)</sup> Working Capital employed: Trade receivables plus inventories minus trade payables

<sup>&</sup>lt;sup>2)</sup>Net debt: Financial liabilities minus liquid assets

<sup>3)</sup> adjusted, see notes item 5.

#### **Performance analysis**

In the 2016 financial year, KTM Industries Group generated revenue of €1,343.0 million (prior year: €1,223.6 million) and a result from operating activities (EBIT) of €122.3 million, which in comparison with the prior year period is an increase of around 8% (prior year: €112.9 million).

Revenue	2016	2015	2014
€ million			
KTM AG	1,141.8	1,022.5	864.6
WP AG	166.1	144.6	121.1
Pankl Racing Systems AG	186.0	173.6	165.0
Others and Consolidation	-151.0	-117.1	-64.5
KTM Industries Group	1,343.0	1,223.6	1,086.3
EBIT	2016	2015	2014
€ million	2010	2013	2014
KTM AG	102.8	95.1	75.4
WP AG	12.1	9.7	8.6
Pankl Racing Systems AG	13.2	10.2	11.9
Others and Consolidation	-5.8	-2.1	-2.8
KTM Industries Group	122.3	112.9	93.0

Including the sales of the DUKE 200, DUKE 390, RC 200 and RC 390 by KTM's partner Bajaj in India, the **KTM Group** increased its global sales in the 2016 financial year of vehicles of the KTM and Husqvarna brands to 203,423 (+11% on the prior year). Revenues increased to €1,141.8 million (+12% compared to the prior year). Thanks to the growth in sales and revenues compared with the prior year, EBIT rose €7.7 million to €102.8 million (prior year: €95.1 million).

In the 2016 financial year, the **WP Group** increased revenues by approximately 15% from €144.6 million in the corresponding period of the prior year to a new record total of €166.1 million. The earnings position is mainly due to good fixed cost coverage on the current revenue level. The sale of real estate not necessary for operations had a material effect on the operating result.

In the 2016 financial year the **Pankl Group** achieved revenues in the amount of €186.0 million (prior year: €173.6 million). The Pankl Group's operating result rose primarily due to the strong final quarter caused by improved Formula One business due to new regulations, reaching a new record level of €13.2 million (prior year: €10.2 million). The EBIT margin stands at 7.1% (prior year: 5.9%).

The balance sheet structure of the KTM Industries Group has developed as follows:

Share & Corporate Governance

	2016		<b>2015</b> <sup>1)</sup>		2014	
	€ million	in %	€ million	in %	€ million	in %
Non-current assets	692.3	50%	637.6	54%	579.7	56%
Current assets	699.5	50%	538.4	46%	451.4	44%
Assets	1,391.8	100%	1,175.9	100%	1,031.1	100%
Equity	454,9	33%	386.6	33%	370.9	36%
Non-current liabilities	502,9	36%	531.3	45%	411.7	40%
Current liabilities	433,9	31%	258.1	22%	248.5	24%
Equity and liabilities	1.391,8	100%	1,175.9	100%	1,031.1	100%

<sup>1)</sup> adjusted, see notes item 5.

The balance sheet total of the KTM Industries Group increased by €215.8 million or 18% to €1,391.8 million compared to the previous year.

In the 2016 financial year the non-current assets increased by &54.7 million to &692.3 million due to investment activities. However, their proportion of total assets fell from 54% to 50%. The current assets increased by &161.1 million to &699.5 million. This increase is partly due to the growth-related rise in inventories and trade receivables totaling &20.4 million and the &116.5 million increase in cash as of the reporting date, which is primarily the result of raising a &120 million bonded loan at the operating KTM AG for refinancing a bond due in April.

Equity increased in the financial year by €68.3 million from €386.6 million to €454.9 million. As of December 31, 2016, the equity ratio stood at 32.7% (prior year: 32.9%), the slight decline in the ratio being due to the balance sheet extension resulting from the premature refinancing at KTM AG. The additional purchases of minority interests totaling €59 million carried out in the prior financial year reduced equity by this amount; this decrease was compensated for, however, by the issue of a perpetual bond of €60 million recognized in equity. Overall, equity developed positively in the 2016 financial year due to the positive net result for the period of €89.0 million minus the dividends of €18.0 million.

#### Liquidity analysis

In the 2016 financial year the cash flow from operating activities amounted to €167.8 million and thus was above the previous year's figure of €106.9 million. In addition to the consolidated profit, the improvement in the cash flow from operating activities is due to various measures for the improvement of the working capital compared with the prior year's development. The cash outflow from investing activities amounted to -€158.8 million. Taking into account the cash flow from financing activities in the amount of €107.2 million, the liquid funds increased in the 2016 financial year by €116.5 million to €251.6 million compared to December 31, 2015.

#### Investments

In the last financial year €144.4 million was invested in property, plant and equipment and intangible assets within the KTM Industries Group (prior year: €133.0 million). Around €107.5 million (prior year: €110.9 million) originate from the KTM Group, of which €57.8 million concern capitalized development costs. Considerable capacity and expansion investments were undertaken at KTM in the period under review in addition to the usual high investments in series development projects and buying tooling. Construction of the new motor sport building in Munderfing was completed.

The Pankl Group invested €24.0 million (previous year: €11.6 million) in property, plant and equipment and intangible assets in the 2016 financial year. The investments break down in fixed asset categories as follows: intangible assets (€0.7 million), land, buildings, machines and mechanical equipment (€12.1 million) and other property, plant and equipment and advance payments (€11.2 million). Total investment therefore significantly exceeded amortization, primarily due to the investments initiated in the new drivetrain plant.

The WP Group invested €12.8 million (prior year: €10.5 million) in property, plant and equipment and intangible assets in the 2016 financial year. The investments essentially related to establishing a new exhaust production, a development center for frame and exhaust systems and the WP Motor Sport Center.

#### 5. Non-Financial Performance Indicators

#### **Research and Development**

In the 2016 financial year the expense for research and development (before capitalization of development costs) in the KTM Industries Group stood at €106.2 million. The products of all group companies are of a very demanding level of performance, which is the reason customers demand continuous development and advancement. The product life cycle is very different for each customer.

In the Research and Development department, **KTM** employed an average of 487 staff in the 2016 financial year (prior year: 382 employees), representing 17.8 % of total headcount. About €92.6 million (prior year: €68.8 million) was invested in research and development in the financial year 2016, which translates to 8.1% of total revenue (+1.4 percentage points compared to the prior year).

The financial year just ended saw a multitude of different projects in the off-road and street segments. Above all there was the transfer to series production of the KTM 1290 Super Duke GT, with which KTM has succeeded in redefining the sports touring segment. The model, which is equipped with a series of innovative safety systems and new kinds of comfort features, managed to consistently secure top marks in highly regarded comparative tests.

Another key project was the further development of the KTM Adventure range of models. As well as revising numerous details, these models are noted in particular for their completely redeveloped full LED headlamp unit and the new TFT dashboard, which enables the rider to be linked up to the motorcycle for the first time. Alongside this, the development of new HUSQVARNA models in the street segment was further advanced. The vehicles, which were presented during the EICMA fair in November 2016, polarize opinion in particular due to their clear design approaches focusing on the bare essentials. During the 2016 financial year, numerous R&D projects were taken forward at various stages from concept development to the start of series production and successfully completed.

Share & Corporate Governance

Technical innovations and the introduction of new products are largely responsible for competitive positioning at the WP Group. The expense for research and development in the WP Group stood at €4.5 million in the 2016 financial year (prior year: €4.4 million). The products of the WP Group are of a very demanding level of performance, which is the reason customers demand continuous development and advancement. A majority of the developments are made specific to customers, whereby development costs in the company are capitalized only to a very limited extent. In order to be able to continue to meet the high demands, the R&D and Factory Racing divisions were for strategic reasons incorporated into the KTM Group in 2016.

Technological leadership is one of the significant factors for success in the racing and high-performance sector, so research and development accordingly has a central role in the companies of the Pankl Group. Total expenses for the intensive research and development activities amounted to €13.2 million in the 2016 financial year (prior year: €12.6 million). Continuous improvement in efficiency is a top priority for Pankl. In the racing/high-performance segment, the elaboration of a new method of lateral forging allowed a reduction in energy consumption in this area throughout the entire process chain. The material plays an important role in the smooth use of the end products. Continuous further development of materials technology is therefore essential. For example, a new forging process was developed to achieve more uniform and sturdier aluminum wheel carrier blanks. One of the outstanding product innovations is the development of a motor sport bearing for super sports cars with aluminum wheel carriers, the only one of its kind in the world. The implementation of an aluminum connecting rod to achieve weight advantages is currently in its finalization phase; the first engine trials are planned for the beginning of 2017. New coatings for bearing insert, piston pins, screws and pistons have also been developed.

Collaborations with university (Montanuniversität Leoben, Graz University of Technology and TU Wien) as well as non-university research facilities are leading to optimal synergies in the development area to meet the industry's high demands. Continuous further technological development is also a crucial factor for success in aviation.

#### **Environmental Concerns**

#### Quality

The KTM Industries Group pursues consistent and sustainable improvement of its quality management system and all internal and external processes for manufacturing its products, as well as rapid reaction to market needs.

The KTM Group uses a process-oriented quality management system for all activities, from product idea to market analyses, design studies, design and development, cooperation with suppliers, the procurement of components for series production, parts production, the assembly of engine and vehicle, right through to packing and dispatch.

The high quality of the products is accomplished due to production-oriented design, the use of analytical and statistical methods of calculation, comprehensive checking and testing, compliance with relevant approval rules, a focus on process quality, communication and training measures at KTM and at the suppliers.

KTM was given certification by the auditors of TÜV Süd LG Österreich that it more than meets the requirements of EN ISO 9001:2008 and of the Kraftfahrbundesamt (KBA), the German federal authority for motor vehicles and transport.

The WP Group develops and produces components tailored in close collaboration at the agreed quality, cost and scheduling goals for its customers. Ongoing further development of products and process sequences is one of the WP Group's core competencies. Permanent expansion of our know-how and zero-error principle are aimed at securing and expanding our product and customer portfolio.

The development, production and distribution of high-quality products are a significant component of the **Pankl Group's** corporate mission statement. This maxim is ensured by complete quality assurance with regard to product quality and by monitoring of processes.

Registrations and certifications guarantee the highest product quality for the customer. Annual monitoring audits also ensure continuation of the certifications. In accordance with the requirements of the automotive and aviation industry, the Pankl Group has certifications pursuant to ISO 9001, ISO 14001, ISO/TS 16949, ISO 27001, ISO 31000, VDA 6.1 and AS/EN 9100.

#### **Environment and Sustainability**

Environmentally responsible dealings and sustainable management are also high priorities for the KTM Industries Group.

As a manufacturing company, **KTM** is aware of the responsibility it has vis-à-vis the environment. The motorcycle logistics system on reusable metal plates, which was specially developed by KTM and obviates the need for additional packing material, is regarded as an innovative example for the entire industry.

All new KTM offroad carburetors (EXC models) comply with the Euro IV standard, the European emissions standard for motorcycles. This standard applies not only to new, but also to existing vehicle types. Compliance with the new standard is made possible primarily by the use of fuel injection systems.

Strategic leadership, focusing on the development of key competencies, continuously improving work processes, working in partnership with employees and suppliers and maintaining a process-oriented quality management system allow KTM to create added value both for the company and for the shareholders. With an average workforce of 2,380 in Austria, KTM is one of the region's biggest employers.

KTM takes every opportunity to respond to the sustainability demands that any modern company endeavors to comply with. For instance, the factory and administrative buildings are constructed in a resource-conserving and energy-efficient manner, the cooling of test chambers and the toolshop is controlled using groundwater, and various materials used in the manufacturing of intermediate and finished products are sorted by type and said products are shipped in reusable containers.

The production company in Mattighofen largely sources its requirements from the local procurement market; KTM therefore plays an active role in adding and maintaining value at the regional level.

To protect limited natural resources, the **WP Group** aspires to use 100% of raw materials where possible and focuses on recycling aluminum waste. All existing regulations and directives relating to environmental law are met; necessary technical values are subject to ongoing review with the aim of continuous improvement. Investments are continuously made in new and modern production facilities to ensure cost-optimized, sustainable, environmentally and resource-friendly production.

Energy costs, measured as a proportion of revenue, amounted to 1.8% at the **Pankl Group** and are therefore at a similar level as in the prior year (2015: 1.9%). The Pankl Group did not have expenses in the prior financial year in connection with the acquisition of CO2 certificates and is also not recorded within the National Allocation Plan (NAP). Expansion of the Pankl Group's environmental management system with regard to the ISO 14001 standard was started in the 2014 financial year and has been continuously expanded since then.

#### **Social and Employee Concerns**

Share & Corporate Governance

#### **Employees**

Employee development in the Group is pleasing. A further 516 employees were taken on in the 2016 financial year, 428 of which in Austria. As of December 31, 2016 the Group employed 5,069 employees (prior year: 4,553 employees).

To achieve constant improvement in the area of health and safety, **KTM**, among other things, implements preventive measures regarding general workplace safety, fire protection and safety of machinery and organizes various seminars on health- and safety-related topics, health promotion in the workplace as well as measures for ensuring suitable workplaces (including lighting, height requirements, positioning of work equipment, use of tools or aids).

The employees of the **WP** are a significant component of the success of the company. Their identification with the concern and their commitment to its goals make a crucial contribution to the success of the company. Financial recognition of individual performance with modern remuneration models is as important to the WP Group as remunerating the overall performance of the staff with voluntary social benefits. The potential of employees is also demanded and fostered by, among other things, a high degree of personal responsibility. In addition to various ongoing training measures, the WP Group offers its managers needs-related personnel development programs to meet the growing requirements. The programs are intended not only to allow managers to hone their leadership skills, but also to develop personally, in order to manage the demands better and to improve their own effectiveness and efficiency.

Another focus of the 2016 financial year was the expansion of the fire protection training, which was expanded to 120 employees with practical exercises at the **Pankl** sites in Bruck an der Mur and Kapfenberg as part of a 4-year plan. In addition to the existing intranet platform, so-called Infopoints have been set up at the Austrian sites where employees can find information about work safety.

#### **Corporate Social Responsibility**

The **KTM Group** supports the spinal cord research foundation "Wings for Life" set up by Heinz Kinigadner in all marketing matters. "Wings for Life" is a non-profit organization aiming to promote and speed up research and medical-scientific progress towards finding a cure for paraplegia induced by spinal cord injuries.

The selection of social projects to receive support from the **Pankl Group** is carried out directly by the individual companies of the Pankl Group, since they know the local conditions and needs best. As was already the case in the prior year, Pankl paid particular attention again in 2016 to the health and safety of its employees. Making an important contribution to individual health, the offer of a medical check up and vaccinations was taken up by many employees. The focus of occupational health in the 2016 financial year was on skin protection in production. Workshops were held by our occupational health officer to increase employees' awareness of this topic and to prevent skin diseases. A skin protection day was also organized in 2016 at both Austrian sites in conjunction with AUVA accident insurance institution.

#### 6. Risk report

Regarding the risk report and the internal controlling and risk management system relating to the financial reporting process, please refer to the explanations in the notes to the consolidated financial statements (items 32 and 33) of KTM Industries AG.

### 7. Disclosures pursuant to section 243a (para. 1) of the Austrian Commercial Code (UGB)

- 1. The share capital amounts to €225,386,742. It is divided into 225,386,742 no-par value bearer shares with voting rights, where every ordinary share has an equal stake in the share capital. The shares grant the rights that are usually due to stockholders under the Austrian Stock Corporation Act. These include the right to payout of the dividend resolved upon at the Annual General Meeting as well as the right to vote at the Annual General Meeting. All the Company's shares are admitted for trading on the Vienna Stock Exchange. The Company's shares have also been listed on the SIX SWISS EXCHANGE (Zurich, Switzerland) since November 14, 2016.
- 2. The Executive Board is not aware of any restrictions in respect to voting rights or the transfer of shares.
- 3. As far as the Company is aware, the following had a direct or indirect equity holding of at least 10% in the share capital of KTM Industries AG as at December 31, 2016:

  Pierer Industrie AG: 74.89%
- 4. There are no shares with special control rights.
- 5. There is currently no employee participation scheme set up.
- 6. Above and beyond legally binding requirements, there are no additional provisions with respect to members of the Executive and Supervisory Boards.
- 7. Authorizations to issue or repurchase shares:
  - On March 7, 2014 the Executive Board of KTM Industries AG decided to make use of the authorization granted by the Company's ordinary Annual General Meeting of February 28, 2013 pursuant to section 65 para. 1 No. 4 and 8 AktG (Austrian Stock Corporation Act) (Acquisition of Treasury Shares and Sale of Acquired Treasury Shares). The Company published and launched a share buyback program in line with the authorization resolution in March 2014. The share buyback program was terminated on July 29, 2015. 71,038 treasury shares were bought back in the period March 13, 2014 through July 29, 2015. The Executive Board of KTM Industries AG passed a resolution on August 28, 2015 to sell on the Vienna Stock Exchange the 71,038 of treasury shares it had acquired. All 71,038 treasury shares were sold on the Vienna Stock Exchange in the period September 7, 2015 through December 11, 2016. KTM Industries AG therefore no longer had treasury shares as of the reporting date December 11, 2016.
- 8. Any agreements on the part of the Company which would take effect, change or cease to apply in the case of a change in the controlling interest in the Company as a result of a public takeover offer, or the effects thereof, will not be disclosed by the Company due to the fact that it would considerably harm the Company.
- 9. There are no compensation agreements between the Company and its Executive Board and Supervisory Board members or employees in the case there is a public takeover bid.

The development of KTM Industries AG depends on the development of subsidiaries integrated in the Group.

Share & Corporate Governance

The KTM Industries Group will in the future continue to focus on organic growth in its core areas, through further expansion of its market shares and global growth, while concentrating more intensively on the emerging markets. Within the Group divisions the continued focus is on the mutual utilization of synergy potentials and on the further development and broadening of cooperative projects.

Based on the current order situation, in its assessment the Management expects a continuing positive development of business performance in the 2017 financial year. As in recent years, markets will also develop differently across the different continents in the future. For that reason importance is attached to the continuous review and the critical evaluation of the market, productivity and cost situation. Thus, immediate measures will be implemented, in order to stabilize the intended earnings situation, if necessary.

Overall a positive outlook can be given for all business segments of the KTM Industries Group for the 2017 financial year.

For the **KTM Group** the general economic climate remains tough in the individual markets. Slight growth in the global motorcycle market is expected in 2017. With our new products, consistent implementation of our strategy and by focusing on commercial business development to expand the quantity and quality of our sales partners, we expect to continue to gain market shares.

2017 will see the commercial launch of new KTM models. The KTM Street models in the ADVENTURE series, which have already been presented at international motorcycle shows, and the new "DUKE" naked bike models will be launched on the market in 2017. Further growth in 2017 is also expected for the Husqvarna Motorcycles brand, as the range of products is being expanded to include street motorcycles. KTM has set itself the medium-term goal of increasing annual sales to 300,000. In 2017 KTM expects to see a further increase both in sales and in revenues.

The level of investment planned for 2017 remains high. The main areas of focus for investment cover in particular new series development projects as well as investments in infrastructure and expansion in the area of development. KTM is investing some €25 million at its Mattighofen site on expanding and extending its research and development center. The overall investment should be completed by the end of 2017. Investing in this expansion will create around 100 new jobs at the Mattighofen site for highly qualified employees. During 2017, work will also begin on extending the logistics center and expanding the quality assurance section at the main site in Mattighofen.

At the **WP Group** the order level in all areas of business is above that of the prior year. The primary goal in this year is the consolidation of the concern at the now increased revenue level and an improvement in the operating earnings margin. WP's consistent commitment to innovation and quality makes it ideally equipped for the future. The basis for further growth is provided by the combination of the successful OEM customers and our own strong distribution network. Despite the high pace of investment, the WP Group expects to be able to generate robust results in 2017.

The market conditions both in racing and in aerospace improved over the course of the 2016 financial year at the **Pankl Group**. The tangible productivity improvements in many areas, which in combination with the increased demand led to disproportional profit improvements, were particularly pleasing. At the start of the 2017 financial year, the order levels of the subsidiaries are above that of the prior year. Above all, the start up of the new high performance drivetrain plant in Kapfenberg, the largest investment in the corporation's history by far, will be of outstanding significance in 2017.

Because of the stable financial situation in all subsidiaries, with high equity ratios and financing with matching maturities, new market opportunities will arise for the companies of the KTM Industries Group in 2017.

Wels, March 10, 2017

The Executive Board of KTM Industries AG

Dipl.-Ing. Stefan Pierer, CEO

Mag. Friedrich Roithner, CFO

Ing. Alfred Hörtenhuber

Mag. Wolfgang Plasser

# CONSOLIDATED FINANCIAL STATEMENTS

Consolidated income statement	82
Consolidated statement of comprehensive income	83
Consolidated balance sheet	84
Consolidated statement of cash flows	86
Consolidated statement of changes in equity	88
Notes to the consolidated financial statements	90
Schedule of equity holdings	158
Segment reporting	163
Auditor's report	164
Statement of all legal representatives	169

# CONSOLIDATED INCOME STATEMENT for the 2016 financial year, KTM Industries AG (formerly CROSS Industries AG)

Consolidated income statement	Notes No.	2016	<b>2015</b> 1)
in EURk			
Revenue	6	1,342,962	1,223,570
Production costs of sales	7	-909,146	-844,123
Gross profit from sales		433,816	379,447
Selling and racing expenses	7	-169,546	-149,424
Research and development expenses	7	-39,745	-29,705
Administration expenses	7	-79,958	-69,127
Other operating expenses	10	-28,035	-22,164
Other operating income	11	5,392	3,825
Earnings from at-equity holdings	12	393	0
Result from operating activities		122,317	112,853
Interest income	13	2,744	1,525
Interest expenses	13	-19,505	-17,770
Earnings from at-equity holdings	12	0	-2,851
Other financial and investment income	13	3,391	-3,794
Result before taxes		108,947	89,963
Income tax	14	-19,935	-24,981
Profit or loss for the financial year		89,012	64,982
thereof owners of the parent company		52,080	30,009
thereof non-controlling shareholders		36,932	34,973
		0.00	
Undiluted (= diluted) earnings per share (EUR)	15	0.23	0.13

<sup>1)</sup> adjusted, see notes, item 5.

# CONSOLIDATED STATEMENT OF COMPREHENSIVE INCOME for the 2016 financial year, KTM Industries AG (formerly CROSS Industries AG)

Consolidated statement of comprehensive income	Notes No.	2016	2015
in EURk			
Profit or loss for the financial year		89,012	64,982
Items in the profit or loss that were reclassified or that can be reclassified afterwards			
Foreign currency translation re foreign subsidiaries		853	661
Foreign currency translation re investments accounted for using the equity method	19	11	-5
Foreign currency translation re net investments in foreign operations	25	-415	2,124
Deferred tax on foreign currency translation re net investments in foreign operations		-29	-90
Valuation of cash flow hedges	25	-4,156	5,931
Deferred tax on valuation of cash flow hedges		1,039	-1,483
		-2,697	7,138
Items that were not reclassified in the profit or loss			
Revaluation of net debt from defined benefit plans	30	-1,055	131
Tax effect		264	-32
		-791	99
Other net result after tax		-3,488	7,237
Total comprehensive income		85,524	72,219
thereof owners of the parent company		48,871	33,625
thereof non-controlling shareholders		36,653	38,594

# CONSOLIDATED BALANCE SHEET as at, December 31, 2016, KTM Industries AG (formerly CROSS Industries AG)

Consolidated balance sheet	Notes No.	12/31/2016	12/31/2015 <sup>1)</sup>
Assets:			
in EURk			
Non-current assets:			
Property, plant and equipment	16	303,217	274,456
Goodwill	17	117,732	117,724
Intangible assets	18	244,274	207,805
Investments accounted for using the equity method	19	6,312	3,968
Deferred tax assets	14	9,836	7,160
Receivables from affiliated companies		245	105
Other non-current assets	20	10,649	26,360
		692,265	637,578
Current assets:			
Inventories	21	251,986	242,678
Trade receivables	22	121,873	110,831
Receivables from affiliated companies		1,810	6,084
Receivables and other assets	22	63,870	35,262
Current tax assets	22	8,377	7,535
Cash and cash equivalents	23	251,578	135,124
Assets held for sale	24	0	855
		699,494	538,369
		1,391,759	1,175,947

<sup>1)</sup> adjusted, see notes, item 5.

Consolidated balance sheet	Notes No.	12/31/2016	12/31/2015 <sup>1)</sup>
Equity and liabilities:			
in TEUR			
Equity:			
Share capital	25	225,387	225,387
Capital reserves	25	9,949	9,798
Perpetual bond	25	60,000	0
Other reserves including retained earnings	25	-21,049	-38,516
Equity of the owners of the parent company		274,286	196,669
Non-controlling interests	25	180,651	189,947
		454,937	386,616
Non-current liabilities:			
Financial liabilities	26	425,475	465,224
Liabilities for employee benefits	30	23,536	20,905
Deferred tax liabilities	14	42,741	38,313
Other non-current liabilities	27	11,142	6,834
		502,894	531,276
Current liabilities:			
Financial liabilities	26	190,700	57,343
Trade payables		130,864	111,399
Liabilities to affiliated companies		1,859	2,158
Provisions	29	16,799	10,226
Current tax liabilities		707	1,643
Other current liabilities	27	92,999	75,286
		433,928	258,055
		1,391,759	1,175,947

<sup>1)</sup> adjusted, see notes, item 5.

# CONSOLIDATED STATEMENT OF CASH FLOWS as at, December 31, 2016, KTM Industries AG (formerly CROSS Industries AG)

Cons	solidated statement of cash flows	Notes No.	2016	2015
in EU	Rk			
Oner	rations			
	Profit or loss for the financial year		89,012	64,982
+ (-)	Interest expenses / interest income	13	16,761	16,245
+	Tax expenses	14	19,935	24,981
+	Depreciation/amortization of property, plant and equipment and intangible assets	16, 18	76,362	65,571
+ (-)	Addition (reversal) of long-term liabilities for employee benefits		1,136	1,256
(-) +	Profit (loss) from the sale of shareholdings in subsidiaries		-111	-1,211
(-) +	Profit (loss) from equity consolidation	12	-393	2,851
(-) +	Profit (loss) from the sale of fixed assets		-3,419	244
(-) +	Profit (loss) from the valuation of non-consolidated subsidiaries		-4,507	2,541
+ (-)	Other non-cash expenses (income)	31	2,526	-4,247
+	Interest received		2,373	1,538
-	Interest payments		-18,163	-16,256
-	Tax payments		-17,646	-14,066
+	Dividends received		116	250
	Gross cash flow		163,982	144,679
- (+)	Increase (decrease) in inventories		12,698	-20,827
- (+)	Increase (decrease) in trade receivables, advance payments, other current and non-current assets		-24,543	-17,943
+ (-)	Increase (decrease) in trade payables, advance payments, and other current and non-current liabilities		14,217	100
+ (-)	Increase (decrease) in tax liabilities, deferred tax liabilities and other provisions		1,453	855
	Increase (decrease) in the net current assets		3,825	-37,815
Cash	flow from operations		167,807	106,864

Consolidated statement of cash flows	Notes No.	2016	2015
in EURk			
Investing activity			
- Payments for the acquisition of intangible	16, 18	-166,379	-115,726
assets and property, plant and equipment			
- Payments for the acquisition of financial assets		-824	-192
<ul> <li>Receipts from the sale of intangible assets and property,</li> <li>plant and equipment</li> </ul>		6,216	2,054
+ Receipts from the disposal/repayment of financial assets		329	198
+ Dividends received		3,100	0
+ (-) Changes to the scope of consolidation		241	0
+ (-) Payments/receipts from other assets		-1,464	3,610
Cash flow from investing activity		-158,781	-110,056
Financing activity			
- Dividend payments to third parties		-17,950	-14,752
+ (-) Disposal/acquisition of treasury shares		252	36
+ (-) Disposal/acquisition of non-controlling interests		-48,794	-5,406
+ Taking out a bonded loan	26	119,540	0
+ Taking out a research loan		0	45,000
+ Taking out a perpetual bond	25	60,000	0
+ Inflows from taking out long-term, interest-bearing liabilities		51,900	105,408
- Repayment of perpetual bond		-1,010	-58,990
- Repurchase of own bonds		-19,143	0
Outflows from the repayment of long-term, interest-bearing liabilities		-46,890	-28,868
+ (-) Change in current financial liabilities		10,928	9,107
+ (-) Increase (decrease) from other financing activities		-1,639	-882
Cash flow from financing activity		107,194	50,653
Total cash flow		116,220	47,461
+ Opening balance of liquid funds within the Group		135,124	89,404
+ Effect of foreign currency fluctuations		234	-1,741
Closing balance of liquid funds within the Group	23	251,578	135,124

As at December 31, 2015

# CONSOLIDATED STATEMENT OF CHANGES IN EQUITY as at, December 31, 2016, KTM Industries AG (formerly CROSS Industries AG)

in EURk	Notes				Reserves including retained
	No.	Share capital	Capital reserves	Perpetual bond	earnings
As at January 1, 2016		225,387	9,798	0	-36,789
Total comprehensive income					
Period comprehensive income		0	0	0	52,080
Other comprehensive income	25	0	0	0	0
Total comprehensive income		0	0	0	52,080
Transactions with shareholders					
Dividends to third parties		0	0	0	-6,760
Acquisition/disposal of shares to subsidiaries	3.2	0	0	0	-24,236
Perpetual bond	25	0	0	60,000	0
Capital measures		0	0	0	-510
Disposal of treasury shares		0	151	0	0
As at December 31, 2016		225,387	9,949	60,000	-16,215
A4 January 4 2045		4 222	427.025	F0 007	44 405
As at January 1, 2015		1,332	137,825	58,987	11,425
Total comprehensive income					
Total comprehensive income Period comprehensive income	25	0	0	0	30,009
Total comprehensive income	25				
Total comprehensive income Period comprehensive income Other comprehensive income Total comprehensive income	25	0	0	0	30,009 0
Total comprehensive income Period comprehensive income Other comprehensive income Total comprehensive income Transactions with shareholders	25	0 0 0	0	0	30,009 0 <b>30,009</b>
Total comprehensive income Period comprehensive income Other comprehensive income Total comprehensive income Transactions with shareholders Dividends to third parties	25	0 0 <b>0</b>	0 0 0	0 0 <b>0</b>	30,009 0 <b>30,009</b> -5,313
Total comprehensive income Period comprehensive income Other comprehensive income Total comprehensive income  Transactions with shareholders Dividends to third parties Merger into BF HOLDING AG		0 0 0	0 0 0	0 0 <b>0</b>	30,009 0 <b>30,009</b> -5,313 -70,805
Total comprehensive income Period comprehensive income Other comprehensive income Total comprehensive income  Transactions with shareholders Dividends to third parties Merger into BF HOLDING AG Acquisition/disposal of shares to subsidiaries	25	0 0 <b>0</b> 0 224,055	0 0 0 -128,027	0 0 0	30,009 0 <b>30,009</b> -5,313
Total comprehensive income Period comprehensive income Other comprehensive income Total comprehensive income  Transactions with shareholders Dividends to third parties Merger into BF HOLDING AG		0 0 <b>0</b> 0 224,055	0 0 <b>0</b> 0 -128,027	0 0 <b>0</b>	30,009 0 <b>30,009</b> -5,313 -70,805

225,387

9,798

-36,789

225,387

Total consolidated	Interests of noncontrolling		Provision for	Foreign currency translation	IAS 19 provision for actuarial	Provision
equity	shareholders	Total	treasury shares	reserve	losses	as per IAS 39
386,616	189,947	196,669	-101	1,761	-3,401	14
89,012	36,932	52,080	 O	 0	 0	0
-3,488	-279	-3,209	0	-1,040	-567	-1,602
85,524	36,653	48,871	0	-1,040	-567	-1,602
 -17,950	 -11.190	-6,760	 0	 0	 0	 O
-58,995	-34,759	-24,236	 0	 0	0	0 0
60,000	-54,755	60,000	0 0	0	0	0
-510	0	-510	0 0	0	0	0
252	0	252	 101	0	0	0
454,937	180,651	274,286	0	721	-3,968	-1,588
370,928	166,601	204,327	0	605	-3,544	-2,303
64,982	34,973	30,009	0	0	0	0
7,237	3,621	3,616	0	1,156	143	2,317
72,219	38,594	33,625	0	1,156	143	2,317
-14,752	 -9,439	-5,313	0	0	0	0
23,709	-1,514	25,223	0	0	0	0
-5,406	-4,295	-1,111	0	0	0	0
-60,000	0	-60,000	0	0	0	0
-82	0	-82	-101	0	0	0
386,616	189,947	196,669	-101	1,761	-3,401	14

# NOTES TO THE CONSOLIDATED FINANCIAL STATEMENTS

for the 2016 financial year

Share & Corporate Governance

### I. Company

KTM Industries AG (formerly: CROSS Industries AG) has its registered office in 4600 Wels, Edisonstraße 1, and has been recorded in the commercial register at the Regional Court of Wels in its capacity as Commercial Court under file number FN 78112 x.

The KTM Industries Group is a leading European vehicle group with a strategic focus on niche areas of the global automotive sector. Its globally recognized brands KTM, Husqvarna Motorcycles, WP and Pankl make it a technology and market leader in its respective segments.

The company is part of the same group as Pierer Konzerngesellschaft mbH, Wels (ultimate parent company) and its affiliates, and is included within the consolidated financial statements of that group. These consolidated financial statements are filed with the Regional Court of Wels in its capacity as Commercial Court under file number FN 134766 k and are the consolidated financial statements for the largest scope of consolidation.

The following table shows the main fully consolidated subgroups and groups of companies, the interest held (taking direct and indirect interests into account), the voting rights held as well as the object of the company as of 12/31/2016:

#### KTM AG:

Share of the capital and voting rights as a %: 51.67

KTM Group engages in the development, production and distribution of motorized vehicles for recreational purposes (power sports), in particular under the KTM and Husqvarna brands, and holds equity interests in entities engaging in the development, production and distribution of such equipment. As of 12/31/2016, the KTM Group includes 42 subsidiaries, located in Austria, the United States, Japan, South Africa, Mexico and India and in various other countries of Europe and Asia, which are included within the consolidated financial statements. Furthermore, the KTM Group has equity holdings inter alia in general importers that are based in important distribution markets (New Zealand and Dubai) as well as in various flagship stores in Austria and Germany.

Major sales markets include the USA, Germany, France, Australia, the UK, Italy, Spain, Canada, Austria, Sweden and other European countries.

#### WP AG:

Share of the capital and voting rights as a %: 88.26

The WP Group operates in the motorcycle supplier segment. The WP Group develops, produces and distributes, at its headquarters in Munderfing, Austria, suspension elements, frames, radiators and exhaust systems.

#### Pankl Racing Systems AG:

Share of the capital and voting rights as a %: 94.53

The Pankl-Group is a global leader in the production of mechanical systems in the high tech sector for dynamic components in the global niche markets of the racing, luxury car and aerospace industries. In order to be able to react more effectively to the challenges of these markets, Pankl places particular importance on, above all, technology development but also product improvement and testing. Through broad diversification in its sites, Pankl is able to serve its customers optimally using its global network of companies. The sites are spread across Austria, Germany, the UK, Slovakia, Japan and the USA.

### II. Principles of financial reporting and accounting policies

#### 1. Principles of financial reporting

The consolidated financial statements as of 12/31/2015 and 12/31/2016 were prepared in accordance with the International Financial Reporting Standards (IFRS) issued by the International Accounting Standards Board (IASB) and in accordance with the interpretations of the International Financial Reporting Interpretations Committee (IFRIC), insofar as they are applied in the European Union. The additional requirements stipulated by sec. 245a para. 1 of the Austrian Commercial Code (UGB) were also met in this context.

#### Changes in accounting rules

The IASB has passed the following amendments to existing IFRSs and several new IFRSs and IFRICs that have already been endorsed by the European Commission and are therefore to be mandatorily applied as from 1/1/2016:

- Amendments to IFRS 10, IFRS 12 and IAS 28: Investment Entities: Applying the Consolidation Exception
- Amendments to IFRS 11: Accounting for Acquisitions of Interests in Joint Operations
- Amendments to IAS 1: Disclosure Initiative
- Amendments to IAS 16 and IAS 38: Clarification of Acceptable Methods of Depreciation and Amortization
- Amendments to IAS 16 and IAS 41: Agriculture: Bearer Plants
- Amendments to IAS 19: Defined Benefit Plans: Employee Contributions
- Amendments to IAS 27: Equity Method in Separate Financial Statements
- Annual Improvements to IFRS 2010 2012: Amendments to IFRS 2, IFRS 3, IFRS 8, IFRS 13, IAS 16, IAS 24 and IAS 38
- Annual Improvements to IFRS 2012 2014: Amendments and Clarifications for IFRS 5, IFRS 7, IAS 19, IAS 34

The first-time adoption of the above IFRSs did not lead to any material changes compared to the prior year. They did not result in any changes to the accounting policies.

#### Future amendments to financial reporting provisions

The IASB and the IFRIC have passed further standards and interpretations, application of which was not mandatory during the 2016 financial year and/or which have not yet been adopted by the European Commission. These are the following standards and interpretations:

	IASB date of		EU date
Standard/amendment	application	<b>Endorsed by EU?</b>	of application
New standards and interpretations			
IFRS 15 Revenue from Contracts with Customers	1/1/2018	Yes	1/1/2018
IFRS 9 Financial Instruments	1/1/2018	Yes	1/1/2018
IFRS 16 Leasing	1/1/2019	No	

Share & Corporate Governance

Standard/amendment	IASB date of application	Endorsed by EU?	EU date of application
Amended standards and interpretations			
IFRS 14: Regulatory Deferral Accounts	1/1/2016	No	
Amendments to IFRS 2: Classification and Measurement of Share-based Payment Transactions	1/1/2018	No	
Amendments to IFRS 4: Amended by the application of IFRS 9 Financial Instruments with IFRS 4 Insurance Contracts	1/1/2018	No	
Amendments to IFRS 10 and IAS 28: Sale or Contribution of Assets between an Investor and its Associate or Joint Venture	Postponed indefi- nitely	No	
Amendments to IFRS 15: Clarification of IFRS 15 Revenue from Contracts with Customers	1/1/2018	No	
Amendments to IAS 7: Amended by Disclosure Initiative	1/1/2017	No	
Amendments to IAS 12: Amended by Recognition of Deferred Tax Assets for Unrealized Losses	1/1/2017	No	
Amendments to IAS 40: Amended by Transfers of Investment Property	1/1/2018	No	
IFRIC 22: Foreign Currency Transactions and Advance Consideration	1/1/2018	No	
Annual Improvements to IFRS 2014 -2016: Amendments to IFRS 12	1/1/2017	No	
Annual Improvements to IFRS 2014 -2016: Amendments to IFRS 1 and IAS 28	1/1/2018	No	

The standards with material effects on the KTM Industries Group are explained briefly below:

IFRS 15 defines when and at what amount revenues should be recognized. In addition, preparers of financial statements must provide recipients of financial statements with more informative and more relevant details than before. The standard provides a single, principles-based, five-stage model to be applied to all contracts with customers. First-time application will lead to adjustments in internal processes and documentation, as well as to additional disclosures in the Notes. In addition, particularly in the case of customer specific, single item production, revenue may have to be recorded earlier than before and/or certain parts of contracts with customers may have to be assessed as separate performance obligations.

IFRS 16 governs the recognition, measurement and disclosure of leases in the financial statements and notes. The standard specifies a single accounting treatment for lessees. This model requires the lessee to record all assets and liabilities under lease arrangements in the balance sheet except where the lease is for a term of 12 months or less or the asset is of low value (in which cases application is optional). Lessors must continue to discriminate between finance leases and operating leases in their financial statements. The effects on the KTM Industries Group consolidated financial statements are being investigated. It is expected that the recognition of leases in the balance sheet will lead to an increase in the carrying amounts of property, plant and equipment and of financial liabilities.

In June 2014 the IASB published IFRS 9 Financial Instruments, which amends the provisions governing the recognition and measurement of financial assets, the impairment provisions, and the provisions on hedge accounting. The effects of IFRS 9 on the KTM Industries Group are still being investigated. The KTM Industries Group will be affected in particular by the new impairment provisions, the recognition of expected losses and the simplifications of hedge accounting. No material changes are expected as regards classification and measurement of financial instruments.

Other amended standards and interpretations are either irrelevant to the KTM Industries Group or have no material impact. An early application of standards that are not yet mandatory is not planned.

#### 2. Basis of preparation

The financial reporting of the entities included within the consolidated financial statements is based on uniform financial reporting rules. These rules were applied by all consolidated entities. The consolidated entities prepared their annual financial statements as at the consolidated balance sheet reporting date of 12/31.

The figures in the consolidated financial statements are reported in the functional currency of the parent company, the euro. Unless specifically indicated, all amounts are rounded to the nearest 1,000 euros (EURk), which may give rise to rounding differences.

The financial year of KTM Industries AG covers the period from 1/1 to 12/31/2016. On 3/21/2017 (previous year: 3/16/2016), the Executive Board approves the consolidated financial statements for review by the Supervisory Board, for submission to the Annual General Meeting and for subsequent publication. Within the scope of the review it is required to perform, the Supervisory Board may require changes to be made to the consolidated financial statements.

#### 3. Scope of consolidation

The scope of consolidation is based on the application of the standards IFRS 10 and IFRS 11. All principal subsidiaries are fully consolidated in the consolidated financial statements in addition to KTM Industries AG. Subsidiaries are companies controlled by the group. The group controls a company if it is exposed to, or has rights to, variable returns from its involvement in the entity and has the ability to influence these returns by means of its power over the company. The financial statements of subsidiaries are included in the consolidated financial statements from the moment control begins until the moment control ends.

A materiality threshold was set in the group to determine the scope of consolidation. Companies whose business is dormant or of low volume and that are insignificant for the presentation of a true and fair view of the net assets, financial position and earnings position are not consolidated but are reported as other non current assets and measured at amortized cost or written down for impairment. The impact on the assets and equity of those companies comes to less than 1.20% of the consolidated total.

An associate is an entity over which the group has significant influence. Significant influence is the power to participate in the financial and operating policy decisions of the investee entity but is not control or joint control of the policy-making processes. The results, assets, and liabilities of associates are consolidated in these financial statements using the equity method. Under the equity method, investments in associates are included in the consolidated balance sheet at cost, adjusted for changes in the group's share of the profit or loss and other income of the associate after the acquisition date.

The entities included in the consolidated financial statements are specified in the schedule of equity holdings as of 12/31/2016 on page 158ff to the notes to the consolidated financial statements.

#### 3.1. Changes in the Scope of Consolidation

The number of entities in the scope of consolidation changed as follows in the 2016 financial year:

	Fully consolidated Companies	at-equity Companies
As of 12/31/2015	62	5
Additions to the scope of consolidation	5	2
Eliminations from the scope of consolidation	0	-2
Eliminations due to mergers	-1	0
Eliminations due to liquidation	-3	0
As of 12/31/2016	63	5
Foreign companies	40	3

KTM Industries AG - as the parent company of the KTM Industries Group - was not taken into account in this list.

#### Changes in the fully consolidated entities:

As at 12/31/2015, KTM AG has a 10 % equity holding in Oberbank Mattigtal Immobilienleasing GmbH, Linz. Under a sale-and-purchase agreement dated 9/16/2016, KTM Immobilien GmbH acquired an additional 83.63 % of the shares of Oberbank Mattigtal Immobilienleasing GmbH, Linz. The holding thus rose from 10 % to 93.63 %. Oberbank Mattigtal Immobilienleasing GmbH was the owner of the KTM logistics center in Munderfing, which it leased to the KTM Group under a finance lease. As a result of the company's acquisition, the finance lease was canceled ahead of term (see Note 34.1). At the extraordinary general meeting held on 9/16/2016, Oberbank Mattigtal Immobilienleasing GmbH, Linz, resolved to change its name to KTM Logistikzentrum GmbH and to transfer its registered office to Mattighofen. The initial consolidation of KTM Logistikzentrum GmbH took place as from 9/16/2016.

The following assets and liabilities were absorbed into the group:

Net cash inflow on acquisition	138
Cash taken over	4,883
Purchase price	4,745
Difference (debit item)	242
Non-controlling interests	-287
Other current liabilities (financial)	-4,854
Other current liabilities	-161
Liabilities owed to credit institutions	-21,147
Cash and other current assets	4,884
Fixed assets	26,068
in EURk	

The difference (debit item) of EUR 242k arising on initial consolidation was recognized as an expense.

WP Performance Sports GmbH, Munderfing, and KTM Sportmotorcycle MEA DMCC, Dubai, were established in 2016 and were thus included in the scope of consolidation for the first time. The initial consolidation of both companies took place as from 12/1/2016.

The proceedings pending before a German arbitration tribunal in relation to warranty claims arising from the sale of the Peguform Group in 2012 were decided entirely in favor of PF Beteiligungsverwaltungs GmbH, a wholly owned subsidiary of KTM Industries AG, in February 2017. The KTM Industries Group is now entitled to the entire residual purchase price of approximately € 20.3 million. In 2014 and 2015, PF Beteiligungsverwaltungs GmbH was not fully consolidated because of immateriality; the equity value reflected the carrying value of the holding in previous years (12/31/2015: EUR 13,501k). The provision made on the basis of the arbitration proceedings was entered as deferred income in PF Beteiligungsverwaltungs GmbH as at 12/31/2016. Having regard to this case, and on account of materiality considerations, the company was included within the consolidated financial statements once again as of 12/31/2016. The difference (credit item) of EUR 4,572k that arose in the context of the initial consolidation represents a reversal of previously recorded impairments and was therefore recognized as income in the financial result.

The following assets and liabilities were absorbed into the group:

Cash taken over	79
Book value of investment	13,501
Negative difference	-4,572
Other current liabilities	-141
Trade payables	-234
Receivables from affiliated companies	-1,959
Cash and other current assets	89
Purchase price claim from sale of Peguform Group	20,318
in EURk	

In the course of the restructuring of the US subsidiaries within the Pankl-Group, CP CARRILLO, LLC was transformed into CP CARRILLO, Inc. in the financial years 2016. In addition, Carrillo Acquisitions, Inc., Performance Equipment Company, LLC and Pankl Engine Systems, Inc. were liquidated. In the course of the liquidation, the assets were transferred to CP CARRILLO, Inc. The headquarters of Pankl Holdings, Inc. were moved from the US State of Nevada to California.

On May 2, 2016, Pankl Aerospace Systems Europe GmbH acquired S Beschichtungstechnik GmbH in its entirety. This company was merged with Pankl Aerospace Systems Europe GmbH with retroactive effect from January 1, 2016.

#### Changes in entities accounted for at equity:

Share & Corporate Governance

In 2016, the KTM Group acquired a 34 % holding in KTM Asia Motorcycle Manufacturing Inc., Philippines. In the consolidated financial statements, the company is recognized as an investment accounted for using the equity method. In the 2016 financial year, Mattighofen Museums Immobilien GmbH was also consolidated "at equity" for the first time.

Both disposals of the companies accounted for "at equity" relate to entities of the Wethje Group, in which KTM Industries AG holds approximately 18.0% of the shares as at December 31, 2016 (December 31, 2015: 49.0%).

#### Other changes:

In March 2016, a 26 % holding was acquired in Cero Design Studio S.L., the registered office of which is in Barcelona, Spain. The shares are recognized at cost of acquisition.

#### 3.2 Transactions with non-controlling interests

The effects of the transactions with non controlling interests and the change in the proportion of the equity attributable to the shareholders during the financial year are as follows:

	12/31/2016	12/31/2015
in EURk		
Carrying amount acquired (-) or disposed of (+) for non-controlling interests	34,759	4,295
Purchase price received from (+) or paid (-) to non-controlling shareholders	-58,995	-5,406
Difference recorded in equity	-24,236	-1,111

In the 2016 financial year, KTM Industries AG increased its share in KTM AG from 51.28% to 51.67% and in Pankl Racing Systems AG from 55.85% to 94.53%. KTM Industries AG decreased its share in WP AG from 89.48% to 88.26% (directly and indirectly).

Furthermore, Pankl Racing Systems AG increased its share in CP-CARRILLO, Inc. from 70.00% to 100.00%.

#### 4. Consolidation methods

Equity consolidation: The initial consolidation is performed using the acquisition method in accordance with IFRS 3. This means that at the acquisition date, i.e. the date when the power to exercise control is obtained, the remeasured identifiable assets and liabilities of the acquired business entity are compared with the consideration paid and, if applicable, with the amount reported for the non controlling interests and the fair value of the interests already held at the acquisition date. Any positive balance is capitalized as goodwill; any negative balance is recognized as an income item ("Gain on a bargain purchase") in the consolidated income statement after reassessing the values reported. Any acquisition related costs are recognized as an expense. Unless otherwise stated, the amount for the non controlling interests is recognized with the pro rata net assets of the acquired company without goodwill.

Transactions with owners of non controlling interests that do not result in a loss of control are recognized directly, and exclusively, in equity without any restatements of the assets and liabilities of the company or its goodwill.

In the consolidation of income and expenses, intragroup revenue and other income were set off against material and other operating expenses. Thus, the consolidated income statement only discloses external revenue.

All payables, receivables and loans of the entities included within the consolidated financial statements are consolidated in the debt consolidation.

Interim results from intragroup sales of inventories and fixed assets were eliminated.

**Deferred taxes** from consolidation are recognized in the consolidation procedures that impact profit or loss.

**Shares of non controlling shareholders** in equity are listed separately within equity. Shares of non controlling shareholders are regrouped into liabilities if sell out rights apply.

Shares in associated companies are recognized using the **equity method**. Under this method, changes in the group's portion of the net assets of the associate after the acquisition are recognized. If the share of the loss attributable to the group exceeds the equity holding in an associate, the book value of that equity holding (including long term investments) is written off completely, and further losses are only recognized if the group is obliged to make a payment or has already made one. The financial statements of the associates are prepared in accordance with IFRS or reconciled with IFRS in all material aspects. The goodwill of an associate is included in the book value of the shareholding and is not amortized.

IFRS 3 does not apply to common control transactions. According to IAS 8.10, an accounting policy that results in a presentation that is reliable, economically viable and relevant to the decision making process has to be developed in such cases. The decision as to whether hidden reserves are to be disclosed when allocating a purchase price, or all assets and liabilities are to be taken over at their respective book values, is taken anew in every application case.

**Currency translation:** The group currency is the euro. Subsidiaries located outside the eurozone are regarded as entities that are economically independent. In line with the concept of the functional currency, the assets and liabilities shown in the separate financial statements of these entities, including any reported goodwill and any valuation adjustments resulting from initial consolidation, are translated at the mid rate valid on the reporting date and items in the consolidated income statement are translated using the weighted average exchange rate for the financial year. Any foreign exchange gains or losses resulting from such currency translation are recognized in other comprehensive income in the statement of comprehensive income, with no impact on the income statement.

In the separate financial statements of the consolidated entities, any transactions made in foreign currency are posted at the exchange rate valid on the transaction date. Foreign currency items on the reporting date are translated at the closing rate. All foreign exchange differences are recognized in the separate financial statements as expenses or income in the period in which they arise.

Movements in the exchange rates used for translating currencies material to the consolidated financial statements were as follows:

	Closing	Closing rate		rate	
	12/31/2016	12/31/2016 12/31/2015		2015	
US dollar	1.0541	1.0887	1.1066	1.1096	
UK pound sterling	0.8562	0.7340	0.8189	0.7260	
Swiss franc	1.0739	1.0835	1.0902	1.0676	
Japanese yen	123.4000	131.0700	120.3138	134.2865	
South African rand	14.4570	16.9530	16.2772	14.1528	
Mexican peso	21.7719	18.9145	20.6550	17.5995	
Chinese renminbi	7.3202	7.0608	7.3496	6.9730	

Share & Corporate Governance

**Consolidated financial statements** 

#### 5. Accounting policies

The financial reporting of the entities included in the consolidated financial statements is based on uniform accounting policies. These policies are identical to those of the financial year 2015, with the exception of the the standards mandatorily applied for the first time and the government grant accounting. Until the 2015 financial year, government grants related to assets were presented in the balance sheet by setting up the grant as deferred income. In the 2016 financial year, these grants were deducted from the carrying amount of the asset. The balance sheet items "Property, plant and equipment" and "Other non current liabilities" were adjusted in the amount of EUR -1,637k. An adjustment has been made to the previous year's figures.

The consolidated balance sheet is divided between non current and current assets and liabilities. The consolidated income statement is subdivided according to the cost of sales method. The consolidated statement of cash flows is drawn up according to the indirect method.

All current assets and liabilities will in principle be realized or discharged within a period of twelve months of the reporting date or within one operating cycle, as the case may be. All other assets and liabilities will in principle be realized or discharged outside this period of time.

To increase the utility of the consolidated financial statements, some individual items and presentations have been reclassified as of 12/31/2016. Additionally, the Notes have been partly reordered and disclosures in the Notes have been adapted and/or enhanced.

- In the income statement, the share of the profit of associates accounted for using the equity method has been disclosed for the first time in the result from operating activities, as it relates to holdings that are integrated into the operating activities of the KTM Industries Group as material suppliers or customers (Kiska GmbH, KTM New Zealand Ltd.). No adjustment has been made to the previous year's figures on grounds of immateriality (EUR 133k).
- As from the 2016 financial year, research expenses are disclosed exclusively in the item "Research and development expenses" in the income statement. The previous year's figures have been adjusted accordingly. The adjustments had no impact on the operating result; there were merely reclassifications within individual expense items in the income statement. The R&D expenses of the previous year increased by € 12.6 million.
- A new balance sheet item, "Current tax assets", has been added and the previous year's figures have been adjusted accordingly.

#### **Consolidated income statement**

The consolidated income statement is subdivided according to the **cost of sales method**.

Revenues, minus cash discounts, customer bonuses, and rebates, are recognized upon the passing of the risk as per the terms of the transaction (Incoterms) or, as the case may be, at the time when performance was rendered.

Other operating income is realized when economic benefit is likely to arise from the underlying contract and a reliable determination of the income has been made.

In the income statement, the share of the profit or loss of associates accounted for using the equity method has been disclosed as a separate line item in the result from operating activities. All of the associates accounted for using the equity method are holdings that are integrated into the operating activities of the KTM Industries Group as material suppliers or customers.

**Interest income** is realized pro rata temporis taking into account the effective yield.

**Dividend income** is recognized when the right to dividend payment arises.

#### **Consolidated balance sheet**

**Property, plant and equipment** are recognized at cost less depreciation. Depreciation is determined by the straight line method and is based on the following expected useful lives:

	Usetul lite
	in years
Buildings	10 - 50
Technical plant and machinery	2 - 25
Fixtures and fittings, tools and equipment	2 - 10

The production costs of self constructed property, plant and equipment represent the direct costs, including an allocation of production overheads (indirect materials and indirect labor). Financing costs resulting from the direct attribution of borrowings and/or from the application of an average capitalization rate to the expenses incurred are capitalized pursuant to IAS 23.

Impairment loss is recognized when the expected discounted future earnings (future cash flows) fall short of the current carrying amounts.

The KTM Industries Group determines whether a property is regarded as an **investment property** for the purposes of IAS 40 on the basis of the following criteria. In accordance with IAS 40.5, an investment property is a property which KTM Industries owns or leases under a finance lease to earn rentals or for capital appreciation or both. This definition excludes property held for use in the production or supply of goods or services or for administrative purposes and property held for sale in the ordinary course of business or in the process of construction or development for such sale.

Property, plant and equipment financed via leasing contracts in which the material opportunities and risks devolve to the lessee is recognized as a finance lease. Such assets are recognized at the lower of the fair value or the present value of the future expected minimum lease payments. Depreciation is charged on a straight line basis over the useful economic life, or over the term of the lease if shorter. Lease payments are divided into interest and redemption components. They are reported under property, plant and equipment; the corresponding payment obligations are reported under financial liabilities. The interest component of lease obligations is recognized directly in the consolidated income statement.

**Goodwill** is not amortized but subjected to an annual impairment test and a corresponding write down is accounted for in profit and loss where required.

When carrying out impairment tests, goodwill is allocated to "cash generating units". The impairment loss of the "cash generating units" is calculated by comparing the hitherto carrying amount (including allocated goodwill) and the higher of fair value less costs of disposal and value in use. If the fair value less costs of disposal falls below the carrying amount, value adjustments in the amount of the difference must be made to the goodwill. Any further need for a write down is allocated to the other assets in the cash generating unit in proportion to their carrying amount.

The cash flows used in the impairment test are based on the most recent planning figures approved by the Supervisory Board. The planning usually entails a planning horizon of three to five years. Beyond the detailed planning horizon, cash flows for the fifth detailed planning period are used as the basis for calculating a perpetuity value. The assumption is made that the business will be a going concern and no growth discount is applied. Medium term planning is based on internal assumptions concerning the future development of sales, prices, and costs, the future opening up of new markets and the composition of the product mix. The assumptions are based mainly on the wealth of experience gained over many years and management assessments.

The value in use, which represents the present value of the expected future cash flows before tax, was used to conduct the impairment test. The determination of the discount rate (WACC) takes place on the basis of externally available capital market data.

Share & Corporate Governance

	12/31/2016	12/31/2015
KTM Group	10.4%	10.1%
Pankl Group	9.0%	9.8%
WP Group	10.5%	10.1%

The values in use calculated are checked for plausibility using the multiples method and scenarios are computed regarding the discount rate and budgeted future EBIT. A sensitivity analysis shows that, all other things being equal, an increase in the discount rate before tax by 1% would lead to a value adjustment in the amount of € 0.0 million (previous year: € 4.6 million), and a decrease in EBIT by 10% would lead to a value adjustment in the amount of € 0.0 million (previous year: € 5.1 million).

Intangible assets are capitalized at cost and measured at cost less amortization. Depreciation is determined by the straight line method and is based on the following expected useful lives:

	Useful life
	in years
Software	2 - 5
Intangible assets generated internally	5
Other intangible assets	2 - 15

For intangible assets generated internally, the production period is subdivided into research, development and model update phases. Costs incurred during the research and model update phases are immediately recognized in profit or loss. Expenditure incurred during the development phase is capitalized as an intangible asset if the developed product or process meets certain requirements confirming the future benefit of such expenditure, i.e. primarily if technical feasibility and marketability have been achieved. Intangible assets generated internally are measured at cost less amortization and impairments. Amortization is charged using the straight line method on the basis of a useful life of five years. The amortization of capitalized development costs that are clearly attributable to projects starts upon the commencement of series production.

Intangible assets of indeterminate useful life, such as the "KTM" brand (recognized at a value of EUR 61,103k in the course of the initial purchase price allocation), are not amortized but are instead subjected to an annual impairment test. Any necessary impairment is charged to profit or loss. The Executive Board assumes an indeterminate useful life for the "KTM" brand because the rights are not subject to any restrictions as to time, in law or by contract in the relevant markets and because the sustained public awareness of the brand indicates that there has been no loss of economic value. The KTM brand is attributed to the "KTM" cash generating unit.

Brand measurement is based on fair value less costs of disposal. Measurement is performed in accordance with the relief from royalty approach. The royalty rate of 1.5 % of revenue which forms the basis for measurement has been derived from comparable publicly available license agreements. The impairment test as at 12/31/2016 was performed analogously to the goodwill impairment test on the basis of the current five year planning figures. The asset specific cost of capital of 12.5 % (prior year: 12.1 %) was taken as the discounting rate. This was made up of the Group pre tax WACC of 9.5 % (prior year: 9.1 %) plus a risk premium for the brand of 3.0 % (prior year: 3.0 %). The risk premium was derived on the basis of the WACC-to-WARA concept.

The parameters that are material to the measurement of the "KTM" brand are the discount rate, royalty and budgeted revenues. Sensitivity analysis for these parameters indicates, as in the prior year, that no plausible change in the material assumptions could cause the carrying amount to exceed the recoverable amount.

**Deferred tax items** are included to account for future tax effects expected to result from business transactions that have already been recorded either in the consolidated financial statements or in the tax accounts of the KTM Group (temporary differences). Deferred tax assets relating to tax loss carryforwards are recognized taking into account their timely realizability. Deferred tax assets and deferred tax liabilities are reported on a net basis if they are subject to the same tax jurisdiction. Deferred tax items for differences between the tax base of fully consolidated interests or interests measured at equity and the corresponding consolidated equity are recognized only if realization is probable within the foreseeable future. The calculation is based on the income tax rate customary in the relevant country at the time when the difference in value is expected to reverse.

#### Financial instruments

Purchases and sales of all financial instruments are recognized as at the settlement date..

#### **Primary financial instruments**

Financial assets held for trading are measured at their market price, and changes in the measurement are recognized in profit or loss.

**Held to maturity investments** are measured at amortized cost using the effective interest method.

Other financial assets (financial assets available for sale) are measured at their fair value on the reporting date. As a matter of principle, the stock exchange prices valid as of the reporting date are recognized as the fair value; changes in the measurement are recognized in other comprehensive income, provided such changes are material. Other non current financial assets include equity instruments that are not quoted in an active market and whose fair value cannot be reliably measured. These are accounted for at cost less impairment.

Impairment losses are recognized for financial assets if there is objective evidence. Such objective evidence includes, for instance, financial difficulties, insolvency, breach of contract or considerable delay in payment by the obligor or issuer. In the case of an investment in an equity instrument, a significant or prolonged decline in the fair value below its cost is objective evidence of impairment. The group regards a decline of 20 % as significant and a period of nine months as prolonged.

**Cash and cash equivalents** include cash on hand and in banks, checks and time deposits with a fixed term of not more than three months (calculated from date of acquisition) and are measured at the fair value they have as of the reporting date.

**Receivables and other assets** are measured at fair value upon initial recognition and at amortized cost in subsequent periods. Foreign currency receivables are translated at the exchange rate on the reporting date, less any impairment charges required on account of identifiable risks. Financial receivables are classified as "Loans and receivables" and measured at amortized cost.

Individual allowances are only made against financial assets if they are regarded as uncollectable or partly uncollectable. Signs that an individual allowance is required are financial difficulties, insolvency, breach of contract or considerable delay in payment on the part of the customer. The individual allowances consist of numerous separate items, none of which is material if considered on its own. Financial assets are only derecognized directly if the contractual rights to receive payment from the financial assets cease to exist (in particular in the case of insolvency). If, in a subsequent period, the amount of the impairment loss decreases and the decrease can be related objectively to an event occurring after the impairment was recognized, the previously recognized allowance is reversed either directly or by adjusting the allowance account.

**Financial liabilities** are measured at amortized cost. Financial liabilities are classified as "Financial Liabilities at Amortized Cost". Any difference between the amount received and the amount repayable is apportioned over the period to maturity using the effective interest method and recognized in the financial result. Issuing costs incurred in connection with bonds are recognized as an expense over the time to maturity. Liabilities denominated in foreign currencies are translated at the closing rate.

KTM AG has entered into a supplier finance program (a revolving facility for the financing of trade payables) with an Austrian credit institution. Under this program, the credit institution offers suppliers the option to have their accounts receivable from KTM AG discounted at the credit institution and paid out in advance of the due date. KTM AG settles the liability on the due date by paying the invoiced amount to the credit institution.

In addition to non group suppliers, the two group companies WP AG and Pankl Racing Systems AG have also entered into such a program with KTM AG. The program has been reviewed for compliance with civil law and with the stipulations of IAS 39. While trade payables continue to exist at subgroup level, no exchange of services took place from KTM Industries Group's point of view; it merely made use of external financing, which is reported under current financial liabilities. As of 12/31/2016, the liabilities from this program amount to a total of  $\mathfrak E$  64,949k (prior year:  $\mathfrak E$  34,338k), of which, as of 12/31/2016 in the KTM Industries Group, the dealings between the group companies in the amount of  $\mathfrak E$  47,527k (prior year:  $\mathfrak E$  34,338k) are presented as current financial liabilities.

#### **Derivative financial instruments and hedges**

Share & Corporate Governance

The group essentially enters into derivative financial instruments (forward currency transactions and interest rate swaps) to hedge foreign currency and interest rate risk. The aim of using derivative financial instruments is to offset fluctuations in cash flows from future transactions. Expected revenues and material procurement in foreign currencies serve as the basis for planning future cash flows.

In accordance with IAS 39, derivatives are generally measured at market value. The KTM Industries Group applies the rules for cash flow hedge accounting defined by IAS 39 to these derivative financial instruments. Fair value hedge accounting is not applied within the KTM Industries Group.

A cash flow hedge is present if variable cash flows from recognized assets and/or liabilities or forecast business transactions that are subject to a market price risk are being hedged. If the requirements for a cash flow hedge are met, the effective portion of the change in the market value of hedging instruments must be recognized directly in consolidated equity. However, it is not recognized in profit or loss until the hedged transaction occurs. Where foreign currency hedges are used in the KTM Industries Group, subsequent changes in the market value of the derivatives are recognized in profit or loss. Thereafter the change in the market value is compared with the value of the foreign currency trade payables or receivables as translated at the closing rate. Any changes in earnings that are caused by the ineffectiveness of the derivative financial instruments are recognized in the consolidated income statement.

The application of hedge accounting requires certain conditions to be met. The hedging relationships must be documented and the effectiveness of the hedge, as determined by regular periodic measurements, must lie between 80 % and 125 %. Effectiveness tests are conducted in order to demonstrate that unrealized losses and unrealized gains are effectively offset.

To measure the effectiveness of a currency hedge, the hedged items and the hedging transactions are grouped together in so called maturity bands according to the hedged risk. The maturity bands should not cover more than one quarter year. The hedging relationship is tested prospectively by comparing the material conditions (maturity, etc.) of the hedged item and the hedging transaction. Hedge effectiveness is measured retrospectively using the dollar offset approach. This involves comparing and assessing the changes in the fair value of the hedged item and the changes in the fair value of the hedging transaction.

In the case of interest rate hedges, prospective effectiveness is measured using a sensitivity analysis, and retrospective effectiveness testing is performed using the dollar offset approach.

Hedging transactions that do not meet the criteria for hedging instruments within the meaning of IAS 39 are deemed to be **trading transactions** and are assigned to the category "at fair value through profit or loss" (held for trading). Changes in their market value are recognized in their full amount in profit or loss in the current period and shown in the financial result.

Derivatives are measured at fair value. The fair value is the market value and is determined using accepted methods of financial mathematics. This determination is based on the market data (interest rate, exchange rate, etc.) prevailing on the reporting date. The forward rate applicable on the reporting date is used for measuring forward currency transactions. In the case of positive market values,

the credit rating of the counterparty is included in the measurement by means of a credit value adjustment (CVA). In the case of negative market values, a debit value adjustment (DVA) is deducted in order to account for the own risk of default. Special models are used to estimate the measurement. They are checked for plausibility by means of bank valuations.

**Inventories** are measured at the lower of cost or net realizable value on the reporting date. Net realizable value is the estimated proceeds less estimated selling costs. Inventories are measured using the average cost method based on an analysis of coverage, with write downs being made for limited usability. The economic value of existing inventories is also reviewed on a case by case basis and additional allowances are made as required for slow moving items or items with limited possibilities of sale.

Costs of acquisition include all costs that were incurred in order to bring the object to its required condition and to the relevant location. Costs of conversion comprise direct material and production costs based on normal capacity usage, plus appropriate portions of materials and production overheads. Administrative overheads and selling costs on the other hand do not form part of the costs of conversion. Interest on borrowings is not capitalized as the inventories do not constitute qualifying assets as defined in IAS 23.

The **obligations relating to employee benefits** consist of obligations relating to severance pay and anniversary bonuses. Moreover, KTM Industries Group is obligated by law to make severance pay upon termination by the employer or upon retirement to all employees in Austria whose employment relationship commenced before January 1, 2003. This defined benefit obligation depends on the number of years of service and on the employee's relevant remuneration at the time of the event giving rise to the severance pay. For all employees in Austria who joined after December 31, 2002, the company pays a monthly 1.53 % of their remuneration into a staff severance pay fund that invests the contributions in an account maintained for the employee; at the end of the employment relationship, the amount thus accumulated is paid out or the claim thereto is passed on. The company's obligation extends only to the making of the contributions, which are recognized as expenses in the financial year for which they were paid (defined contribution obligation).

Defined benefit obligations in respect of severance pay and anniversary bonuses are measured according to the projected unit credit method prescribed by IAS 19 (Employee Benefits), based on actuarial reports. The projected unit credit method (also known as the years of service method) takes account of both the benefits vested as at the reporting date and future expected increases in salaries. This method is used to determine the present value of the defined benefit obligation (DBO), which is compared where required to the fair value of the plan assets as at the reporting date.

The companies of the KTM Industries Group are obligated under collective bargaining agreements to pay its employees in Austria anniversary bonuses upon attaining a certain number of years of service (from 25 years of service upwards) (defined benefit obligation).

Any differences (actuarial gains or losses) resulting at year end between the budgeted severance payment obligations and the actual value of the benefits are taken directly to other comprehensive income, net of any deferred taxation.

**Provisions relating to warranty** are established and charged through profit or loss at the time when the products are sold.

**Other provisions** are established if a liability is owed to third parties, a claim is likely to be asserted, and a reliable estimate of the amount expected to become payable is possible.

**Government grants** are taken into account as soon as there is assurance that they will be received by the group and that the group can comply with the requirements that are imposed. In principle, subsidies are accounted for in the income statement by way of direct offset against the costs they are intended to cover.

A **contingent liability** is a possible obligation that arises from past events and whose existence will be confirmed only by the occurrence or non occurrence of one or more uncertain future events not wholly within the control of the entity. Moreover, a contingent liability is a present obligation that arises from past events but is not recognized because it is not probable that an outflow of resources embodying economic benefits will be required to settle the obligation or the amount of the obligation cannot be measured with sufficient reliability.

#### Estimates and uncertainties in judgments and assumptions

Share & Corporate Governance

In the consolidated financial statements, certain estimates and assumptions have to be made that affect the recognized assets and liabilities, the disclosure of contingent liabilities as at the reporting date and the presentation of income and expenses for the financial year. Estimates and assumptions are based on empirical values that the Executive Board deems appropriate. The amounts actually arising may differ from the estimates if assumed parameters develop contrary to expectations. If new conditions become known, they are duly taken into account and previous assumptions are revised accordingly.

- Assumptions are made in particular to assess the recoverability of goodwill and intangible assets of indeterminate useful life. Goodwill of EUR 117,732k (prior year: EUR 117,724k) was recognized at the reporting date, along with the KTM brand, which is valued at EUR 61,103k (prior year: EUR 61,103k). The annual impairment tests and sensitivity analysis performed are described in the note on accounting policies.
- Deferred tax assets on tax loss carryforwards not subject to expiration are recognized based on the assumption that sufficient taxable income will be generated in the future to allow them to be utilized. Suitable allowances are made in the event of uncertainties in the assumptions. As of 12/31/2016, deferred tax assets on loss carryforwards in the amount of EUR 7,479k (prior year: EUR 3,008k) were capitalized. Based on current tax planning, the management expects that the loss carryforwards recognized as of 12/31/2016 will be utilized over the next five years. For further details on deferred taxes, see the explanations in note 14.
- In cash flow hedge accounting, assessments are made regarding the occurrence of future cash flows. The planning of future cash flows is derived from sales planning and order volume planning, reviewed against actual figures on a monthly basis and checked for plausibility based on past experience. In line with the internal guideline on currency hedges, foreign currency hedges are generally entered into on a rolling basis and cover a period of up to twelve months. The hedge ratio of the individual currencies is determined based on uncertainty in the planning for the relevant market, on the volatility of the currency and on the hedging costs. Currencies are aggregated by type based on their significance (volume, relevance to results) and different methods are applied accordingly. However, the hedge ratio per currency must not exceed 80 % of the foreign currency exposure. For details on sensitivities to currency and interest rate risks, please refer to the explanations provided in note 33.3 "Financial risk management".
- Furthermore, estimation uncertainty exists in relation to the recognition and measurement of liabilities for employee benefits.

  Assumptions are made concerning the following factors: empirical values and demographic assumptions such as the retirement age of women/men and staff turnover, as well as financial assumptions such as the discount rate and future wage and salary trends. As at the reporting date, liabilities for employee benefits of EUR 23,536k (prior year: EUR 20,905k) were recorded. For further explanations, see note 30 "Liabilities for employee benefits".
- Regarding provisions, estimates have been made in order to assess probabilities and determine the expected amount for measuring the obligation. These assumptions essentially concern provisions relating to guarantees and warranties. Based on past experience, a direct relationship has been established for each product group between revenues and the guarantee and warranty expenses incurred. The Executive Board, on the basis of longstanding experience, expects this relationship to remain stable. The average percentage value of guarantee and warranty expenses in terms of revenue is checked several times a year and adjusted if necessary. The amount recognized as a provision is therefore calculated from the average percentage of revenue accounted for by guarantee and warranty expenses over a three year observation period. As at 12/31/2016, provisions for guarantees and warranties of EUR 10,134k (prior year: EUR 8,834k) were recorded. For movements in the provisions, see note 29 "Provisions".

The following judgments were made in respect of the application of accounting policies in the KTM Industries Group.

#### Finance leases

Evaluations were made with respect to the criteria for classification as a finance lease. Further details are provided under Note 16, "Property, plant and equipment" and Note 34, "Finance leases".

Derecognition of receivables in connection with ABS agreements
 Evaluations were made with respect to the conditions for derecognition under IAS 39. Further details are provided under Note 33, "Other financial instruments".

#### Investment property

The KTM logistics center is predominantly used by the KTM Group itself. A small portion is let to third parties outside the group. These subleases to non group tenants concern companies which have long term relationships with the KTM Group for the supply of goods or services, and represent an outsourced part of the KTM value chain. As the subleasing does not serve the purpose of earning rental income, but is instead carried out in the interests of the operating business, the section that is let to non group third parties is disclosed under property, plant and equipment and is not regarded as investment property.

#### Supplier finance

Assessments were made regarding the disclosure of liabilities in relation to the supplier finance program. Further details are provided under Note 5, "Accounting policies".

## III. Notes to the consolidated income statement and the consolidated balance sheet

#### 6. Revenues

### Revenue by product group

	2016	2015
in EURk		
KTM	1,141,819	1,022,487
WP	166,106	144,583
Pankl	185,991	173,638
Other	8,553	19,641
Consolidation	-159,507	-136,779
	1,342,962	1,223,570

### Revenue by region

The breakdown of external revenue by geographical region is based on the location of the customers.

	Euro	ppe	North A	lmerica	Otl	her
Values in EURk	2016	2015	2016	2015	2016	2015
External revenue	742,720	650,968	376,048	353,635	224,194	218,967

### 7. Presentation of expenses by function

#### **Cost of sales**

	2016	2015
in EURk		
Cost of materials and purchased services	696,133	667,605
Personnel expenses	128,091	109,270
Depreciation/amortization of property, plant and equipment and intangible assets	55,603	51,192
Other operating expenses	29,319	16,057
Celling and racing expenses	909,146	844,123
Selling and racing expenses		
Selling and racing expenses in EURk	909,146	844,123 2015
in EURk	2016	2015
in EURk Cost of materials and purchased services	<b>2016</b> 22,306	<b>2015</b> 17,629
in EURk Cost of materials and purchased services Personnel expenses	<b>2016</b> 22,306 61,117	2015 17,629 55,021 4,741
in EURk  Cost of materials and purchased services  Personnel expenses  Depreciation/amortization of property, plant and equipment and intangible assets	22,306 61,117 5,813	<b>2015</b> 17,629 55,021

#### **Research and development expenses**

	2016	2015
in EURk		
Cost of materials and purchased services	6,261	5,979
Personnel expenses	23,993	21,775
Depreciation/amortization of property, plant and equipment and intangible assets	4,448	2,132
Other operating expenses	14,650	6,864
Subsidies and other operating income	-9,607	-7,045
	39,745	29,705

Expenses disclosed under research and development expenses comprise research costs and non capitalizable development costs.

Personnel expenses before the effects of capitalizing development costs amount to EUR 48,343k (prior year: EUR 41,445k).

The total research and development expenses (before capitalizing development costs) amounted to EUR 106,248k (prior year: EUR 82,187k) and therefore approximately 7.9% (prior year: 6.7%) of revenue.

#### **Administration expenses**

	2016	2015
in EURk		
Cost of materials and purchased services	5,039	3,217
Personnel expenses	33,389	30,441
Depreciation/amortization of property, plant and equipment and intangible assets	9,743	7,107
Other operating expenses	37,920	30,467
Other operating income	-6,133	-2,105
	79,958	69,127

Sponsorship income and contributions are deducted from the corresponding expenses, as are subsidies.

Amortization and impairments in respect of property, plant and equipment are recorded in the income statement under their respective operating areas.

#### 8. Expenses for the auditor of the financial statements

The expenses attributable to the reporting period for the auditor of the financial statements, KPMG Austria GmbH Wirtschaftsprüfungsund Steuerberatungsgesellschaft, are composed as follows:

	2016	2015
in EURk		
Annual audit for each individual company	338	321
Consolidate audit	318	301
Other confirmation services	198	19
Other services	66	34
	920	675

#### 9. Remunerations of executive board members and managing directors and information about employees

Share & Corporate Governance

The remuneration for the 2016 Executive Board of KTM Industries AG includes salaries, benefits in kind, bonuses as well as payments into the company's staff severance pay fund and amounted to EUR 3,840k (prior year: EUR 3,421k). In addition, the Members of the Executive Board received income from previous periods amounting to EUR 403k.

Furthermore, there are no agreements on a retirement benefit plan for the Executive Board and no pension fund payments were made to the Executive Board in the 2016 financial year.

It is proposed that the remuneration to be paid to the Supervisory Board of KTM Industries AG for the 2016 financial year (payout in the 2017 financial year) shall amount to a total of EUR 28k (prior year: EUR 53k).

No loans or advances have been granted to Members of the Supervisory Board of KTM Industries AG as of the reporting date.

#### **Employees**

As of 1/1/2016	4,553
Changes in business year	516
As of 12/31/2016	5,069
Blue-collar employees	2,676
White-collar employees	2,393

Employee numbers as stated include agency and external staff.

As of 12/31/2016, 3,916 employees are employed in Austria and 1,153 abroad.

Total personnel expenses in the 2016 financial year before the effects of capitalizing development costs were EUR 275,414k (prior year: EUR 239,987k).

#### 10. Other operating expenses

Other operating expenses are made up as follows:

	2016	2015
in EURk		
Warranty expenses	27,874	21,518
Miscellaneous expenses	161	646
	28,035	22,164

Amortizations in the amount of EUR 513k (prior year: EUR 400k) are included in warranty expenses.

# 11. Other operating income

Other operating income is made up as follows:

	2016	2015
in EURk		
Subsidies	859	1,361
Revenue from disposal of assets	3,419	260
Deconsolidation of Durmont	0	1,211
Other remaining income	1,114	993
	5,392	3,825

### 12. Earnings from at-equity holdings

As already explained under Note 5, the earnings from at equity holdings that are integrated into the operating activities of the KTM Industries Group as material suppliers or customers have been disclosed for the first time in the result from operating activities. The previous year's figures were reported in the financial result and were not adjusted on grounds of immateriality.

The share of the profit of associates accounted for using the equity method is made up as follows:

	2016	2015
in EURk		
Kiska GmbH, Anif	357	102
KTM New Zealand Ltd., Auckland, New Zealand	36	31
Wethje Group	0	-2,984
	393	-2,851

The earnings from at equity holdings are presented under Note 19.

### 13. Financial and investment income (expenses)

Financial and investment income is made up as follows:

	2016	2015
in EURk		
Interest income	2,744	1,525
Interest expenses	-19,505	-17,770
Earnings from at-equity holdings	0	-2,851
Other financial and investment income	3,391	-3,794
	-13,370	-22,890

The income from at equity is explained in greater detail under Note 12.

Share & Corporate Governance

In the 2016 financial year, the other financial and investment income (expenses) includes the effect of the initial consolidation of PF Beteiligungsverwaltungs GmbH in the amount of EUR 4,572k. In addition, it mainly comprises expenses from the valuation of financial instruments in the amount of EUR 274k (prior year: EUR 1,218k), expenses associated with financial investments in the amount of EUR 4,126k (prior year: EUR 3,330k) and foreign exchange losses of EUR 53k (prior year: foreign exchange gain of EUR 690k). The dividend income of unconsolidated companies in the amount of EUR 2,959k is also included (prior year: EUR 64k).

#### 14. Income tax

The group's income tax expense and income tax income are attributable to current taxes and deferred taxes as follows:

	2016	2015
in EURk		
Current tax	-16,745	-10,783
Deferred tax	-3,190	-14,198
	-19,935	-24,981

The income taxes shown are the taxes on income and earnings paid and/or owed in the individual countries as well as the deferred taxes. The Austrian companies of the KTM Industries Group are subject to a corporate income tax rate of 25.0%. The calculation of foreign income taxes is based on the laws and regulations that are in force or have been adopted in the individual countries. The income tax rates applicable to foreign entities vary from 8.7% to 38.0%.

The expected tax expense for the financial year (derived from applying the group tax rate of 25.0% to the profit before tax) and the actual tax expense disclosed are reconciled as follows:

	2016	2015
in EURk		
Profit before income taxes	108,947	89,963
Expected tax expenses/income	-27,237	-22,491
Non-temporary differences	1,851	-688
Recognition/allowances/utilization of loss carryforwards	2,436	-2,583
Taxes in relation to prior periods	453	277
Effects of foreign tax rates	-1,109	-810
Earnings from equity holdings	99	-729
Investment allowances	2,090	1,467
Other	1,482	576
	-19,935	-24,981

The tax loss carryforwards that exist in the KTM Industries Group and have been capitalized can be summed up as follows:

	Loss carryforward	Allowance	Remaining loss carryforward	Deferred tax asset
in EURk	12/31/2016	12/31/2016	12/31/2016	12/31/2016
KTM Industries AG, Wels	89,007	-89,007	0	0
K KraftFahrZeug Holding GmbH, Wels	3,595	-3,595	0	0
PF Beteiligungsverwaltungs GmbH, Wels	9,984	-9,984	0	0
WP Group, Munderfing	670	-670	0	0
Pankl Group, Kapfenberg	9,559	-85	9,474	3,483
	112.815	-103.341	9.474	3.483

	Loss carryforward	Allowance	Remaining loss carryforward	Deferred tax asset
in EURk	12/31/2015	12/31/2015	12/31/2015	12/31/2015
KTM Industries AG, Wels	76,668	-76,668	0	0
K KraftFahrZeug Holding GmbH, Wels	3,011	-3,011	0	0
WP Group, Munderfing	1,386	-1,386	0	0
Pankl Group, Kapfenberg	14,733	-5,695	9,038	3,008
	95,798	-86,760	9,038	3,008

Deductible temporary differences and unused tax losses (including outstanding sevenths of write downs to going concern value) for which deferred tax assets were not capitalized amount to EUR 122,372k (prior year: EUR 111,162k). Value adjustment to loss carry forwards and temporary differences have been carried out to the extent to which a medium term realization of deferred tax assets cannot be assumed with sufficient certainty.

Total deferred tax assets and liabilities were calculated from the following balance sheet items:

	12/31/2016	12/31/2015
in EURk		
Deferred tax assets:		
Current assets		
Receivables and other assets	0	0
Inventories	6,380	6,854
Non current assets:		
Fixed assets	338	1,169
Loss carryforwards	7,479	3,008
Employee benefits	4,278	3,235
Provisions	2,447	2,242
Liabilities	2,210	1,796
	23,132	18,304
Offsetting	-13,296	-11,144
	9,836	7,160

Share & Corporate Governance

	40 104 1004 0	40/04/0047
	12/31/2016	12/31/2015
Deferred tax liabilities:		
Current assets	1,593	-1,558
Non-current assets		
Intangible assets	-51,612	-44,575
Property, plant and equipment	-2,577	-2,958
Other	-255	-366
	-56,037	-49,457
Offsetting	13,296	11,144
	-42,741	-38,313

In the deferred tax assets, the non current assets include amounts for outstanding sevenths of write downs of equity holdings to going concern value pursuant to section 12 para. 3 no. 2 of the Austrian Corporate Tax Act (KStG) in the amount of EUR 2,309k (prior year: EUR 2,128k). Deferred tax assets for loss carryforwards also include EUR 3,991k, which arose from a future tax benefit resulting from the liquidation loss of WP Suspension B.V. This can be claimed over seven years as from the point of liquidation.

Temporary differences in the item "Intangible assets" result mainly from the development costs that cannot be capitalized for tax purposes and from quasi permanent differences that result from the recognition of the "KTM" brand as an asset.

As at 12/31/2016 (as at the previous year end), it was to be assumed either that under current tax regulations the differences between the value for tax purposes of equity interests in consolidated subsidiaries and the proportion of equity recognized in the consolidated IFRS financial statements (outside-basis differences), which arise largely from retained profits/uncovered losses, will remain untaxed in the foreseeable future, or that their reversal can be controlled by the Group.

It was also to be assumed either that the differences between the value for tax purposes of equity interests in holdings accounted for using the equity method and the carrying value of those holdings (outside-basis differences) will remain untaxed in the foreseeable future, or that their reversal can be controlled by the Group.

In accordance with IAS 12.39, no deferred tax was recognized in connection with the taxable temporary differences of EUR 244,549k (prior year: EUR 197,253k) arising in connection with holdings in subsidiaries and financial investments accounted for using the equity

Movements in deferred taxes during the financial year were as follows:

	2016	2015
in EURk		
Deferred tax (net) at 1/1	-31,153	-15,670
Change in scope of consolidation	-78	0
Deferred taxes recognized in the income statement	-3,190	-14,198
Deferred taxes recognized in other comprehensive income	1,274	-1,606
Foreign currency	242	321
Deferred tax (net) at 12/31	-32,905	-31,153

# 15. Earnings per share

The number of shares of KTM Industries AG is 225,386,742. In the current financial year 2016, the treasury shares were sold in their entirety, in the amount of 61,030 units. KTM Industries AG holds no treasury shares as of the reporting date 12/31/2016. The earnings per share were € 0.23 in the current financial year 2016 (prior year: € 0.13).

	12/31/2016	12/31/2015
in EURk		
Earnings - owner of parent company (EURk)	52,080	30,009
Total number of shares (units)	225,386,742	225,386,742
Deducting treasury shares (units)	0	-61,030
	225,386,742	225,325,712
Undiluted (=diluted) earnings per share (EUR)	0.23	0.13

# 16. Property, plant and equipment

The tables below provide a breakdown of property, plant and equipment along with movements during the 2016 and 2015 financial years:

	Real estate	Buildings	Technical plant and machinery	operational and business equipment	Advance payment and investment in construction	Total
in EURk						
Acquisition and production costs:						
As of 1/1/2016	18,296	177,072	270,780	80,742	22,765	569,655
Currency translation	4	48	-274	426	13	217
Additions/disposals due to changes to scope of consolidation	4,066	22,800	27	291	0	27,184
Additions	1,038	10,224	18,811	12,364	32,285	74,722
Reclassifications	0	19,655	11,048	2,465	-33,292	-124
Disposals	-1,029	-33,645	-5,803	-5,027	-486	-45,990
As of 12/31/2016	22,375	196,154	294,589	91,261	21,285	625,664

	Real estate	Buildings	Technical plant and machinery	operational and business equipment	Advance payment and investment in construction	Total
in EURk						
Accumulated depreciation:						
As of 1/1/2016	64	47,760	191,823	55,552	0	295,199
Currency translation	2	-33	-164	395	0	200
Additions/disposals due to	0	798	23	128	0	949
changes to scope of						
consolidation						
Additions	0	6,799	25,662	10,218	0	42,679
Reclassifications	0	0	69	-71	0	-2
Disposals	0	-6,395	-5,527	-4,656	0	-16,578
As of 12/31/2016	66	48,929	211,886	61,566	0	322,447
Carrying amount:						
As of 12/31/2016	22,309	147,225	82,703	29,695	21,285	303,217
As of 12/31/2015	18,232	129,312	78,957	25,190	22,765	274,456
	Real		Technical plant and	operational and business	Advance payment and investment in	
	estate	Buildings	machinery	equipment	construction	Total
in EURk						
Acquisition and production costs:						
As of 1/1/2015	17,300	147,259	143,687	191,784	24,359	524,389
Currency translation	11	935	1,724	1,311	34	4,015
Disposals due to listing as assets held for sale	-187	-347	-892	0	0	-1,426
Additions/disposals due to	0	0	-3,674	-344	-714	-4,732
changes to scope of consolidation						
Additions	1,302	19,702	18,068	12,276	27,634	78,982
Reclassifications	0	12,967	122,130	-106,733	-28,366	-2
Disposals	-130	-3,444	-10,263	-17,552	-182	-31,571
As of 12/31/2015	18,296	177,072	270,780	80,742	22,765	569,655
Accumulated depreciation:						
As of 1/1/2015	61	42,093	96,576	146,244	44	285,018
Currency translation	2	340	1,353	970	0	2,665
Disposals due to listing as	0	-28	-543	0	0	-571

	Real estate	Buildings	Technical plant and machinery	operational and business equipment	Advance payment and investment in construction	Total
in EURk						
Additions/disposals due to changes to scope of consolidation	0	0	-1,132	-209	-44	-1,385
Additions	1	5,772	22,564	9,015	0	37,352
Reclassifications	0	0	83,202	-83,202	0	0
Disposals	0	-417	-10,197	-17,266	0	-27,880
As of 12/31/2015	64	47,760	191,823	55,552	0	295,199
Carrying amount:						
As of 12/31/2015	18,232	129,312	78,957	25,190	22,765	274,456
As of 12/31/2014	17,239	105,166	47,111	45,540	24,315	239,371

The disposals under buildings in the 2016 financial year essentially relate to the cancellation of the finance lease relating to the KTM logistics center in the amount of EUR 26,043k. This is offset by net additions of EUR 26,068k from changes in the scope of consolidation, which are due to the initial consolidation of KTM Logistikzentrum GmbH.

Additions to buildings include investments of EUR 0k (prior year: EUR 14,588k) and additions to technical plant and machinery include investments of EUR 1,291k (prior year: EUR 0k) as assets held under finance leases, which had no cash flow effect in the 2016 financial year. For more details, please refer to Note 34, "Finance leases".

Additions to property, plant and equipment also include investments of EUR 7,674k (prior year: EUR 8,755k) that had not yet had any cash flow effect as of the reporting date.

In the 2015 financial year, certain assets were reclassified between machinery and fixtures and fittings, tools and equipment. Machinery used for production purposes is now disclosed under machinery in line with uniform group rules.

## 17. Goodwill

The capitalized goodwill in the amount of EUR 117,732k (prior year: EUR 117,724k) is made up as follows:

	12/31/2016	12/31/2015
in EURk		
KTM Group	94,142	94,096
Pankl Group	22,630	22,668
WP Group	960	960
	117,732	117,724

In accordance with IAS 36 Impairment, the goodwill disclosed is not amortized but is tested for impairment on an annual basis. For the method of calculation, see the Accounting policies section.

# 18. Intangible assets

The tables below provide a breakdown of intangible assets along with movements during the 2016 and 2015 financial years:

	Concessions, industrial property rights and similar rights and benefits as well as resulting licenses	Customers, market values, internally generated intangible assets	Goodwill	Advance payments and investments in construction	Total
in EURk					
Acquisition and production costs:					
As of 1/1/2016	40,134	234,730	140,545	11,592	427,001
Currency translation	145	-57	-286	0	-198
Additions/disposals due to changes to scope of consolidation	311	0	269	0	580
Additions	10,166	57,840	242	1,442	69,690
Reclassifications	11,716	0	0	-11,590	126
Disposals	-7,862	-37,743	0	0	-45,605
As of 12/31/2016	54,610	254,770	140,770	1,444	451,594
Accumulated depreciation:	22,176	EC 17E	22 021	0	101,472
As of 1/1/2016		56,475	22,821	0	
Currency translation  Additions/disposals due to changes to scope of consolidation	111 0	-56 0	-25 0	0	30 0
Additions	6,619	26,822	242	0	33,683
Reclassifications	0	0	0	0	0
Disposals	-7,854	-37,743	0	0	-45,597
As of 12/31/2016	21,052	45,498	23,038	0	89,588
Carrying amount:					
As of 12/31/2016	33,558	209,272	117,732	1,444	362,006
As of 12/31/2015	17,958	178,255	117,724	11,592	325,529

	Concessions, industrial property rights and similar rights and benefits as well as resulting licenses	Customers, market values, internally generated intangible assets	Goodwill	Advance payments and investments in construction	Total
in EURk					
Acquisition and production costs:					
As of 1/1/2015	40,617	223,418	140,089	5,343	409,467
Currency translation	205	50	539	0	794
Additions/disposals due to changes to scope of consolidation	-408	-840	-83	0	-1,331
Additions	4,142	43,469	0	6,363	53,974
Reclassifications	116	0	0	-114	2
Disposals	-4,538	-31,367	0	0	-35,905
As of 12/31/2015	40,134	234,730	140,545	11,592	427,001
Accumulated depreciation:					
As of 1/1/2015	22,174	64,531	22,828	0	109,533
Currency translation	63	43	-7	0	99
Additions/disposals due to changes to scope of consolidation	-159	-578	0	0	-737
Additions	4,340	23,879	0	0	28,219
Reclassifications	0	0	0	0	0
Disposals	-4,242	-31,400	0	0	-35,642
As of 12/31/2015	22,176	56,475	22,821	0	101,472
Carrying amount:					
As of 12/31/2015	17,958	178,255	117,724	11,592	325,529
As of 12/31/2014	18,443	158,887	117,261	5,343	299,934

Development costs in the amount of EUR 57,840 k (prior year: EUR 43,469k) were capitalized in the 2016 financial year. As of 12/31/2016, the item "intangible assets" includes development costs with a carrying amount of EUR 145,286k (prior year: EUR 113,296k). The amortization period was set in accordance with the expected value in use of five years.

As was the case in the previous year, the intangible assets also include the "KTM" brand, which was recognized at EUR 60,000k in the initial consolidation of this group and was increased by EUR 1,103k in the 2010 financial year due to a payment on account made to KTM Kühler GmbH, Mattighofen, resulting in a value of EUR 61,103k; it is deemed to have an indeterminate useful life and is therefore subjected to an annual impairment test, which has not resulted in the need for an allowance. For the method of calculation, see the Accounting policies section.

By an assignment agreement dated September 17, 2013, KTM AG acquired the license right for the use of the Husqvarna brand from Pierer Industrie AG for EUR 10,000k. The license right is being amortized over its remaining useful life of 11 years.

Additions to intangible assets include investments of EUR 1,051k that had no cash flow effect as of the reporting date (prior year: EUR 1,153k).

An impairment charge of EUR 214k (prior year: EUR 715k was recorded against development costs in relation to an asset which was not available for use, due to the termination of the project. In addition, one project available for use was subjected to an impairment charge of EUR 2,663k (prior year: EUR 912k) owing to changes in the assumptions made regarding future sales and the resultant impairment to value.

### 19. Investments accounted for using the equity method

Share & Corporate Governance

Investments in associates accounted for under the equity method are regarded individually as immaterial.

Associates comprise strategic minority interests in KTM New Zealand Ltd., Auckland, New Zealand, KTM MIDDLE EAST AL SHAFAR LLC, Dubai, United Arab Emirates, KTM Asia Motorcycle Manufacturing Inc., Philippines, as well as holdings in Kiska GmbH, Anif, and Mattighofen Museums Immobilien GmbH, Mattighofen.

KTM New Zealand Ltd. and KTM MIDDLE EAST AL SHAFAR LLC function as general importers for products with the KTM and Husqvarna brands in their respective markets.

Kiska GmbH is a design business that provides development and design services.

The reporting date of Kiska GmbH is March 31 and that of KTM New Zealand Ltd. is June 30. The reporting dates were set when the companies were founded or before the equity interests were acquired. A change in the reporting date is not sought on account of materiality considerations. For the purposes of accounting under the equity method, unaudited interim financial statements as at December 31 were used.

KTM Asia Motorcycle Manufacturing Inc. was jointly founded in June 2016 in partnership with Ayala Corp. The KTM Group holds 26% of the company. The company will begin assembling KTM motorcycles in the Philippines from CKD (completely knocked down) kits in mid-2017. The company was not yet operationally active as at December 31, 2016. Only immaterial expenses had been incurred, in relation to the establishment of the company, and no revenue had been earned. On these grounds, the company has not been accounted for using the equity method as at the current reporting date.

Investments accounted for using the equity method also include the holding of EUR 2,349k (prior year: EUR 49k) in Mattighofen Museums Immobilien GmbH, which functions purely as a project company (for the construction of KTM World) and makes no operating profit or loss.

The Wethje Group is no longer accounted for using the equity method on account of the size of the equity holding as at 12/31/2016 (17.97%; prior year: 49.00%). The Wethje Group develops and produces carbon composite components for the automotive and aerospace sectors.

Movements in the carrying amounts were as follows in the 2016 financial year:

	2016	2015
in EURk		
Book value of investments on 1/1	3,968	6,868
Proportionate net income	393	-1,565
Allowance for Wethje Group	0	-1,286
Dividend	-116	-78
Foreign currency translation in other comprehensive income	11	-5
Acquisition of holdings	2,959	94
Disposal of holdings	-903	-60
Book value of investments on 12/31	6,312	3,968

#### 20. Other non current assets

	12/31/2016	12/31/2015
in EURk		
Non-consolidated subsidiaries and	2,236	17,906
financial Investments not accounted for using the equity method		
Lendings	1,970	2,045
Other non-current assets	6,443	6,409
	10,649	26,360

The change in the carrying amount of unconsolidated subsidiaries is essentially attributable to the initial consolidation of PF Beteiligungsverwaltungs GmbH (see also Note 3.1.).

The holdings in the unconsolidated entities represent a financial asset in an equity instrument, which is measured in accordance with IAS 39 and recognized at amortized cost owing to its non marketability.

Movements in the carrying amounts of the unconsolidated subsidiaries and loans were as follows in the 2016 and 2015 financial years:

	As of 1/1/2016	Additions	Foreign currency translation	Allowance	Disposals	As of 12/31/2016
in EURk						
Non-consolidated subsidiaries and financial investments not accounted for under the equity method	17,906	1,239	0	-2,885	-14,024	2,236
Lendings	2,045	76	67	0	-218	1,970
	19,951	1,315	67	-2,885	-14,242	4,206

	As of 1/1/2015	Additions	Foreign currency translation	Allowance	Disposals	As of 12/31/2015
in EURk						
Non-consolidated subsidiaries and financial investments not accounted for under the equity method	19,886	587	-1	-2,541	-25	17,906
Lendings	1,993	0	225	0	-173	2,045
	21,879	587	224	-2,541	-198	19,951

The other non current assets comprise the following:

	12/31/2016	12/31/2015
in EURk		
Wethje purchase price claim	3,660	3,634
Durmont purchase price claim	1,440	1,440
Dumont non-current purchasing price component	960	960
Other	383	375
	6,443	6,409

When the majority interest in the Wethje Group in was sold in 2014, a put/call option was entered into regarding the sale of a further 23% of the shares. In 2015, when the interest in AGM Durmont Austria GmbH (formerly: Durmont Teppichbodenfabrik GmbH) was sold, a put/call option was also entered into regarding the remaining 24% of the shares with KTM Industries AG. On account of their arrangements, both options are both recognized as non current receivable in the consolidated financial statements as of 12/31/2016.

# 21. Inventories

	12/31/2016	12/31/2015
in EURk		
Raw materials, auxiliary materials and operating materials	73,275	60,370
Unfinished products	44,353	36,861
Finished products and goods	134,358	145,447
	251,986	242,678
Gross inventory level	282,300	272,160
- Allowances	-30,314	-29,482
Net inventory level	251,986	242,678

The carrying amount of inventories recognized at the lower net realizable value amounts to EUR 96,896k (previous year EUR 114,159).

# 22. Trade receivables and other current assets

Movements in allowances on receivables were as follows:

	Trade receivables
in EURk	
As of 1/1/2015	2,148
Change in scope of consolidation	10
Currency translation	44
Additions	719
Utilization	-273
Reversals	-122
As of 12/31/2015 = 1/1/2016	2,526
Change in scope of consolidation	0
Currency translation	-18
Additions	2,523
Utilization	-572
Reversals	-281
As of 12/31/2016	4,178

Expenses for the complete derecognition of trade receivables amounted to EUR 299k (prior year: EUR 340k).

The current receivables and other assets are made up as follows:

	12/31/2016	12/31/2015
n EURk		
Receivables from derivative financial instruments	3,169	3,573
Securities	3,567	1,636
Receivables from associated companies	4,660	5,930
Subsidies	6,864	4,575
ABS (asset backed securities) financing	2,722	2,842
Peguform purchase price claim	20,318	0
Other	9,023	6,423
Other current financial assets	50,323	24,979
Receivables due from tax offices	8,377	7,535
Advance payments on inventory and other prepayments	10,598	7,963
Other	2,949	2,320
Other current non-financial assets	21,924	17,818
Other current assets	72,247	42,797

#### 23. Cash and cash equivalents

Share & Corporate Governance

Cash and cash equivalents include cash on hand, cash in banks, checks and time deposits with a fixed term in the amount of EUR 251,578k (prior year: EUR 135,124k).

EUR 32,000k of KTM Industries AG's bonded loan in the total amount of EUR 56,500k was terminated December 2016 with effect as of January 16, 2017. On account of a set off agreement entered into with the lender, EUR 32,000k of the terminated bonded loan is disclosed as a reduction of the cash at bank as of December 31, 2016. For further information, please refer to note 26 "Financial liabilities".

#### 24. Assets held for sale

A property with a building in the amount of EUR 506k and a test bench in the amount of EUR 349k were recognized in this item in the previous year (reporting date: 12/31/2015). The assets were sold in their entirety in the first quarter of 2016.

### 25. Consolidated equity

Movements in the consolidated equity in the 2016 and 2015 financial years are presented on page 88-89.

## Share capital and capital reserves:

As of 12/31/2016, the share capital amounts to EUR 225,386,742 and is divided into 225,386,742 bearer shares of no par value, each of which represents an equal interest in the share capital.

The shares of the company are listed on the Vienna Stock Exchange and, since November 2016, on the SIX Swiss Exchange in Zurich as well. The SIX Swiss Exchange should become the principal stock exchange for KTM Industries shares, which however can also still be traded on the Vienna Stock Exchange.

The shares grant the rights that are usually due to stockholders under the Austrian Stock Corporation Act. These include the right to payout of the dividends resolved upon at the General Meeting as well as the right to vote at the General Meeting. All shares have been paid up in full. The share capital shown in the consolidated financial statements is equal to the figure reported in the separate financial statements of KTM Industries AG.

#### **Perpetual Bond:**

In July 2016, a perpetual bond of KTM Industries AG in the amount of EUR 40,000k was issued. In December 2016, the nominal value was increased by EUR 20,000k to give a total issuing volume of EUR 60,000k. The bond is reported as equity, as the capital of KTM Industries AG is available without limitation and there is also no call option on the part of the bondholder. There is no actual redemption obligation within the meaning of IAS 32.20 either. The resulting increase in equity is EUR 60,000 in the 2016 financial year.

The perpetual bond is set up as an unsecured bond that is subordinate to all current or future unsecured, unsubordinated liabilities of KTM Industries AG. Interest need only be paid out by KTM Industries AG if a dividend or other pay out to the shareholders is resolved, other subordinated liabilities or shareholder loans are repaid or interest is paid on shareholder loans.

#### Nature and purpose of reserves:

The Group's reserves include the postings from equity consolidation that are recognized in profit or loss, and other equity postings with no impact on the income statement, including the revaluation of financial investments and the profit or loss for the financial year. The reserve pursuant to IAS 39 comprises the cash flow hedge reserve.

Movements in the **cash flow hedge reserve**, including shares of non controlling shareholders (after tax), were as follows:

As of 12/31/2016	-2,686
Transfer of consolidated equity to consolidated income statement - listed in operating income	-1,619
Transfer of consolidated equity to consolidated income statement - listed in financial income	858
Effective proportion of fair value changes in cash flow hedges	-2,356
As of 12/31/2015	431
Transfer of consolidated equity to consolidated income statement - listed in operating income	1,904
Transfer of consolidated equity to consolidated income statement - listed in financial income	1,242
Effective proportion of fair value changes in cash flow hedges	1,302
As of 1/1/2015	-4,017
in EURk	

The IAS 19 reserve includes actuarial losses from pension and provisions for severance. The IAS 19 reserve, including shares of non controlling shareholders, is EUR -6,521k as at 12/31/2016 (prior year: EUR -5,730k).

The reserves relating to exchange differences comprise all exchange rate differences resulting from the currency translation of the annual financial statements of consolidated subsidiaries that had been drawn up in foreign currency. The net investments in foreign subsidiaries comprise the following long term loans in addition to the proportion of equity:

	12/31/2016	12/31/2015	Currency
Amount of credit (thousand)			
Pankl Racing Systems UK Ltd.	1,615	1,615	GBP
CP-CARRILLO, Inc.	1,069	1,069	USD
Pankl Holdings, Inc.	16,550	16,550	USD
KTM North America, Inc.	3,863	3,863	USD

As repayment is neither planned nor likely in the foreseeable future, foreign currency translation effects are recognized in other comprehensive income.

The reserve for the company's treasury shares comprises the costs of acquisition of the company's shares held by the Group. On December 31, 2016, the Group did not hold any shares in KTM Industries AG (12/31/2015: 61,030 shares). All treasury shares were sold in the 2016 financial year.

Movements in other earnings after tax within consolidated equity were as follows:

2016	Provision as per IAS 39	IAS 19 provision for actuarial losses	Foreign currency translation reserve	Total	Interests of non-controlling shareholders	Total consolidated equity
in EURk						
Currency translation differences	0	0	-1,040	-1,040	1,460	420
Cash flow hedge	-1,602	0	0	-1,602	-1,515	-3,117
Revaluation of net debt from defined benefit plans	0	-567	0	-567	-224	-791
	-1,602	-567	-1,040	-3,209	-279	-3,488
2015						
in EURk						
Currency translation differences	0	0	1,156	1,156	1,534	2,690
Cash flow hedge	2,317	0	0	2,317	2,131	4,448
Revaluation of net debt from defined benefit plans	0	143	0	143	-44	99
	2,317	143	1,156	3,616	3,621	7,237

# **Non-controlling interests**

The minority interests include the interests of third parties in the equity of the consolidated subsidiaries..

			Pankl Racing		
2016	KTM AG	WP AG	Systems AG	Other	Total
Percentage of non-controlling interests on reporting date	48.33%	11.74%	5.47%		
in EURk					
Revenue	1,141,819	166,106	185,991		
Profit	72,108	14,310	8,925		
Other income	-2,593	-137	-731		
Total comprehensive income	69,515	14,173	8,194		
Profit assigned to non-controlling interests	34,899	1,692	341	0	36,932
Other comprehensive income assigned to non-controlling interests	-1,244	-40	1,005	0	-279

2016	KTM AG	WP AG	Pankl Racing Systems AG	Other	Total
Percentage of non-controlling interests on reporting date	48.33%	11.74%	5.47%		
in EURk					
Non-current assets	438,261	57,632	99,115		
Current assets	540,636	42,337	95,698		
Non-current liabilities	-281,524	-27,854	-55,171		
Current liabilities	-348,081	-23,564	-60,228		
Net assets	349,292	48,551	79,414		
Carrying amount of non-controlling interests	169,027	6,338	5,286	0	180,651
Cash flow from operating activities	165,590	2,583	21,925		
Cash flow from investing activity	-146,752	-4,435	-21,437		
Cash flow from financing activity	99,261	-4,274	1,318		
Cash change	118,099	-6,126	1,806		
Dividends from non-controlling interests	10,542	8	640	0	11,190
2015	KTM AG	WP AG	Pankl Racing Systems AG	Other	Total
Percentage of non-controlling interests on reporting date	48.72%	10.52%	44.15%		
in EURk					
Revenue	1,022,487	144,583	173,638		
Profit	63,934	7,184	6,674		
Other income	4,832	258	2,147		
Total comprehensive income	68,766	7,442	8,821		
Profit assigned to non-controlling interests	31,128	744	3,101	0	34,973
Other comprehensive income assigned to non-controlling interests	2,362	26	1,233	0	3,621
Non-current assets	370,496	49,690	91,970		
Current assets	399,680	43,283	91,941		
Non-current liabilities	-269,695	-29,089	-73,051		
Current liabilities	-199,353	-26,609	-27,760		
Net assets	301,128	37,275	83,100		
Carrying amount of non-controlling interests	146,719	3,898	39,330	0	189,947

Share & Corporate Governance

2015	KTM AG	WP AG	Pankl Racing Systems AG	Other	Total
Percentage of non-controlling interests on reporting date	48.72%	10.52%	44.15%		
in EURk					
Cash flow from operating activities	118,104	11,713	16,541		
Cash flow from investing activity	-94,302	-8,123	-11,333		
Cash flow from financing activity	27,367	-8,075	-9,747		
Cash change	51,169	-4,485	-4,539		
Dividends from non-controlling interests	8,012	300	1,127	0	9,439

#### **Capital management**

The aim of the Group is to preserve a strong capital structure in order to maintain investor, creditor and market confidence and to ensure the company's sustainable development. The Executive Board regularly monitors the return on capital as well as the amounts of the dividends, which will be distributed to the holders of ordinary shares.

The strategy of KTM Industries Group aims to ensure that KTM Industries AG and the other group companies have an equity base that meets the local requirements. Some loan agreements include financial covenants regarding the equity ratio and dynamic debt level (net debt divided by EBITDA), non compliance with which would lead to a premature repayment of the financial liabilities. All financial covenants were fulfilled in the reporting year.

For control purposes, the Management uses equity, the balance sheet total and EBITDA pursuant to IFRS.

	12/31/2016	12/31/2015
in EURk		
Equity	454,937	386,616
Balance sheet total	1,391,759	1,175,947
Equity ratio	32.7%	32.9%

In addition to the equity ratio, the key figures "gearing" (the ratio of net debt to equity) and "dynamic debt level" (the ratio of net debt to EBITDA) are used for monitoring the capital. In this context, net debt is defined by interest bearing bonds and loans, liabilities from finance leases and other interest bearing liabilities less cash and cash equivalents. The aim here is to ensure long term liquidity, the efficient use of external financing and minimizing financial risk while simultaneously optimizing returns.

#### Net debt is represented as follows:

	12/31/2016	12/31/2015
in EURk		
Non-current financial liabilities	425,475	465,224
Current financial liabilities	190,700	57,343
	616,175	522,567
Cash and cash equivalents	-251,578	-135,124
Net debt	364,597	387,443
	12/31/2016	12/31/2015
in EURk		
Equity	454,937	386,616
Net debt	364,597	387,443
Gearing	80.1%	100.2%
	12/31/2016	12/31/2015
in EURk		
Net debt	364,597	387,443
EBITDA	198,437	178,424
Dynamic debt level	1.8	2.2

The balance sheet total rose by approximately 18 % compared to the prior year. In the 2016 financial year, the investment level in excess of amortization led to an increase in property, plant and equipment and intangible assets. The EUR 120,000k bonded loan issue placed by KTM AG in June 2016 in order to refinance the bond due in April 2017 led to an increase in cash as of the reporting date.

On the one hand, equity was increased by the net result for the period in the amount of EUR 89,012k and issuing of a perpetual bond in the amount of EUR 60,000k, while, on the other hand, the acquisition of non controlling interests in subsidiaries totaling EUR 58,995k and dividends in the amount of EUR 17,950k led to a reduction in the equity. Overall, equity increased by EUR 68,321k as against the previous year. On account of the clear increase in the balance sheet total, however, the equity ratio fell marginally by 0.2 percentage points to 32.7%.

On account of the lower net debt (-5.9% in relation to the previous year) and the significantly increased operational earnings before interest, taxes, depreciation and amortization (EBITDA) in the amount of EUR 20,013k in relation to the previous year, the 'dynamic debt level' also fell from 2.2 to 1.8. Gearing also fell from 100.2% to 80.1%.

	12/31/2016	12/31/2016	12/31/2016	12/31/2016
in EURk	Nominal	carrying amount	Term	Term
			< 1 year	> 1 year
Bonds				
KTM AG	83,100	83,061	83,061	0
KTM Industries AG	57,800	57,654	0	57,654
Pankl Racing Systems AG	10,000	9,985	9,985	0
	150,900	150,700	93,046	57,654
Bonded loan	144,500	143,887	0	143,887
Registered bond	30,000	30,000	0	30,000
Liabilities owed to credit institutions	285,711	285,711	93,834	191,877
Leasing liabilities	1,641	1,641	572	1,069
Other interest-bearing liabilities	4,236	4,236	3,248	988
Total financial liabilities	616,988	616,175	190,700	425,475
	12/31/2015	12/31/2015	12/31/2015	12/31/2015
in EURk	Nominal	carrying amount	Term	Term
			< 1 year	>1 year
Bonds				
KTM AG	85,000	84,845	0	84,845
KTM Industries AG	76,010	75,700	1,010	74,690
Pankl Racing Systems AG	10,000	9,962	0	9,962
	171,010	170,507	1,010	169,497
Bonded loan	56,500	56,268	0	56,268
Registered bond	30,000	30,000	0	30,000
Liabilities owed to credit institutions	237,672	237,672	51,338	186,334
Leasing liabilities	22,504	22,504	1,207	21,297
Other interest-bearing liabilities	5,616	5,616	3,788	1,828
Total financial liabilities	523,302	522,567	57,343	465,224

#### **Bonds**

	Nominal	issue	Term	Interest rate
KTM AG	83,100	April 2012	5 years	4.375%
KTM Industries AG	57,800	October 2012	6 years	4.625%
Pankl Racing Systems AG	10,000	August 2013	4 years	3.250%

On 4/24/2012, KTM AG successfully placed a bond (ISIN: AT0000A0UJP7) with a maturity of five years, an issuing volume of EUR 85,000k and interest rate of 4.375%. Bonds with a value of EUR 1,966k (nominal value: EUR 1,900k) were purchased in the 2016 financial year.

In October 2012, KTM Industries AG issued a bond with a value of EUR 75,000k, a term of 6 years and an interest rate of 4.625% (ISIN: AT0000A0WQ66). The bond was reduced by EUR 17,200k in the 2016 financial year. The company optimized its capital structure and reduced its ongoing interest payments by repurchasing bonds.

Deferred interest expenses are included in the current financial liabilities.

#### **Bonded Loan (Schuldscheindarlehen)**

In June 2016, a bonded loan with an issuing volume of EUR 120,000k and a term of five, seven or ten years was placed by KTM AG in order to refinance the bond due in April 2017 and led to an increase in cash as of the reporting date of 12/31/2016.

In July 2015, KTM Industries AG issued a bonded loan with a value of EUR 56.500k and a term of five and seven years. A part of the bonded loan in the amount of EUR 32,000k, EUR 25.500k of which with a term of 5 years and EUR 6,500k of which with a term of 7 years, was terminated by letter of termination of December 13, 2016, with effect from January 16, 2017. On December 21, 2016, a set off agreement was entered into with the lenders, according to which both parties are entitled to set off existing, future or contingent claims and liabilities arising from and in connection with the bonded loans granted by the lender to the borrower, on the one hand, and the existing, future or contingent claims and liabilities of the borrower vis à vis the lender arising from and in connection with the account, on the other hand. EUR 32,000k of the terminated bonded loan is disclosed as a reduction of existing cash at bank as of December 31, 2016.

## 27. Other current and non-current liabilities

Other non current liabilities essentially comprise the following:

	12/31/2016	12/31/2015
in EURk		
Deposits	6,921	6,248
Other financial liabilities	3,652	0
Other non-current financial liabilities	10,573	6,248
Other non-current non-financial liabilities	569	586
Other non-current liabilities	11,142	6,834

#### Other current liabilities essentially comprise the following:

Share & Corporate Governance

	12/31/2016	12/31/2015
in EURk		
Sales bonuses	17,004	13,398
Price rebates	3,757	8,818
Liabilities owed to associated companies for trade receivables	3,556	3,770
Liabilities from derivative financial instruments	7,665	3,568
Employee benefits	4,667	3,519
Other financial liabilities	15,541	5,593
Other current financial liabilities	52,190	38,666
Employee benefits	28,293	24,153
Prepayments	6,864	4,408
Tax liabilities	4,448	4,367
Other non-financial liabilities	1,204	3,692
Other current non-financial liabilities	40,809	36,620
Other current liabilities	92,999	75,286

# 28. Contingent liabilities, pledges and guarantees

The total amount of registered pledges is EUR 95,323k (prior year: EUR 104,154k) and comprises the following:

	12/31/2016	12/31/2015
in EURk		
Property, plant and equipment	82,750	89,051
Receivables	12,573	15,103
	95,323	104,154

The declarations of surety and guarantees of liability existing as at December 31, 2015 vis à vis the Wethje Group and AGM Durmont Austria GmbH (formerly: Durmont Teppichbodenfabrik GmbH) in the amount of EUR 13,967k came to an end in the 2016 financial year without a claim having been made.

In the course of the sale of the Peguform Group, PF Beteiligungsverwaltungs GmbH granted guarantees of up to a maximum of 15% of the purchase price to the buyer. As of the reporting date of the previous year, two warranty claims had been made (arbitration proceedings and tax arrears payment resulting from a tax audit at SMP Deutschland GmbH). Contingent liabilities of EUR 14,616k existed as at December 31, 2015. In February 2017, the tribunal rejected the purchaser's action as unfounded. Therefore, no contingent liabilities in connection with the arbitration proceedings existed as at the reporting date of December 31, 2016.

### 29. Provisions

The group makes provisions for guarantees, gestures of goodwill and complaints in relation to known, expectable individual cases. The expected expenses are mainly based on previous experience.

Estimates of future expenses are inevitably subject to numerous uncertainties, which could lead to an adjustment of the provision made. It cannot be ruled out that the actual expenses for these measures exceed the provision made for those purposes in an unforeseeable way. As of 12/31/2016, provisions relating to guarantees and gestures of goodwill of EUR 10,134k (prior year: EUR 8,834k) were recognized.

Movements in the provisions during the financial year were as follows:

	As of 1/1/2016	Currency translation	Additions	Dis- solutions	Utilization	Change Scope of consolida- tion	As of 12/31/2016
in EURk							
Total Provisions:							
Provisions for guarantee and warranty	8,834	0	9,703	-155	-8,166	-82	10,134
Provisions for legal action	775	0	715	-334	-337	0	819
Other provisions	617	0	5,612	0	-511	128	5,846
	10,226	0	16,030	-489	-9,014	46	16,799

# 30. Liabilities for employee benefits

The liabilities for employee benefits include provisions for:

	12/31/2016	12/31/2015
in EURk		
Severance payments	19,826	17,827
Anniversary bonuses	3,710	3,078
	23,536	20,905

Movements in the net liability under defined benefit plans in respect of severance pay during the financial year were as follows:

	12/31/2016	12/31/2015
in EURk		
Conditional benefit:		
As at 1/1	17,827	16,911
Service cost	986	1,015
Interest expenses	341	327
Payments made	-454	-197
Actuarial loss/profit	1,067	-131
Other	59	-98
As at 12/31	19,826	17,827

The weighted average durations of the obligations for severance pay at 12/31/2016 were 14 years (prior year: 14 years).

The actuarial loss is made up of the following factors:

	2016	2015
in EURk		
Change in expected values	383	1,158
Change in demographic assumptions	21	2
Change in financial assumptions	663	-1,291
Actuarial loss	1,067	-131

The measurement of the obligation is based on the following assumptions:

	12/31/2016	12/31/2015
Discount rate	1.50%	2.00%
Wage/salary trend	2.25%	2.50%
Retirement age (years) women/men	62-65 years	62-65 years
	with transitional	with transitional
	arrangement	arrangement

The discount rate was determined taking into account the very long average terms and the long average remaining lifespans. The discount rate is the market yield on high quality, fixed interest corporate bonds at the end of the reporting period.

Employee turnover is determined on a company specific basis and takes account of age and length of service. The actuarial measurements are based on country specific tables of mortality rates. The chosen retirement age is the statutory retirement age in each country. As of 12/31/2016, a change (+/- 0.5 percentage points) to the parameters "discount rate" and "wage/salary trend" would have had the following effects on the present value of the future payments:

2016	Char	Change		
Parameter	-0.50%	+0.50%		
Discount rate	7.2%	-6.6%		
Wage/salary trend	-6.6%	7.1%		

As of 12/31/2015, a change (+/- 0.5 percentage points) to the parameters "discount rate" and "wage/salary trend" would have had the following effects on the present value of the future payments:

2015	Chan	ge
Parameter	-0.50%	+0.50%
Discount rate	7.3%	-6.7%
Wage/salary trend	-6.7%	7.2%

Movements in obligations relating to **claims to anniversary bonuses** were as follows:

	12/31/2016	12/31/2015
in EURk		
As at 1/1	3,078	2,468
Service cost	307	253
Interest expenses	61	49
Actuarial loss	264	291
Other	(	17
As at 12/31	3,710	3,078

For employees of Austrian group companies whose employment commenced on or after 1/1/2003, contributions amounting to 1.53% of wages or salary were paid into a statutory staff severance pay fund. In the financial year under review, total contributions amounted to EUR 2,062k (prior year: EUR 1,779k).

## 31. Notes on the statement of cash flows

Changes in balance sheet items as presented in the statement of cash flows cannot be derived directly from the balance sheet, since non cash effects due to currency translation and other non cash items are eliminated.

Other non cash expenses and income include mainly unrealized foreign exchange gains or losses as well as measurement effects from receivables and inventories.

Share & Corporate Governance

#### Other notes

### 32. Risk report

As a globally active group, the KTM Industries Group is confronted with a large number of potential risks. The Executive Board and Supervisory Board are periodically informed about risks that may have a major impact on the group's business operations. Management takes timely action to avoid, minimize and hedge risks.

An internal control system adapted to the company's needs and incorporating basic principles such as segregation of duties and dual control has been integrated into the financial reporting process. Internal and external audits ensure that the processes are continually improved and optimized. Furthermore, a uniform reporting system is in place throughout the group, for the ongoing management and control of the risk management process.

Continuous growth depends on a variety of factors, such as demand behavior, product development, changes in foreign exchange rates, the general economic setting in the individual markets, prices of goods purchased from others, or employee development.

#### KTM Industries AG as an individual entity

The earnings position of KTM Industries AG is characterized by expenses associated with financing, the acquisition of equity holdings and expenses for projects, and is significantly dependent on the dividend policy of its affiliates. The equity holding in the KTM Group is currently its biggest and most essential interest.

#### Industry-specific and operational risks

The KTM Industries Group is a diversified group of companies focusing on the automotive sector. In addition to risks to which the whole group is exposed, there are also company specific risks.

**Cyclical risk:** The focus of activities of the KTM/WP Group is on the motorcycle industry. The sales opportunities for motorcycles are determined by the general economic trend prevailing in the countries and regions where motorcycle manufacturers do business. As these last years have shown, the motorcycle industry is generally a cyclical industry and is moreover subject to strong fluctuations regarding demand. This risk is counteracted by relevant market research and market forecasts, which are then taken into account in the planning process.

The Pankl Group is subjected to changes in rules in the respective racing series of the motor racing market. These ongoing changes in the rules result in increased development and testing activities for the individual racing teams. There is the risk that Pankl will not be able to respond to these challenges sufficiently, but there is also an opportunity for Pankl to further increase its market share and further strengthen its leading market position via innovations. The seasonal nature of the revenues in the individual racing classes can be influenced by the postponement of test days or season starts.

In the area of aviation, Pankl is subjected to the fluctuations of the aviation industry. In the area of civil aviation, the growth in the helicopter sector is stagnating due to the fall in the price of oil, but opportunities could arise in the engine sector for fixed wing aircraft. Military budget reductions are having a negative impact on economic development in the military sector.

Competition and pricing pressure: The market for motorcycles in industrialized countries is characterized by intense competition; KTM's strongest competitors are four Japanese, three European and, to a lesser extent, one US manufacturer, some of which possess greater financial resources, higher sales figures and larger market shares. The street motorcycle market is, in addition, characterized by high pricing pressure, and new competitors are trying to enter the market by relying on a low price strategy. Due to KTM's successful market strategy, market leadership has been achieved in Europe.

**Sales risk:** The largest individual sales markets of the KTM Group are the European market and the U.S. market. A slump in these markets could have a negative impact on the business activities of the KTM Group. Entering new markets essentially involves a cost risk for the KTM Group as, in some of these markets, the trend of sales and the political framework are difficult to assess. By collaborating with its strategic partner Bajaj Auto Ltd., India, KTM continues to work steadily towards the implementation of a global product strategy.

**Restrictions relating to motorcycling:** The revenue of the KTM/WP Group depends, inter alia, on the possible offroad uses of its motorcycles and is therefore considerably influenced by the national legal framework regulating offroad motorsport, motorcycle registration and rider's licenses in the countries where the vehicles are sold.

**Changes in the procurement market:** For the KTM Industries Group, the procurement market constitutes a risk in relation to quantity, quality and price. The KTM Industries Group reacts to these risks by continuous auditing of existing and potential suppliers by entering into long term supply contracts. The quality of the materials provided is continuously monitored.

In view of the current developments on the national and international markets, the procurement risk faced by the KTM Group mainly involves the timely introduction of suitable measures to ensure the supply of parts if suppliers become insolvent or supply bottlenecks materialize. KTM is therefore exposed to this risk only indirectly. To minimize risk and ensure the availability of materials, KTM places great emphasis on using predetermined criteria to carefully select new suppliers and on sustainably collaborating with existing suppliers and/or further developing such collaboration in stable supplier relationships with a long term approach. As the quality of KTM's products is strongly determined by the quality and characteristics of the subcomponents to be procured, particular attention is paid to the creditworthiness, operating facilities and production processes of suppliers. The continuous availability of parts is ensured by appropriate monitoring.

The Pankl Group needs high quality (raw) materials such as stainless steel and titanium and aluminum alloys for the production of individual components. The timely availability of raw materials is dependent on careful planning of future order volumes. A shortage of materials could lead to delays in production and deliveries or higher material expenses. As the company acquires a large proportion of its raw materials from abroad, it is subject to numerous risks, including economic or political disruptions, delays in transport or exchange rate fluctuations. Each of the above mentioned risks could have a negative impact on the company's business operations and EBIT.

The risk associated with the procurement markets is currently considered to be higher for the WP Group. Maintaining a supply of certain raw materials (aluminum alloys, special steels and plastic) is currently very difficult and may lead to bottlenecks. Future price trends for raw materials are difficult to predict, which may have an impact on the WP Group.

**Research and development, racing:** Competitive positioning is largely dependent on technical innovation and the introduction of new products. To this end, new trends must be identified promptly. To counteract the risk, our own products' innovative capacity must be ensured.

KTM therefore places a high value on the early recognition of motorcycle trends, on research and development regarding engineering and functionality and on researching customer wishes so as to achieve innovative product development close to the market. Racing achievements are not only an important marketing instrument for the company but also form the basis for product development and set standards for series development. Valuable experience is gathered whenever products can be tested under racing conditions at racing events. Before being introduced into series production, technical innovations are also subjected to comprehensive testing by the quality management system so as to eliminate, to the greatest extent possible, any technical defects that could have a negative effect on earnings development.

Pankl's research and development process always carries the risk that the development goals are not achieved or results are not accepted by the market. The Pankl Group counters these risks by constantly monitoring the market and carrying out development activities in close cooperation with customers.

Share & Corporate Governance

**Consolidated financial statements** 

Product liability risk: In its business environment, the KTM Industries Group is also exposed to claims for damages raised because of accidents and injuries. This applies especially to the US, where claims asserted in product liability cases involve higher amounts of liability. Corresponding insurance has been taken out to hedge these risks.

Risks due to the legal framework: As the KTM Industries Group markets its motorcycles in a large number of countries, it is exposed to the risk of changes in national regulations, terms of licenses, taxes, trade restrictions, prices, income and exchange restrictions as well as to the risk of political, social and economic instability, inflation and interest rate fluctuations. To counteract the risk, the respective regulations specific to the given country are analyzed in detail prior to market entry and continue to be monitored on an ongoing basis so as to be able to respond to any changes in a timely manner.

Compliance: In accordance with the requirements of sec. 234(b) of the Austrian Commercial Code, a corporate governance report has been drawn up. In this regard, please refer to the publication in the annual report of KTM Industries AG and/or to the KTM Industries AG website.

Business and environmental risk: Although risk cannot be fully excluded as regards forces of nature, the companies of the KTM Industries Group try to minimize the risk of production processes being affected, by providing appropriate contingency plans and insurance.

Personnel-related risks: Especially with regard to the growth course, risks may arise if key staff leave the company. Efficient personnel management as well as the constant pursuit of personnel development programs are designed to counteract the risk of managerial staff leaving the company.

The risk of a shortage of skilled staff is minimized by a comprehensive apprentice training program in our own apprentice workshop. The aim is to recruit employees from the region and to retain them in the long term.

Financial risks: With regard to financial risks (currency risks, interest rate risks, default risks as well as liquidity risks), please refer to the comments under note 33.

#### 33. Financial instruments and financial risk management

#### 33.1. Fundamentals

The KTM Industries Group holds primary and derivative financial instruments. Primary financial instruments mainly include financial assets, trade receivables, credit balances with credit institutions, liabilities owed to banks, trade payables, financial liabilities and bonds. The portfolio of primary financial instruments is shown in the consolidated balance sheet and described in the notes to the Consolidated Financial Statements.

Derivative financial instruments are generally used to hedge existing risks relating to interest rate changes and foreign currency. The use of derivative financial instruments is subject to appropriate authorization and control procedures in the Group. Linkage to a hedged item is mandatory; trading transactions are not permitted.

Purchases and sales of all financial instruments are recognized as at the settlement date.

As a matter of principle, financial instruments are measured at cost upon initial recognition. The financial instruments are derecognized if the rights to payments from the investment have expired or have been transferred and the group has essentially transferred all the risks and opportunities associated with their ownership.

### 33.2. Classification and fair value

The fair value of a financial instrument is determined by means of quoted market prices for identical instruments in active markets (Level 1). If no quoted market prices in active markets are available for the instrument, the fair value is determined by means of measurement techniques for which the material inputs are based exclusively on observable market data (Level 2). In all other cases, the fair value is determined on the basis of measurement techniques for which at least one material input is not based on observable market data (Level 3).

Reclassifications from one level to another are taken into account at the end of the reporting period. There were no transfers between levels in the financial year.

The table below shows the carrying amounts and fair values of financial assets (financial instruments shown on the assets side) by class and IAS 39 measurement category. Nevertheless, it does not provide information on the fair value or measurement level of financial assets not measured at fair value, where the carrying amount is a reasonable approximation of fair value or where the asset is an equity instrument measured at the cost of acquisition.

	Carrying			Fair v		
	amount 12/31/2016	Fair value <sup>-</sup> 12/31/2016	Level 1	Level 2	Level 3	Total
in EURk						
Loans and receivables						
Cash and cash equivalents	251,578					
Trade receivables	121,873					
Receivables from affiliated companies	2,055					
Other financial assets (current and non-current)	50,030					
Financial assets - lendings	1,970					
Total	427,506					
Available for sale						
Other non-current financial assets	3,756					
Total	3,756					
Held for trading						
Other current assets - securities	2,047	2,047	2,047	0	0	2,047
Total	2,047					
Fair value - Hedging instruments						
Other current assets - derivatives with positive market value	3,169	3,169	0	3,169	0	3,169
Total	3,169					
Total	436,478					

Share & Corporate Governance

	Carrying			Fair v	alue	
	amount 12/31/2015	Fair value <sup>-</sup> 12/31/2015	Level 1	Level 2	Level 3	Total
in EURk						
Loans and receivables						
Cash and cash equivalents	135,124					
Trade receivables	110,831					
Receivables from affiliated companies	6,189					
Other financial assets (current and non-current)	26,179					
Financial assets - lendings	2,045					
Total	280,368					
Available for sale						
Other non-current financial assets	17,906					
Total	17,906					
Held for trading						
Other current assets - securities	1,636	1,636	1,636	0	0	1,636
Total	1,636					
Fair value - Hedging instruments						
Other current assets - derivatives with positive market value	3,573	3,573	0	3,573	0	3,573
Total	3,573					
Total	303,483					

Receivables sold in connection with the ABS program currently in place at KTM are fully derecognized in accordance with the rules under IAS 39. Under the ABS program, trade receivables insured on a revolving monthly basis are sold up to a maximum volume of EUR 75,000k (prior year: EUR 75,000k). As at the reporting date, trade receivables of EUR 54,071k (prior year: EUR 55,067k) had been sold to third parties. The agreement was entered into in 2012 and amended in 2014 and 2015. It runs until 2022. KTM continues to bear a risk from credit risk related defaults up to a contractually stipulated amount. As at 12/31/2016, the maximum ensuing risk of loss was EUR 391k (prior year: EUR 385k). The expected loss is recorded as a liability and expensed at the time of sale. The carrying amount of the ongoing commitment was EUR 391k (prior year: EUR 385k) as at 12/31/2016 and is disclosed under other current liabilities. The carrying amount represents the fair value of the ongoing commitment. Expenses of EUR 6k (prior year: EUR 43k) were recognized through profit or loss in the period under review; the cumulative total since the inception of the agreement is EUR 391k (prior year: EUR 385k). The volume is not subject to any material fluctuations.

In addition, there is a factoring arrangement within the KTM Industries Group for a maximum volume of EUR 2,500k (prior year: EUR 2,500k). The receivables sold in connection with those contracts amounted to EUR 1,247k (prior year: EUR 479k) as at the reporting date and are fully derecognized in accordance with the rules under IAS 39 due to the transfer of control.

The table below shows the carrying amounts and fair values of financial liabilities (financial instruments shown on the liabilities side), broken down by class and IAS 39 measurement category. However, it does not provide information in relation to financial liabilities not measured at fair value if the carrying amount is a reasonable approximation of fair value.

	Carrying amount 12/31/2016			Fair v	alue		
		Fair value <sup>-</sup> 12/31/2016	Level 1	Level 2	Level 3	Total	
in EURk							
At amortized cost							
Interest-bearing liabilities	463,834	481,474	0	0	481,474	481,474	
Bonds	150,700	156,835	146,512	0	10,323	156,835	
Liabilities under finance leases	1,641						
Trade payables	130,864						
Liabilities to affiliated companies	1,859						
Other financial liabilities (current and non-current)	55,098						
Total	803,996						
Held for trading							
Other financial liabilities - derivatives with negative market value	147	147	0	147	0	147	
Total	147						
Fair value - Hedging instruments  Other financial liabilities - derivatives with negative market value (cash flow hedge)	7,518	7,518	0	7,518	0	7,518	
Total	7,518						
Total	811,661						
	Carrying			Fair v	alue		
	amount 12/31/2015	Fair value 12/31/2015	Level 1	Level 2	Level 3	Total	
in EURk							
At amortized cost							
Interest-bearing liabilities	329,556	342,171	0	0	342,171	342,171	
Bonds	170,507	178,500	167,903	0	10,597	178,500	
Liabilities under finance leases	22,504						
Trade payables	111,399						
Liabilities to affiliated companies	2,158						
Other financial liabilities (current and non-current)	41,346						
Total	677,470						

	Carrying		Fair value			
	amount 12/31/2015	Fair value <sup>-</sup> 12/31/2015	Level 1	Level 2	Level 3	Total
in EURk						
Held for trading						
Other financial liabilities - derivatives with negative market value	645	645	0	645	0	645
Total	645					
Fair value - Hedging instruments						
Other financial liabilities - derivatives with negative market value (cash flow hedge)	2,923	2,923	0	2,923	0	2,923
Total	2,923					
Total	681,038				,	

### Fair value determination

The table below shows the measurement techniques used to determine fair value as well as the significant unobservable input factors used.

# Financial instruments measured at fair value

Туре	Measurement technique	Significant unobservable input factors	Connection between significant unobservable input factors and measurement at fair value
Forward currency transactions and interest rate swaps	Market comparison method: The fair values are based on price quotations made by banks. Similar contracts are traded on an active market and the price quotations reflect the actual transaction costs for similar instruments.	Not applicable	Not applicable
Securities	Securities are measured at the current stock exchange price on the reporting date.	Not applicable	Not applicable

# Financial instruments not measured at fair value

Туре	Measurement technique	Significant unobservable input factors
Bonds	Exchange listed bonds are measured at the closing price on the reporting date and/or discounted cash flows.	Not applicable
Financial liabilities	Discounted cash flows	Risk premium for own credit risk

#### Set-off of financial assets and liabilities

The group enters into set off agreements with banks in connection with derivatives. Generally, the amounts owed under such agreements by each counterparty on a given day for all outstanding transactions in the same currency are aggregated into a single net amount payable by one party to the other. In certain cases — e.g. when a credit event such as a default occurs — all outstanding transactions under the agreement are terminated, their value as of termination is determined and only a single net amount is payable for settling all transactions. These items are not set off in the balance sheet, since the net set off of multiple transactions under the same framework agreements does not generally occur.

KTM paid a one off security deposit of EUR 4,707k in relation to the Munderfing logistics center (disclosed as a finance lease in the prior year) and made ongoing monthly deposit payments totaling EUR 53k to the lessor. According to the terms of the lease contract, these deposits were to be returned to the lessee on termination of the lease. In accordance with IAS 32.42, the deposit was therefore set off against the liability under the finance lease. As stated in Note 34, the finance lease was canceled ahead of term in the 2016 financial year.

The bonded loan terminated with effect from 1/16/2017, with a value of EUR 32,000k, was reported in the balance sheet as being offset against existing bank credit as of 12/31/2016 in the amount of EUR 32,000k. Please refer to Note 26 for more information.

The tables below show financial assets and liabilities that have actually been offset along with amounts that are subject to a set off agreement but which have not been set off as they do not fulfill the criteria for set off prescribed under IFRS.

Financial assets 2016	Financial assets (gross))	Offset balance items (gross))	Accounted financial assets (net)	Effect of general offsetting agreements	Net amounts
in EURk					
Cash	283,578	-32,000	251,578	0	251,578
Other financial assets Derivatives with positive market value Forward currency transactions	3.169	0	3.169	-2.043	1.126
Total	286,747	-32,000	254,747	-2,043	252,704
Financial liabilities 2016	Financial Liabilities (gross)	Offset balance items (gross)	Accounted financial assets (net)	Effect of general offsetting agreements	Net amounts
in EURk					
Financial liabilities	648,175	-32,000	616,175	0	616,175
Other financial liabilities Derivatives with negative market value					
Forward currency transactions	6,503	0	6,503	-2,043	4,460
Interest rate swaps	1,162	0	1,162	0	1,162
Total	655,840	-32,000	623,840	-2,043	621,797

Financial assets 2015	Financial assets (gross))	Offset balance items (gross))	Accounted financial assets (net)	Effect of general offsetting agreements	Net amounts
in EURk					
Other receivables	4,760	-4,760	0	0	0
Other financial assets Derivatives with positive market value Forward currency transactions	3,573	0	3,573	-1,143	2,430
Total	8,333	-4,760	3,573	-1,143	2,430
			Accounted	Effect of	
Financial liabilities 2015	Financial Liabilities (gross)	Offset balance items (gross)	financial assets (net)	general offsetting agreements	Net amounts
Financial liabilities 2015 in EURk	Liabilities	balance items	assets	general offsetting	Net amounts
	Liabilities	balance items	assets	general offsetting	Net amounts 22,504
in EURk	Liabilities (gross)	balance items (gross)	assets (net)	general offsetting agreements	
in EURk Liabilities from finance leases Other financial liabilities	Liabilities (gross)	balance items (gross)	assets (net)	general offsetting agreements	
in EURk Liabilities from finance leases Other financial liabilities Derivatives with negative market value	Liabilities (gross) 27,264	balance items (gross) -4,760	assets (net) 22,504	general offsetting agreements 0	22,504

The table below shows the net profit or loss from the financial instruments by IAS 39 measurement category. The results shown include net gains/losses, total interest income/expenses and impairment losses:

2016	From interest	From subsequent measurement to fair value	From allowance	From disposal income	Net income (total)
in EURk					
Loans and receivables	2,743	0	-2,322	-172	249
Held for sale	68	-43	-718	0	-693
Fair value - Hedging instruments and held-for-trading	-143	531	0	0	388
At amortized cost	-18,041	0	0	0	-18,041
Total	-15,373	488	-3,040	-172	-18,097

2015	From interest	From subsequent measurement to fair value	From allowance	From disposal income	Net income (total)
in EURk					
Loans and receivables	1,525	0	-613	-300	612
Held for sale	64	0	-2,925	0	-2,861
Fair value - Hedging instruments and held-for-trading	-621	598	0	0	-23
At amortized cost	-15,331	0	0	0	-15,331
Total	-14,363	598	-3,538	-300	-17,603

The change in the value adjustment to loans and receivables is shown under the other operating expenses. The part with no impact on the income statement of subsequent fair value measurement of the financial assets available for sale is recognized in the fair value reserve for AfS securities. The remaining components of the net result are included in financial income and expenses.

#### 33.3. Financial risk management

#### Principles of financial risk management

The KTM Industries Group is subject to credit, market, currency and liquidity risks regarding its assets, liabilities and planned transactions. Financial risk management is aimed at controlling and limiting those risks. The Executive Board and the Supervisory Board are informed on a regular basis about risks that can have a major impact on the group's business operations.

The principles of financial risk management are laid down and monitored by the Supervisory Board as well as by the Executive Board. Group treasury and the decentralized treasury units are in charge of implementation. The KTM Industries Group utilizes derivative financial instruments to hedge the financial risks described below. The aim is to hedge operative cash flows against exchange rate and/or interest rate fluctuations. The hedging horizon generally covers current open items and any transactions planned for the next twelve months. In exceptional cases, strategic hedge positions involving longer time periods may be entered into in consultation with the Supervisory Board.

### **Currency risks**

As an enterprise doing business on a global scale, the KTM Industries Group is influenced by general global economic data such as changes in currency rates or developments in the financial markets. As the US dollar represents the highest individual foreign currency risk faced by the KTM Group, movements in the US dollar exchange rate are of particular importance to the development of the group's revenue and income. Approximately 24 % of revenues were earned in US dollars in the 2016 financial year (prior year: 25 %). Such currency shifts can for the most part be offset over at least one model year by taking currency hedging measures and, in particular, employing hedging strategies; for the financial year 2016, the US dollar business was hedged by means of positions involving EUR/USD rates ranging from 1.0735 to 1.1495.

The group is exposed to further currency risks where financial assets and liabilities are settled in a currency other than the local currency of the relevant company. The companies of the group predominantly do their invoicing in local currency and largely take out financing in local currency. Financial investments are primarily made in the local currency of the investing group company. For these reasons, most resulting currency positions will be closed out naturally.

In addition to its investments in Austria, the KTM Industries Group also makes international investments outside the Eurozone, even if to a limited extent overall. Exchange rate fluctuations, particularly between the Euro, the US Dollar and currencies of Austria's neighboring countries, can have an adverse effect on the value of such interests.

Sensitivity analyses have been performed on currency risks in relation to financial instruments in order to show the effects that hypothetical changes in the exchange rates have on profit or loss (after taxes) and on the consolidated equity. The relevant balances as of the reporting date and foreign currency purchases and sales budgeted for the 2017 financial year were used as a basis. It was assumed that the risk faced on the reporting date essentially represents the risk present during the financial year. The group tax rate of 25 % was used as the tax rate. Furthermore, it was assumed in the analysis that all other variables, particularly interest rates, remain constant. Currency risks relating to financial instruments of a monetary nature that are denominated in a currency other than the functional currency were included in the analysis.

Currency risks relating to euro positions in subsidiaries whose functional currency is not the euro were attributed to the currency risk of the subsidiary's functional currency. Risks from foreign currency positions apart from the euro were aggregated at group level. Exchange rate related differences due to the translation of financial statements into the group currency were disregarded.

A sensitivity analysis is conducted for currency risk. In this respect, effects of changes in the exchange rate of  $\pm 10\%$  are shown on profit or loss, other income, and equity.

The KTM Industries Group bases the analysis on the following assumptions:

Share & Corporate Governance

- For the sensitivity of profit or loss, the Group's bank balances, receivables and payables are considered, as are future receipts and payments in foreign currency that are not accounted for in the functional currency of the group company. Account is also taken of open derivatives on cash flow hedges where the hedged item has already been realized on the reporting date (recognized as income).
- For the sensitivity of other income, account is taken of open derivatives from cash flow hedges where the hedged item has not yet been realized on the reporting date (movements are not recognized in profit or loss). The exposure corresponds to the notional amount of the open derivatives.

Increase (+) / decrease (-)	10% incr	ease	10% devaluation		
in EURk	12/31/2016	12/31/2015	12/31/2016	12/31/2015	
Change in net result	6,383	2,499	-7,953	-3,218	
Change in currency-related cash flow hedge provision	-11,704	-7,307	14,305	8,930	
Change in equity	-5,321	-4,808	6,352	5,712	

#### Interest rate risks

Financial instruments on both the assets side and the liabilities side mainly carry interest at variable rates. Thus the risk consists in rising interest expenses or falling interest income resulting from an adverse change in market interest rates.

The KTM Industries Group has refinanced part of its debt at variable rates and is thus exposed to the risk of interest rate fluctuations on the market. Regular monitoring of the money and capital markets and, in some cases, the use of interest rate swaps (fixed interest rate payer swaps) serve to respond to this risk. Under the interest rate swaps entered into, the entity receives variable interest payments and, in return, pays fixed interest on the notional amounts of the contracts entered into.

Interest rate risks thus result mainly from primary financial instruments carrying interest at variable rates (cash flow risk). Sensitivity analyses were performed on the interest rate risks of these financial instruments in order to show the effects that hypothetical changes in the market interest rate level have on profit or loss (after tax) and on the consolidated equity. The relevant balances as of the reporting date were used as a basis. It was assumed that the risk faced on the reporting date essentially represents the risk present during the financial year. The group tax rate of 25 % was used as the tax rate. Furthermore, it was assumed in the analysis that all other variables, particularly exchange rates, remain constant.

A change of 50 basis points would have the following effects:

Increase (+) / decrease (-)	Increase by	/ 50 BP	Decrease by 50 BP		
in EURk	12/31/2016	12/31/2015	12/31/2016	12/31/2015	
Change in net result	109	16	36	-17	
Change in interest-related cash flow hedge provision	261	412	-266	-420	
Change in equity	370	428	-230	-437	

#### Default risks (credit risks)

The default risk is the risk of one party to a financial instrument causing the other party to incur financial loss by not being able to meet a payment obligation.

The risk of default on receivables from customers may be rated as low, as ongoing checks of the creditworthiness of new and existing customers are performed and collateral is requested. This takes place by means of credit insurance and bankable security (guarantees, letters of credit). The default risks and related controls are defined in internal guidelines.

Moreover, derivative financial instruments expose the group to a credit risk that arises if the counterparties fail to fulfill their contractual agreements. The counterparties are international financial institutions. The default risk on derivative financial instruments with positive market value is limited to their replacement cost; as all the counterparties are banks of good creditworthiness, the default risk can be classified as low.

On the assets side, the amounts reported also represent the maximum default risk. In addition, there are no general set off agreements, with the exception of the set off agreement described under note 33.2 to the consolidated financial statements.

The carrying amounts of the receivables comprise the following:

	Carrying amount 12/31/2016	Including: Neither impai- red nor past due on closing date	ai- ast Including: Not impaired as of the closing ing date and past due within the following time				Impaired
in EURk			Less than 30 days	Between 30 and 60 days	Between 60 and 90 days	More than 90 days	
Trade receivables	121,873	98,814	15,516	2,564	1,079	2,455	1,445
Receivables from affiliated companies	2,055	1,361	256	54	183	201	0
Other financial assets (current and non-current)	50,030	49,174	483	81	96	196	0
Financial assets - lendings	1,970	1,970	0	0	0	0	0
Total	175,928	151,319	16,255	2,699	1,358	2,852	1,445
	Carrying amount 12/31/2015	Including: Neither impai- red nor past due on closing date	Including: Not impaired as of the closing date and past due within the following time				Impaired
in EURk			Less than 30 days	Between 30 and 60 days	Between 60 and 90 days	More than 90 days	
Trade receivables	110,831	86,742	13,658	2,605	1,752	3,266	2,808
Receivables from affiliated companies	6,189	5,476	170	163	49	331	0
Other financial assets (current and non-current)	26,179	25,604	205	30	47	293	0
Financial assets - lendings	2.045	2.045	Λ	N	Ω	Λ	Ω
· maneral access formanings	2,043	2,043			0		

As regards the current portfolio of trade and other receivables that are neither impaired nor past due, there are no indications as of the reporting date that the debtors will not meet their payment obligations.

#### Liquidity risks

It is a material objective of financial risk management in the KTM Industries Group to ensure solvency and financial flexibility at all times. Factors contributing to liquidity risks include, in particular, proceeds from revenues being below the planning assumptions due to weaker demand. For this purpose, the group maintains a liquidity reserve in the form of unused credit lines (cash credits and guarantee credits) and, if needed, in the form of cash in banks of high creditworthiness. Top priority is given to ensuring liquidity over the short and medium term. Another major control parameter is the maximization of free cash flow by cost-cutting measures, proactive working capital management and reduced investment expenditure. From today's perspective, sufficient commitments have been given concerning the creditworthiness of our strategic financing partners and thus the security of short term liquidity reserves. Non current liquidity requirements are met by the issuance of shares and bonds and by taking out bank loans.

The contractually agreed (undiscounted) cash flows (payments of interest and principal) and the remaining terms to maturity of the financial liabilities comprise the following:

	Carrying amount	Ca	ısh flow 20	17	Cash	flow 2018-	2021	Cash	flow from	2022
in EURk	12/31/2016	Fixed interest	Variable interest	Repay-		Variable interest	Repay-	Fixed interest	Variable interest	Repay- ment
At amortized cost										
Interest-bearing liabilities	463,834	6,237	1,204	97,082	17,529	3,157	212,188	10,289	1,364	155,177
Bonds	150,700	4,176	0	93,100	2,036	0	57,800	0	0	0
Liabilities under finance leases	1,641	0	15	572	0	22	1,069	0	0	0
Trade payables	130,864	0	0	130,864	0	0	0	0	0	0
Liabilities to affiliated companies	1,859	0	0	1,859	0	0	0	0	0	0
Other financial liabilities (current and non-current)	55,098	0	0	51,446	0	0	3,652	0	0	0
Total	803,996	10,413	1,219	374,923	19,565	3,179	274,709	10,289	1,364	155,177
Held for trading										
Other financial liabilities - derivatives with negative market value	147	0	0	147	0	0	0	0	0	0
Total	0	0	0	147	0	0	0	0	0	0
Fair value - Hedging in	nstruments									
Other financial liabilities - derivatives with negative market value (cash flow hedge)	7,518	273	0	6,716	818	0	255	0	0	0
Total	7,518	273	0	6,716	818	0	255	0	0	0
Total	811,661	10,686	1,219	381,786	20,383	3,179	274,964	10,289	1,364	155,177

	Carrying amount	Ca	sh flow 20	16	Cash f	flow 2017 to	n 2020	Cash	flow from	2021
in EURk	12/31/2015	Fixed interest	Variable interest	Repay- ment	Fixed interest		Repay- ment	Fixed	Variable interest	Repay- ment
At amortized cost										
Interest-bearing liabilities	329,556	4,275	1,409	55,126	12,329	4,017	218,473	6,013	286	56,189
Bonds	170,507	7,582	0	1,010	7,623	0	170,000	0	0	0
Liabilities under finance leases	22,504	4	404	1,207	0	1,415	3,998	0	2,230	17,299
Trade payables	111,399	0	0	111,399	0	0	0	0	0	0
Liabilities to affiliated companies	2,158	0	0	2,158	0	0	0	0	0	0
Other financial liabilities (current and non-current)	41,346	0	0	35,098	0	0	921	0	0	5,327
Total	677,470	11,861	1,813	205,998	19,952	5,432	393,392	6,013	2,516	78,815
Held for trading										
Other financial liabilities - derivatives with negative market value	645	141	0	0	0	0	500	0	0	0
Total	645	141	0	0	0	0	500	0	0	0
Fair value - Hedging in	struments									
Other financial liabilities - derivatives with negative market value (cash flow hedge)	2,923	786	0	1,780	863	0	0	0	0	0
Total	2,923	786	0	1,780	863	0	0	0	0	0
Total	681,038	12,788	1,813	207,778	20,815	5,432	393,892	6,013	2,516	78,815

The table includes all financial instruments that were held at the reporting date and for which payments had already been contractually agreed. Budgeted figures for any additional future financial liabilities are not included. Working capital loans were assumed to have an average term to maturity of 12 months; these loans are regularly renewed and, from an economic point of view, are available for a longer period of time. Foreign exchange balances were converted using the closing rate. Variable interest payments from the financial instruments were determined on the basis of the last interest rate that was set before the reporting date. Financial liabilities repayable at any time are always assigned to the earliest maturity band.

## 33.4. Derivatives and Hedges

The group essentially enters into derivative financial instruments (forward currency transactions and interest rate swaps) to hedge foreign currency and interest rate risk.

In cash flow hedge accounting, both variable future cash flows arising from non current liabilities with maturity dates up to 2020 and future operating cash flows (receipts as well as payments) planned for the next 12 months are hedged.

The following derivative financial instruments used as **hedging instruments** are employed as of 12/31/2016:

	Notional		_	_	_
	amount 12/31/2016	Market values 12/31/2016	Exposures 12/31/2016	Term Up to 1 year	Term 1- 5 years
Currency	in 1000	in EURk	in EURk		,
	Local currency				
Forward currency transaction					
USD	135,800	-4,625	183,020	118,800	17,000
JPY	2,591,755	-551	41,064	2,591,755	0
CAD	50,700	-634	56,570	49,700	1,000
GBP	40,250	2,637	69,359	39,250	1,000
CHF	18,900	-198	23,848	18,900	0
SEK	111,600	72	19,941	111,600	0
MXN	0	0	0	0	0
DKK	10,250	0	2,694	10,250	0
PLN	19,250	61	10,428	19,250	0
NOK	48,200	-72	8,160	48,200	0
CZK	83,450	9	9,123	83,450	0
ZAR	50,000	-60	19,585	50,000	0
Interest rate swaps	35,718	-989	0	854	34,864
	Notional				
	Notional amount 12/31/2015	Market values 12/31/2015	Exposures 12/31/2015	Term Up to 1 year	Term 1- 5 years
Currency	amount 12/31/2015 in 1000				
•	amount 12/31/2015 in 1000 Local currency	12/31/2015	12/31/2015		
Forward currency transaction	amount 12/31/2015 in 1000 Local currency	<b>12/31/2015</b> in EURk	<b>12/31/2015</b> in EURk	Up to 1 year	
Forward currency transaction USD	amount 12/31/2015 in 1000 Local currency is 67,000	12/31/2015	12/31/2015 in EURk 81,199		<b>1- 5 years</b> 0
Forward currency transaction USD JPY	amount 12/31/2015 in 1000 Local currency as 67,000 2,310,000	12/31/2015 in EURk -817 422	12/31/2015 in EURk 81,199 26,853	67,000 2,310,000	1- 5 years 0 0
Forward currency transaction USD JPY CAD	amount 12/31/2015 in 1000 Local currency is 67,000 2,310,000 37,470	12/31/2015 in EURk  -817 422 1,505	12/31/2015 in EURk 81,199 26,853 34,263	67,000 2,310,000 37,470	0 0
Forward currency transaction USD JPY CAD GBP	amount 12/31/2015 in 1000 Local currency is 67,000 2,310,000 37,470 32,860	12/31/2015 in EURk  -817 422 1,505 700	12/31/2015 in EURk 81,199 26,853 34,263 48,520	67,000 2,310,000 37,470 32,860	0 0 0
Forward currency transaction USD JPY CAD GBP CHF	amount 12/31/2015 in 1000 Local currency is 67,000 2,310,000 37,470 32,860 18,590	12/31/2015 in EURk  -817 422 1,505 700 236	12/31/2015 in EURk 81,199 26,853 34,263 48,520 20,843	67,000 2,310,000 37,470 32,860 18,590	0 0
Forward currency transaction USD JPY CAD GBP	amount 12/31/2015 in 1000 Local currency is 67,000 2,310,000 37,470 32,860 18,590 117,000	12/31/2015 in EURk  -817 422 1,505 700	12/31/2015 in EURk 81,199 26,853 34,263 48,520	67,000 2,310,000 37,470 32,860 18,590 117,000	0 0 0
Forward currency transaction USD JPY CAD GBP CHF	amount 12/31/2015 in 1000 Local currency is 67,000 2,310,000 37,470 32,860 18,590	12/31/2015 in EURk  -817 422 1,505 700 236	12/31/2015 in EURk 81,199 26,853 34,263 48,520 20,843	67,000 2,310,000 37,470 32,860 18,590	0 0 0 0
Forward currency transaction USD JPY CAD GBP CHF SEK	amount 12/31/2015 in 1000 Local currency is 67,000 2,310,000 37,470 32,860 18,590 117,000	12/31/2015 in EURk  -817 422 1,505 700 236 -117	12/31/2015 in EURk 81,199 26,853 34,263 48,520 20,843 19,842	67,000 2,310,000 37,470 32,860 18,590 117,000	0 0 0 0
Forward currency transaction USD JPY CAD GBP CHF SEK MXN	amount 12/31/2015 in 1000 Local currency is 67,000 2,310,000 37,470 32,860 18,590 117,000 56,500	12/31/2015 in EURk  -817 422 1,505 700 236 -117 181	12/31/2015 in EURk 81,199 26,853 34,263 48,520 20,843 19,842 8,884	67,000 2,310,000 37,470 32,860 18,590 117,000 56,500	0 0 0 0 0
Forward currency transaction USD JPY CAD GBP CHF SEK MXN DKK	amount 12/31/2015 in 1000 Local currency s 67,000 2,310,000 37,470 32,860 18,590 117,000 56,500 6,030	12/31/2015 in EURk  -817 422 1,505 700 236 -117 181 2	12/31/2015 in EURk 81,199 26,853 34,263 48,520 20,843 19,842 8,884 2,661	67,000 2,310,000 37,470 32,860 18,590 117,000 56,500 6,030	0 0 0 0 0
Forward currency transaction USD JPY CAD GBP CHF SEK MXN DKK PLN	amount 12/31/2015 in 1000 Local currency  \$ 67,000 2,310,000 37,470 32,860 18,590 117,000 56,500 6,030 11,350	12/31/2015 in EURk  -817 422 1,505 700 236 -117 181 2 57	12/31/2015 in EURk  81,199 26,853 34,263 48,520 20,843 19,842 8,884 2,661 6,710	67,000 2,310,000 37,470 32,860 18,590 117,000 56,500 6,030 11,350	0 0 0 0 0 0 0
Forward currency transaction USD JPY CAD GBP CHF SEK MXN DKK PLN NOK	amount 12/31/2015 in 1000 Local currency s 67,000 2,310,000 37,470 32,860 18,590 117,000 56,500 6,030 11,350 16,480	12/31/2015 in EURk  -817 422 1,505 700 236 -117 181 2 57	12/31/2015 in EURk  81,199 26,853 34,263 48,520 20,843 19,842 8,884 2,661 6,710 6,931	67,000 2,310,000 37,470 32,860 18,590 117,000 56,500 6,030 11,350 16,480	0 0 0 0 0 0 0

The following derivative financial instruments have not been hedged:

Share & Corporate Governance

	Notional amount 12/31/2016	Market values 12/31/2016	Term Up to 1 year	Term 1- 5 years
	in 1000	in EURk		
	Local currency			
Interest rate swaps	20,000	-147	20,000	0
	Notional		_	
	amount	Market values	Term	Term
	12/31/2015	12/31/2015	Up to 1 year	1- 5 years
	in 1000	in TEUR		
	Landeswährung			
Interest rate swaps	31,000	-645	11,000	20,000

#### **Forward currency transactions**

The KTM Industries Group enters into forward currency transactions essentially to hedge intended future revenue and cost of materials denominated in foreign currency against the risk of exchange rate fluctuations.

#### Interest rate swaps

At 12/31/2016, payer interest rate swaps of EUR 55,718k (prior year: EUR 111,572k) were held to reduce the volatility of variable interest payments on loans. Of these, interest rate swaps with a nominal value of EUR 20,000k (prior year: EUR 31,000k) and with a negative market value of EUR 147k (prior year: EUR 645k) were classified as "held for trading".

#### 34. Leases

#### 34.1 Finance leases

In the prior year, buildings included one asset held by the KTM Group under a finance lease. The asset in question was the logistics center at the Munderfing site, which was completed in 2015. A preemptive tender right existed to acquire the building at its residual value after expiry of the contractual term of 15 years. Outstanding lease liabilities in relation to the logistics center at Munderfing were settled with the lessor in full ahead of term in connection with the acquisition of KTM Logistikzentrum GmbH. Disclosure of the logistics center in the Group's property, plant and equipment remains unchanged, following the initial consolidation of KTM Logistikzentrum GmbH on September 16, 2016.

In December 2016, finance leases with a term of 3-5 years were entered into for tooling ("special leasing"). No interest payments were made on these leases in 2016.

The carrying amount of assets held under finance leases is as follows:

2016	Buildings	Machinery
in EURk		
Value on acquisition	0	4,743
Accumulated depreciation and amortization	0	-2,936
Carrying amount	0	1,807

2015	Buildings	Machinery
in EURk		
Value on acquisition	27,050	3,757
Accumulated depreciation and amortization	-360	-2,851
Carrying amount	26,690	906

The cash value of the minimum lease payments is as follows:

	Lease pay	ments	Cash val	ues
in EURk	12/31/2016	12/31/2015	12/31/2016	12/31/2015
Up to 1 year	590	1,489	584	1,463
2-5 years	1,091	4,910	1,057	4,660
Over five years	0	24,919	0	19,815
	1,681	31,318	1,641	25,938
less interest payments	-40	-4,054		
less deposits	0	-4.760		
Carrying amount of lease obligations	1,641	22,504		

Payment obligations under finance leases are disclosed in the consolidated statement of financial position under financial liabilities (see note 26).

Interest on finance leases of EUR 308k was recorded in the 2016 financial year (prior year: EUR 168k).

#### 34.2. Operating leases

#### **KTM Industries Group as lessee**

As well as finance leases, there are rental and leasing relationships in the KTM Industries Group whose economic content means they must be classified as operating leases. The leasing agreements include leasing installments, which are mostly based on variable interest.

Payments from lease payments (rental and lease expenses) from operating leases recorded as expenses amounted to EUR 14,079k in 2016 (previous year: EUR 13,906k).

The use of lease assets not reported under property, plant and equipment (mostly rent for properties, operating and administration buildings and storage areas, leasing of CNC machinery, vehicles and computer equipment) entails obligations to third parties totaling EUR 67,964k (previous year: EUR 62,755k) that are payable as follows:

	12/31/2016	12/31/2015
in EURk		
Up to 1 year	15,013	11,751
2-5 years	42,633	38,715
Over five years	10,318	12,289
	67,964	62,755

The definition of operating lease expenses is standardized group-wide. This item includes long-term rents for land and buildings.

The reported expenses neither include payments from subleases recognized as expenses, nor significant contingent rental payments. Most of the operating lease agreements carry interest at variable rates.

#### KTM Industries Group as lessor

Share & Corporate Governance

As well as financing and operating leases where the KTM Industries Group operates as the lessee, there are rentals and leases in the KTM Industries Group, where the group, due to the economic content of the operating lease, operates as the lessor. Operating leases are concluded for a basic period of up to 25 years. The leasing agreements include installments which are mostly subject to variable rental interest.

There are entitlements to minimum lease payments from irredeemable operating leases, which are due as follows:

	12/31/2016	12/31/2015
in EURk		
Up to 1 year	0	824
2-5 years	0	412
Over five years	0	0
	0	1,236

In the business year 2016 earnings from operating leases amounted to EUR 234k (previous year: EUR 969k).

#### 35. Future payment obligations

In the business year 2016 the Group concluded contracts to purchase intangible assets and property, plant and equipment amounting to EUR 14,082k (previous year: EUR 8,859k). In 2016 most of this obligation was due to the construction of the Pankl Group's new high-performance engine plant in Kapfenberg, amounting to EUR 10,466k and the WP Group's exhaust production facilities in Munderfing amounting to EUR 2,163k (previous year: EUR 6,445k).

#### 36. Segment reporting

The business activities of KTM Industries AG are coordinated according to the individual groups (KTM Group, WP Group, PANKL Group). The individual groups are managed separately and report to KTM Industries AG in accordance with the IFRS accounting rules. The main decision-maker for the segment report is the Executive Board of KTM Industries AG. The segment reporting is made with the segments KTM, Pankl, WP and others, according to the internal reporting.

The "Others" segment represents KTM Industries AG, K KraftFahrZeug Holding GmbH and PF Beteiligungsverwaltungs GmbH. The previous year included AGM Durmont Austria GmbH, which was deconsolidated in April 2015.

The individual segments are described in item I.

The segment key performance indicator EBIT represents operating earnings before financial results and income taxes.

For information related to multiple segments (presentation of revenues by regions and product groups) for the business year 2016 and 2015, please refer to item 6 "Revenues", and regarding products and services of each segment, please refer to item I.

None of the segments are reliant on external customers as defined in IFRS 8.34.

Trade between the segments takes place under the usual market conditions.

The segment reporting is included on page 163.

#### 37. Events after the balance sheet date

In February 2017, KTM Industries AG was informed that the main shareholder Pierer Industrie AG has sold 27,205,398 shares in KTM Industries AG to qualified investors as part of an international private placement carried out without a prospectus. This corresponds to a holding of around 12.1% of the company's share capital. Additionally, shares amounting to around 0.9% of the company's share capital were sold by third parties. Pierer Industrie AG continues to hold around 62.8% of the share capital of KTM Industries AG.

In February 2017, KTM Industries AG was notified of the positive outcome of arbitration on the sale of the Peguform Group. The proceedings that has been pending for nearly four years at a German arbitration tribunal in relation to warranty claims arising from the sale of the Peguform Group in 2012 were decided entirely in favor of PF Beteiligungsverwaltungs GmbH, a wholly owned subsidiary of KTM Industries AG. The tribunal rejected the purchaser's action as unjustified. The remaining purchase price of around EUR 20.3 million, which has been held in a trust account since the sale of the holding, will now be paid in full to the KTM Industries group of companies.

Further events after 12/31/2016 that are relevant to the assessment of assets and liabilities, are either taken into account in the present report or unknown.

#### 38. Related party disclosures

On the reporting date of December 31, 2016, 74.89% of the shares in KTM Industries AG were held by Pierer Industrie AG, Wels. In turn, Pierer Industrie AG is wholly owned by Pierer Konzerngesellschaft mbH, Wels. The sole shareholder of Pierer Konzerngesellschaft mbH, Wels is Stefan Pierer.

Stefan Pierer holds the following important positions in the Pierer Konzerngesellschaft mbH Group:

- Member of the Executive Board of Pierer Industrie AG, Wels
- Chairman of the Executive Board of KTM Industries AG, Wels
- Chairman of the Executive Board of KTM AG, Mattighofen
- Chairman of the Supervisory Board of Pankl Racing Systems AG, Kapfenberg
- Deputy Chairman of the Supervisory Board of WP AG, Munderfing
- Chairman of the Supervisory Board of Wirtschaftspark Wels Errichtungs- und Betriebs-Aktiengesellschaft, Wels
- Member of the Supervisory Board of ATHOS Immobilien Aktiengesellschaft, Linz (until March 9, 2017)

In the business year 2016 KTM Industries AG purchased a total of 38.48% of shares in Pankl Racing Systems AG worth EUR 36,066k from Pierer Industrie AG and Pierer Konzerngesellschaft mbH. A further 0.2% of the shares were purchased by third parties. KTM Industries AG's holding in Pankl Racing Systems AG thus increased from 55.85% (12/31/2015) to 94.53% (12/31/2016). This substantial increase will strengthen the strategic positioning of the Pankl Group within the KTM Industries Group in the long term.

Also, in July 2016, 24% of the shares in WP AG were sold within the group by KTM Industries AG to KTM AG. As a result of this transaction and the purchase of 10.38% of WP shares by third parties, KTM Industries AG's (direct and indirect) holding in WP AG fell slightly from 89.48% (12/31/2015) to 88.26% (12/31/2016).

KTM Industries AG and WP AG sold a total of 6% of their shares in WP Immobilien GmbH to P Immobilienverwaltung GmbH.

Also in the business year 2016, a property not required for operational purposes was sold for EUR 4,722k to PIERER IMMOREAL GmbH. The purchase price was paid in April 2016.

Due to the strategic orientation of the KTM Industries Group towards the niche automotive sector, Network Performance Channel GmbH, Germany, was sold to Pierer Industrie AG.

In February 2016 KTM Industries AG granted AGM Durmont Austria GmbH a capital contribution of EUR 1,817k.

Share & Corporate Governance

To increase its equity and finance the purchases in 2016 in its core holdings KTM, Pankl and WP, with a total investment volume of EUR 58,995k, KTM Industries AG issued a subordinated 5.00% bond with no fixed term (perpetual bond) of EUR 60,000k. This perpetual bond was signed by Pierer Industrie AG, does not require publication of a prospectus and is listed in the Group equity in the IFRS consolidated financial statements. Interest amounting to EUR 1,414k occurred during the business year, which will become a cash item in 2017.

As of 12/31/2016, liabilities amounting to EUR 8k were owed to Pierer Industrie AG (previous year: EUR 18k) as well as unpaid receivables of EUR 6k (previous year: EUR 11k) from current settlements and services. In the business year 2016 no receivables are owed to Pierer Industrie AG from share sales (previous year: EUR 3.150k). Additionally, revenue was accrued with Pierer Industrie AG amounting to EUR 467k (previous year: EUR 438k) as well as expenditure of EUR 45k (previous year: EUR 469k).

A cooperation with the Indian Bajaj Group has been in place since 2007. The Bajaj Group is India's second largest manufacturer of motorcycles and three-wheelers, selling approximately 3.89 million units in the last financial year (reporting date: 3/31/2016). The cooperation focuses on the joint development of entry level street motorcycles, which are produced in India and distributed under the KTM brand by both companies in their respective core markets.

Rajiv Bajaj, Deputy Chairman of the Supervisory Board, is the General Manager of Bajaj Auto Ltd., Pune, India. Srinivasan Ravikumar, a member of the Supervisory Board, is a director of Bajaj Auto International Holdings B.V., Amsterdam, Netherlands, and President of Business Development and Assurance at Bajaj Auto Ltd. Bajaj Auto International Holdings B.V., Amsterdam, Netherlands, a subsidiary of Bajaj Auto Ltd., Pune, India, held 47.99 % of KTM AG as at 12/31/2016. As at 12/31/2016, accounts receivable from Bajaj Auto Ltd., Pune, India (including receivables from payments made in advance) stood at EUR 4,255k, while accounts payable to the same company stood at EUR 2k (prior year: receivables of EUR 227k and payables of EUR 2,735k). Bajaj Auto International Holdings B.V. granted KTM AG a short-term arm's-length, interest-bearing loan of EUR 5,000k due on 3/31/2015, which was repaid as agreed during 2015. Bajaj Auto International Holdings B.V. granted KTM AG a short-term arm's-length, interest-bearing loan of EUR 10,000k from 10/24/2016 to 12/22/2016. Additionally, the cooperation with the Bajaj Group incurred expenses amounting to EUR 65,452k (previous year: EUR 74,493k).

Motorcycles and spare parts are supplied at standard trading conditions to KTM New Zealand Ltd. and KTM Middle East Al Shafar LLC, two general importers in the KTM Group that are accounted under the equity method. Motorcycles and spare parts are supplied at standard trading conditions to authorized KTM dealers in which the KTM Group holds minority investments and which are accounted as other non-current financial assets.

KTM Asia Motorcycle Manufacturing Inc., Philippines, was jointly founded in June 2016 in partnership with Ayala Corp. The KTM Group holds 26% of the company. The company will begin assembling KTM motorcycles in the Philippines from CKD (completely knocked down) kits in mid-2017. The company was not yet operationally active as of December 31, 2016.

In 2015, Wohnbau-west Bauträger Gesellschaft m.b.H., a direct subsidiary of Pierer Konzerngesellschaft mbH, provided services as general contractor in relation to the planning and construction of the KTM logistics center in Munderfing on behalf of Oberbank Mattigtal Immobilienleasing GmbH (now KTM Logistikzentrum GmbH), with which KTM Immobilen GmbH concluded a finance lease agreement on arm's-length terms. Construction services supplied by Wohnbau-west Bauträger Gesellschaft m.b.H. amounted to EUR 14,730k in 2015.

Mattighofen Museums-Immobilien GmbH, established in 2015, is owned by Pierer Konzerngesellschaft GmbH (51 %) and KTM Immobilien GmbH (49 %). Receivables of EUR 17k existed as at 12/31/2016 (prior year: EUR 17k). In the business year 2016, KTM Immobilien GmbH paid a capital contribution of EUR 2,300k to Mattighofen Museums-Immobilien GmbH. The amount was proportionate to the size of its shareholding.

KTM AG has granted an arm's-length interest-bearing loan to TRUE Management & Investment GmbH, which is within the sphere of influence of Hubert Trunkenpolz, a member of the Executive Board. The loan has a maturity date of 12/31/2017, subject to annual extension options up to a final date of 2/28/2018. Loan receivables of EUR 100k were recognized as at the reporting date.

Gerald Kiska serves on the Supervisory Board of KTM Industries AG, Wels, and acts as managing shareholder of Kiska GmbH, Anif, in which KTM AG, Mattighofen, holds an interest of 26.0 %. Mr. Kiska also serves as chief executive officer of KTM Technologies GmbH, Anif. Expenses of EUR 13,852k were incurred for services provided by Kiska GmbH, Anif, during the business year (previous year: EUR 12,278k) as well as income of EUR 620k (previous year: EUR 684k). As of 12/31/2016, accounts payable to Kiska GmbH stood at EUR 3,488k (previous year: EUR 3,722 k).

Due to the sale in the business year 2016 of Pierer Industrie AG's holdings in All for One Steeb AG amounting to 25.07% All for One is no longer classified as an affiliated company. All for One Steeb AG performed IT consultancy services for the KTM Industries Group in the previous year amounting to EUR 5,435k. As of the balance date December 31, 2015, All for One Steeb AG was owed payables amounting to EUR 1,361k.

In the business year 2016, the two (indirect and direct) shareholders Pierer Industrie AG and Pierer Konzerngesellschaft mbH received dividends from KTM Industries AG of EUR 5,202k from the previous business year 2015.

Other business transactions and outstanding balances with affiliated companies and persons were as follows:

2016	Receivables	Liabilities	Income	Expenses
in EURk				
Shareholders (direct and indirect)	355	1,487	413	6,011
Investments accounted for using the equity method	2,961	0	6,213	955
Other affiliated companies	3,221	601	9,110	6,756
	6.537	2.088	15.737	13.722

2015	Receivables	Liabilities	Income	Expenses
in EURk				
Shareholders (direct and indirect)	10	1,657	649	5,424
Investments accounted for using the equity method	3,652	86	11,618	672
Other affiliated companies	4,952	737	13,116	5,368
	8,614	2,480	25,383	11,464

All transactions with affiliated companies took place at standard market conditions.

Share & Corporate Governance

Since the investment in 2014, the company has been a group member of Pierer Konzerngesellschaft mbH, Wels, in accordance with section 9 Austrian Corporate Tax Act (KStG). The taxable incomes of the group members are allocated to the group parent. The tax compensation between the group parent and each individual group member was regulated by a group taxation and tax transfer agreement. Any tax loss including that made by the involved subsidiaries is kept evident and offset against future tax credit. A compensation payment is agreed for losses not offset on termination of the agreement.

#### 39. Schedule of equity holdings as of 12/31/2016

The schedule of equity holdings comprises all companies that have been included in the consolidated financial statement in addition to the parent company (see pages 158-162).

### 40. Distribution of net profit

According to the Austrian Stock Corporation Act, the separate financial statement issued by KTM Industries AG in accordance with the Austrian accounting regulations on 12/31/2016 forms the basis for the payment of dividends.

For the business year 2016, it is proposed that from the net profit of KTM Industries AG amounting to EUR 19,574k, a dividend of EUR 0.03 per share (in total EUR 6,762k) is paid out and the remaining carried forward. From the net profit in 2015, a dividend of EUR 0.03 per share was also paid.

#### 41. Corporate bodies of KTM Industries AG

The following individuals were members of the **Supervisory Board** in 2016:

- Josef Blazicek, Chairman
- Dr. Ernst Chalupsky, Deputy Chairman
- Mag. Gerald Kiska
- Mag. Klaus Rinnerberger

The following individuals were members of the **Executive Board** with collective power of representation:

- Dipl.-Ing. Stefan Pierer, CEO
- Mag. Friedrich Roithner, CFO
- Ing. Alfred Hörtenhuber
- Mag. Wolfgang Plasser

Wels, March 10, 2017

The Executive Board

Dipl.-Ing. Stefan Pierer

Mag. Friedrich Roithner

Ing. Alfred Hörtenhuber

Mag. Wolfgang Plasser

Annex 1 to the consolidated notes (page 158ff): Schedule of equity holdings as of 12/31/2016 Annex 2 to the consolidated notes (page 163): Segment reporting as of 12/31/2016

# SCHEDULE OF EQUITY HOLDINGS OF KTM INDUSTRIES AG (formerly CROSS Industries AG), Wels as at December 31, 2016

Company	Initial Consolida- tion date	Interest %	Consolida- tion type	Interest %	Consolida- tion type
		12/31	/2016	12/31	/2015
Fully consolidated companies:					
Pankl Racing Systems AG, Kapfenberg	01/01/2008	94.53	FC	55.85	FC
Pankl Engine Systems GmbH & Co KG, Bruck an der Mur	01/01/2008	94.53	FC	55.85	FC
Pankl Drivetrain Systems GmbH & Co KG, Kapfenberg	01/01/2008	94.53	FC	55.85	FC
Pankl Racing Systems UK Ltd., Bicester, United Kingdom	01/01/2008	94.53	FCA	55.85	FCA
Pankl Holdings, Inc., Irvine, USA	01/01/2008	94.53	FCA	55.85	FCA
Capital Technology Beteiligungs GmbH, Bruck an der Mur	01/01/2008	94.53	FC	55.85	FC
CP-CARRILLO, Inc. (formerly CP-CARRILLO, LLC.), Irvine, USA	01/01/2008	94.53	FCA	39.10	FCA
Pankl Emission Control Systems GmbH, Kapfenberg	01/01/2008	94.53	FC	55.85	FC
Pankl Aerospace Systems Inc., Cerritos, USA	01/01/2008	94.53	FCA	55.85	FCA
Pankl Systems Austria GmbH, (formerly Pankl Beteiligungs GmbH), Kapfenberg	01/01/2008	94.53	FC	55.85	FC
Pankl Schmiedetechnik GmbH & Co KG, Kapfenberg	01/01/2008	94.53	FC	55.85	FC
Pankl Aerospace Systems Europe GmbH, Kapfenberg	01/01/2008	94.53	FC	55.85	FC
Pankl Automotive Slovakia s.r.o., Topolcany, Slovakia	01/01/2008	94.53	FCA	55.85	FCA
Pankl - APC Turbosystems GmbH, Mannheim, Germany	09/28/2012	66.17	FCA	39.10	FCA
WP AG, Munderfing	06/30/2005	88.26	FC	89.48	FC
WP Performance Systems GmbH, Munderfing	11/30/2007	88.26	FC	89.48	FC
WP Components GmbH, Munderfing	12/31/2009	88.26	FC	89.48	FC
WP Immobilien GmbH, Munderfing	04/30/2005	82.97	FC	90.01	FC
K KraftFahrZeug Holding GmbH (formerly	00/20/2010	100.00	FC	100.00	EC
CROSS KraftFahrZeug Holding GmbH, Wels KTM AG, Mattighofen	09/30/2010 05/31/2005		FC FC	51.28	FC FC
KTM Immobilien GmbH, Mattighofen	05/31/2005	51.67 51.86	FC	51.47	FC FC
KTM North America, Inc., Amherst, Ohio, USA	05/31/2005	51.67	FCA	51.28	FCA
	55, 51, 2000			01.20	

Company	Initial Consolida- tion date	Interest %	Consolida- tion type	Interest %	Consolida- tion type
Сопрану	tion date	12/31,		12/31,	
KTM-Motorsports Inc., Amherst, Ohio, USA	05/31/2005	51.67	FCA	51.28	FCA
KTM-Sportmotorcycle Japan K.K., Tokyo, Japan	05/31/2005	51.67	FCA	51.28	FCA
KTM-Racing AG, Frauenfeld, Switzerland	05/31/2005	51.67	FCA	51.28	FCA
KTM-Sportcar GmbH, Mattighofen	05/31/2005	51.67	FC	51.28	FC
KTM Motorcycles S.A. Pty. Ltd., Northriding, South Africa	01/03/2009	51.67	FCA	51.28	FCA
KTM Sportmotorcycle Mexico C.V. de S.A., Lerma, Mexico	06/01/2009	51.67	FCA	51.28	FCA
KTM South East Europe S.A., Elefsina, Greece	11/01/2010	51.67	FCA	51.28	FCA
KTM Technologies GmbH, Anif	10/01/2008	38.24	FC	37.95	FC
KTM Sportmotorcycle GmbH, Mattighofen	03/31/2011	51.67	FC	51.28	FC
KTM-Sportmotorcycle India Private Limited, Pune, India	06/01/2012	51.67	FCA	51.28	FCA
Husqvarna Motorcycles GmbH, Mattighofen	01/01/2013	51.67	FC	51.28	FC
KTM-Sportmotorcycle Deutschland GmbH, (formerly KTM-Sportmotorcycle GmbH), Ursensollen, Germany	12/31/2013	51.67	FCA	51.28	FCA
KTM Switzerland Ltd, Frauenfeld, Switzerland	12/31/2013	51.67	FCA	51.28	FCA
KTM-Sportmotorcycle UK Limited., Brackley, United Kingdom	12/31/2013	51.67	FCA	51.28	FCA
KTM-Sportmotorcycle Espana S.L., Terrassa, Spain	12/31/2013	51.67	FCA	51.28	FCA
KTM-Sportmotorcycle France SAS, Saint Priest, France	12/31/2013	51.67	FCA	51.28	FCA
KTM-Sportmotorcycle Italia s.r.l., Gorle, Italy	12/31/2013	51.67	FCA	51.28	FCA
KTM-Sportmotorcycle Nederland B.V., Malden, Netherlands	12/31/2013	51.67	FCA	51.28	FCA
KTM-Sportmotorcycle Scandinavia AB, Örebro, Sweden	12/31/2013	51.67	FCA	51.28	FCA
KTM-Sportmotorcycle Belgium S.A., Wavre, Belgium	12/31/2013	51.67	FCA	51.28	FCA
KTM Canada Inc., St-Bruno, Canada	12/31/2013	51.67	FCA	51.28	FCA
KTM Hungária Kft., Törökbálint, Hungary	12/31/2013	51.67	FCA	51.28	FCA
KTM Central East Europe s.r.o., Bratislava, Slovakia	12/31/2013	51.67	FCA	51.28	FCA
KTM Österreich GmbH, Mattighofen	12/31/2013	51.67	FC	51.28	FC
KTM Nordic Oy, Vantaa, Finland	12/31/2013	51.67	FCA	51.28	FCA
KTM Sportmotorcycle d.o.o., Marburg, Slovenia	12/31/2013	51.67	FCA	51.28	FCA

Company	Initial Consolida- tion date	Interest %	Consolida- tion type	Interest %	Consolida- tion type
		12/31,		12/31,	
KTM Czech Republic s.r.o., Pilsen, Czech Republic	12/31/2013	51.67	FCA	51.28	FCA
KTM Sportmotorcycle SEA PTE. Ltd., Singapore	01/01/2014	51.67	FCA	51.28	FCA
Husqvarna Motorcycles Italia S.r.l., Albano Sant'Alessandro, Italy	12/31/2013	51.67	FCA	51.28	FCA
Husqvarna Motorcycles Deutschland GmbH, Ursensollen, Germany	12/31/2013	51.67	FCA	51.28	FCA
Husqvarna Motorcycles Espana S.L., Terrassa, Spain	12/31/2013	51.67	FCA	51.28	FCA
Husqvarna Motorcycles UK Ltd., Brackley, United Kingdom	12/31/2013	51.67	FCA	51.28	FCA
Husqvarna Motorcycles France SAS, Saint Priest, France	12/31/2013	51.67	FCA	51.28	FCA
HQV Motorcycles Scandinavia AB, Örebro, Sweden	12/31/2013	51.67	FCA	51.28	FCA
Husqvarna Motorcycles North America, Inc., Murrieta, CA, USA	12/01/2013	51.67	FCA	51.28	FCA
Husqvarna Motorsports, Inc., Murrieta, CA, USA	04/01/2015	51.67	FCA	51.28	FCA
Husqvarna Motorcycles S.A. Pty. Ltd., Northriding, South Africa	04/01/2015	51.67	FCA	51.28	FCA
KTM Logistikzentrum GmbH, Mattighofen (formerly Oberbank Mattigtal Immobilienleasing GmbH, Linz)	09/16/2016	48.56	FC	5.13	NC
WP Performance Sports GmbH, Munderfing	11/30/2016	61.18	FC	-	-
KTM Sportmotorcycle MEA DMCC, Dubai	11/30/2016	51.67	FCA	-	-
PF Beteiligungsverwaltungs GmbH, Wels	12/31/2016	100.00	FC	100.00	NC
Associated companies:					
KTM New Zealand Ltd., Auckland, New Zealand	-	13.43	IEA	13.33	IEA
Kiska GmbH, Anif	-	13.43	IE	13.33	IE
KTM MIDDLE EAST AL SHAFAR LLC, Dubai, United Arab Emirates	-	12.92	IEA	12.82	IEA
KTM Asia Motorcycle Manufacturing Inc., Binan, Laguna, Philippines	-	17.57	IEA	-	-
Mattighofen Museums-Immobilien GmbH, Mattighofen	-	25.41	IE	25.13	NC

Company	Initial Consolida- tion date	Interest %	Consolida- tion type	Interest %	Consolida- tion type
	12/31/2016		/2016	12/31,	/2015
Other non-current financial assets:					
Wethje Carbon Composites GmbH, Hengersberg, Germany	-	17.97	NCA	49.00	IEA
Wethje Immobilien GmbH, Vilshofen-Pleinting, Germany	-	22.89	NCA	52.06	IEA
AGM Durmont Austria GmbH (formerly Durmont Teppichbodenfabrik GmbH), Hartberg	-	24.00	NC	24.00	NC
ACstyria Autocluster GmbH, Grambach	-	12.33	NC	12.33	NC
KTM Australia Pty Ltd., Perth, Australia	-	51.67	NCA	51.28	NCA
KTM Finance GmbH, Frauenfeld, Switzerland	-	51.67	NCA	51.28	NCA
KTM Wien GmbH, Vösendorf	-	39.27	NC	38.97	NC
KTM do Brasil Ltda., Sao Paulo, Brazil	-	51.67	NCA	51.28	NCA
KTM Braumandl GmbH, Wels	-	13.43	NC	13.33	NC
Project Moto Rütter & Holte GmbH, Oberhausen, Germany	-	13.43	NCA	13.33	NCA
MX - KTM Kini GmbH, Wiesing	-	13.43	NC	13.33	NC
KTM Regensburg GmbH, Regensburg, Germany	-	13.43	NCA	13.33	NCA
KTM Events & Travel Service AG, Frauenfeld, Switzerland <sup>1)</sup>	-	51.67	NCA	51.28	NCA
KISKA Inc., Murrieta, USA	-	26.35	NCA	26.15	NCA
Cero Design Studio S.L., Barcelona, Spain	-	13.43	NCA	-	-
Pankl Japan Inc., Tokyo, Japan	-	94.53	NCA	55.85	NCA
WP Suspension B.V., Malden, Netherlands	-	88.26	NCA	89.48	NCA
WP Cooling Systems (Dalian) Co., Ltd., Dalian, China	-	88.26	NCA	89.48	NCA
WP Germany GmbH, Ursensollen, Germany	-	88.26	NCA	89.48	NCA
WP Suspension North America, Inc., Murrieta, CA, USA	-	88.26	NCA	89.48	NCA

## Legend:

FC Full Consolidation, Austria FCA Full Consolidation, abroad IE Inclusion at equity, Austria IEA Inclusion at equity, abroad

NC Not consolidated due to little or no significance, Austria NCA Not consolidated due to little or no significance, abroad

<sup>1)</sup> in liquidation

	Equi	ity	Result		
in EURk	12/31/2016	12/31/2015	2016	2015	
Other non-current financial assets:					
KTM Australia Pty Ltd., Perth, Australia 1)	6	-6	0	0	
KTM Finance GmbH, Frauenfeld, Switzerland	2)	17	2)	0	
KTM Wien GmbH, Vösendorf	2)	97	2)	-6	
KTM do Brasil Ltda., Sao Paulo, Brazil	746	787	-268	-289	
KTM Braumandl GmbH, Wels	2)	138	2)	20	
Project Moto Rütter & Holte GmbH,					
Oberhausen, Germany	2)	268	2)	106	
MX - KTM Kini GmbH, Wiesing	2)	98	2)	14	
KTM Regensburg GmbH, Regensburg, Germany	2)	-23	2)	-46	
KISKA Inc., Murrieta, USA	557	203	308	111	
Cero Design Studio S.L., Barcelona, Spain	2)	297	2)	151	

<sup>1)</sup> Latest annual financial statements available as at August 31, 2016

<sup>2)</sup> Not yet available

## **SEGMENT REPORTING**

2016	ктм	WP	PANKL	Other	Consolida- tion	Group continuing operations
in EURk						<u> </u>
Revenues (including revenues within the segments)	1,141,819	166,106	185,991	8,553	-159,507	1,342,962
External revenues	1,141,453	26,171	174,910	428	0	1,342,962
Result from operating activities	102,795	12,099	13,210	-3,823	-1,964	122,317
Investments	107,526	12,831	23,979	76	0	144,412
Depreciation and amortization	57,215	4,549	13,011	1,345	0	76,120
Share in the result of companies accounted for using the equity method	2,357	0	0	0	-1,964	393
Balance sheet total	1,056,523	106,514	195,628	590,705	-557,611	1,391,759
Equity	427,978	53,460	80,229	396,879	-503,608	454,937
2015	ктм	WP	PANKL	Other	Consolida- tion	Group continuing operations
in EURk						
Revenues (including revenues within the segments)	1,022,487	144,583	173,638	19,641	-136,779	1,223,570
External revenues	1,021,385	24,377	165,494	12,314	0	1,223,570
Result from operating activities	95,105	9,692	10,205	-2,080	-69	112,853
Investments	110,893	10,464	11,639	184	-224	132,956
Depreciation and amortization	46,419	3,876	13,437	1,839	0	65,571
Share in the result of companies accounted for using the equity method	133	0	0	-2,984	0	-2,851
Balance sheet total	848,933	99,628	180,662	516,124	-469,400	1,175,947
Equity	379,814	42,266	82,854	316,306	-434,624	386,616

## AUDITOR'S REPORT

## **Report on the Consolidated Financial Statements**

#### **Audit Opinion**

We have audited the consolidated financial statements of KTM Industries AG (formerly: CROSS Industries AG), Wels, Austria

and its subsidiaries (the Group), which comprise the consolidated balance sheet as at 31 December 2016, the consolidated income statement, consolidated statement of comprehensive income, consolidated statement of changes in equity and consolidated statement of cash flows for the year then ended, and the notes to the consolidated financial statements, including a summary of significant accounting policies.

In our opinion, the consolidated financial statements present fairly, in all material respects, the consolidated financial position of the Group as at 31 December 2016, and its consolidated financial performance and consolidated cash flows for the year then ended in accordance with International Financial Reporting Standards (IFRSs) as adopted by the EU, and the additional requirements pursuant to Section 245a UGB (Austrian Commercial Code).

#### **Basis for our Opinion**

We conducted our audit in accordance with Austrian Standards on Auditing. These standards require the audit to be conducted in accordance with International Standards on Auditing (ISA). Our responsibilities pursuant to these rules and standards are described in the "Auditors' Responsibility" section of our report. We are independent of the audited entity within the meaning of Austrian commercial law and professional regulations, and have fulfilled our other responsibilities under those relevant ethical requirements. We believe that the audit evidence we have obtained is sufficient and appropriate to provide a basis for our audit opinion.

#### **Key Audit Matters**

Key audit matters are those matters that, in our professional judgment, were of most significance in our audit of the consolidated financial statements. Our audit procedures relating to these matters were designed in the context of our audit of the consolidated financial statements as a whole. Our opinion on the consolidated financial statements is not modified with respect to any of the key audit matters described below, and we do not express an opinion on these individual matters.

### Impairment of Goodwill

We refer to section Accounting and Valuation Principles (page 99ff, page 104) and points 17 and 18, of the notes to the consolidated financial statements.

#### **Risk for the Financial Statements**

In its consolidated financial statements, KTM Industries AG has recognized goodwill with a carrying value of MEUR 117.7.

Goodwill is tested for impairment at least annually and whenever there is an indication that goodwill may be impaired. For this purpose, KTM Industries AG estimates the recoverable amount, which represents the relevant measure of value for the impairment test, using the discounted cash flow method. Goodwill is allocated to the cash-generating units 'KTM', 'Pankl' and 'WP' for testing purposes. The outcome of the valuation is highly dependent on the assessment of future cash flows (taking into account future revenue growth, profit margins and long-term growth rates) and the discount rate used, and is therefore subject to significant uncertainty. A review of the impairment test is complex and based on a number of judgmental factors. The risk for the consolidated financial statements is an overstatement of goodwill.

#### **Our Response**

We compared the cash flows on which the impairment test is based with the current five-year-planning as approved by the supervisory board. We analyzed adherence to budget on the basis of historical information.

We evaluated the appropriateness of the significant assumptions and management judgment on which the five-year-planning is based as well as the calculation of the impairment test.

We compared the cost of capital used by KTM Industries AG to the discount rates used by a peer-group of comparable companies. We assessed the appropriateness of assumptions used to determine the discount rate by comparing them to reference values specific to the relevant market and sector; furthermore we re-performed the calculation used to determine the discount rate.

We carried out a sensitivity analysis to determine whether the carrying value tested insufficiently covered by the recoverable amount taking into account realistic changes in the underlying assumptions. We assessed whether the long-term development of the level of profitability in the terminal value period is consistent and plausible.

In performing these audit procedures we made use of our valuation specialists.

We also evaluated whether the disclosures on the impairment of goodwill made by KTM Industries AG in the consolidated notes are complete and appropriate.

#### Impairment of the brand 'KTM'

We refer to section Accounting and Valuation Principles (page 100f, page 104) and point 18, of the notes to the consolidated financial statements.

#### **Risk for the Financial Statements**

In its consolidated financial statements, KTM Industries AG has recognized an intangible asset with an indefinite useful life and a carrying value of MEUR 61.1 for the brand 'KTM'.

The brand is tested for impairment at least annually and whenever there is an indication that it may be impaired. For this purpose KTM Industries AG estimates the recoverable amount of the brand, which is the relevant measure of value for the impairment test, using the relief-from-royalty-method. The outcome of the valuation is highly dependent on the assessment of future revenue, the underlying license fee and discount rate and is therefore subject to significant uncertainty. A review of the impairment test is complex and based on a number of judgmental factors. The risk for the consolidated financial statements is an overstatement of the value of the brand.

#### **Our Response**

We compared the revenues (cash flows) on which the impairment test is based to the current five-year-planning as approved by the supervisory board. We analyzed the adherence to budget on the basis of historical information.

We evaluated the appropriateness of the significant assumptions and management judgment on which the five-year-planning is based as well as the calculation of the impairment test.

We compared the cost of capital, discount rates and the underlying license rates used by KTM Industries AG to those used by a peer-group of comparable companies.

We assessed the appropriateness of assumptions used to determine the discount rate by comparing them to reference values specific to the relevant market and sector; furthermore we re-performed the calculation used to determine the discount rate.

We carried out a sensitivity analysis to determine whether the carrying value tested is sufficiently covered by the recoverable amount taking into account realistic changes in the underlying assumptions. We assessed whether the long-term development of the level of profitability in the terminal value period is consistent and plausible.

In performing these audit procedures we made use of our valuation specialists.

We also evaluated whether the disclosures on the brand with an indefinite useful life made by KTM Industries AG in the notes are complete and appropriate.

#### Management's Responsibility and Responsibility of the Audit Committee for the Consolidated Financial Statements

The Company's management is responsible for the preparation and fair presentation of these consolidated financial statements in accordance with International Financial Reporting Standards (IFRSs) as adopted by the EU, and the additional requirements pursuant to Section 245a UGB (Austrian Commercial Code) and for such internal control as management determines is necessary to enable the preparation of consolidated financial statements that are free from material misstatement, whether due to fraud or error.

Management is also responsible for assessing the Group's ability to continue as a going concern, and, where appropriate, to disclose matters that are relevant to the Group's ability to continue as a going concern and to apply the going concern assumption in its financial reporting, except in circumstances in which liquidation of the Group or closure of operations is planned or cases in which such measures appear unavoidable.

The audit committee is responsible for overseeing the Group's financial reporting process.

#### **Auditors' Responsibility**

Our aim is to obtain reasonable assurance about whether the consolidated financial statements as a whole are free of material misstatements, whether due to fraud or error, and to issue an audit report that includes our opinion. Reasonable assurance represents a high degree of assurance, but provides no guarantee that an audit conducted in accordance with Austrian Standards on Auditing, which require the audit to be performed in accordance with ISA, will always detect a material misstatement when it exists. Misstatements may result from fraud or error and are considered material if they could, individually or in the aggregate, reasonably be expected to influence the economic decisions of users taken on the basis of these consolidated financial statements.

As part of an audit in accordance with Austrian Standards on Auditing, which require the audit to be performed in accordance with ISA, we exercise professional judgment and retain professional skepticism throughout the audit.

#### Moreover:

- We identify and assess the risks of material misstatement of the consolidated financial statements, whether due to fraud or error, we plan and perform procedures to address such risks and obtain sufficient and appropriate audit evidence to serve as a basis for our audit opinion. The risk that material misstatements due to fraud remain undetected is higher than that of material misstatements due to error, since fraud may include collusion, forgery, intentional omissions, misleading representation or override of internal control.
- We obtain an understanding of internal control relevant to the audit in order to design audit procedures that are appropriate in the circumstances, but not for the purpose of expressing an opinion on the effectiveness of the entity's internal control.
- We evaluate the appropriateness of accounting policies used and the reasonableness of accounting estimates as well as related disclosures made by management.
- We conclude on the appropriateness of management's use of the going concern assumption and, based on the audit evidence obtained, whether a material uncertainty exists related to events or conditions that may cast significant doubt on the entity's ability to continue as a going concern. In case we conclude that there is a material uncertainty about the entity's ability to continue as a going concern, we are required to draw attention to the respective note in the financial statements in our audit report or, in case such disclosures are not appropriate, to modify our audit opinion. We conclude based on the audit evidence obtained until the date of our audit report. Future events or conditions however may result in the Company departing from the going concern assumption.
- We evaluate the overall presentation, structure and content of the consolidated financial statements, including the disclosures, and whether the consolidated financial statements represent the underlying transactions and events in a manner that achieves fair presentation.
- We obtain sufficient appropriate audit evidence regarding the financial information of the entities and business activities within the Group to express an opinion on the consolidated financial statements. We are responsible for the direction, supervision and performance of the group audit. We remain solely responsible for our audit opinion.
- We communicate with the audit committee regarding, among other matters, the planned scope and timing of our audit as well as significant findings including any significant deficiencies in internal control that we identify in the course of our audit.
- We report to the audit committee that we have complied with the relevant professional requirements in respect of our independence and that we will report any relationships and other events that could reasonably affect our independence and, where appropriate, related measures taken to ensure our independence.
- From the matters communicated with the audit committee we determine those matters that required significant auditor attention in performing the audit and which are therefore key audit matters. We describe these key audit matters in our audit report except in the circumstances where laws or other legal regulations forbid publication of such matter or in very rare cases, we determine that a matter should not be included in our audit report because the negative effects of such communication are reasonably expected to outweigh its benefits for the public interest.

## **Report on Other Legal Requirements**

#### **Group Management Report**

In accordance with Austrian Generally Accepted Accounting Principles the group management report is to be audited as to whether it is consistent with the consolidated financial statements and as to whether it has been prepared in accordance with legal requirements.

The legal representatives of the Company are responsible for the preparation of the group management report in accordance with Austrian Generally Accepted Accounting Principles.

We have conducted our audit in accordance with generally accepted standards on the audit of group management reports as applied in Austria.

#### **Opinion**

In our opinion, the group management report has been prepared in accordance with legal requirements and is consistent with the consolidated financial statements. The disclosures pursuant to Section 243a UGB (Austrian Commercial Code) are appropriate.

#### Statement

Based on our knowledge gained in the course of the audit of the consolidated financial statements and the understanding of the Group and its environment, we did not note any material misstatements in the group management report.

#### **Other Information**

The legal representatives of the Company are responsible for other information. Other information comprises all information provided in the annual report, with the exception of the consolidated financial statements, the group management report, and the auditor's report thereon. We expect the annual report to be provided to us after the date of the opinion.

Our opinion on the consolidated financial statements does not cover other information, and we will not provide any kind of assurance on it.

In conjunction with our audit, it is our responsibility to read this other information as soon as it becomes available, and to assess whether it contains any material inconsistencies with the consolidated financial statements and our knowledge gained during our audit, or any apparent material misstatement of fact.

#### **Auditor in Charge**

The auditor in charge is Mister Mag. Ernst Pichler.

Linz, 10 March 2017

KPMG Austria GmbH Wirtschaftsprüfungs- und Steuerberatungsgesellschaft

signed by: Mag. Ernst Pichler Wirtschaftsprüfer (Austrian Chartered Accountant)

This report is a translation of the original report in German, which is solely valid.

The consolidated financial statements together with our auditor's opinion may only be published if the consolidated financial statements and the group management report are identical with the audited version attached to this report. Section 281 Paragraph 2 UGB (Austrian Commercial Code) applies.

## STATEMENT OF ALL LEGAL REPRESENTATIVES

We confirm to the best of our knowledge that the consolidated financial statements give a true and fair view of the assets, liabilities, financial and earnings position of the Group as required by the applicable accounting standards and that the consolidated management report gives a true and fair view of the development and performance of the business and the position of the Group, together with a description of the principal risks and uncertainties the Group faces.

We confirm to the best of our knowledge that the annual financial statements of the parent company give a true and fair view of the assets, liabilities, financial and earnings position of the parent company as required by the applicable accounting standards and that the management report gives a true and fair view of the development and performance of the business and the position of the parent company, together with a description of the principal risks and uncertainties the parent company faces.

Wels, March 2017

The Executive Board of KTM Industries AG

DI Stefan Pierer

Mag. Friedrich Roithner

lng. Alfred Hörtenhuber

Mag. Wolfgang Plasser

## **SERVICE**

Financial calendar	
January 27, 2017	Publication of Preliminary Financial Result 2016
March 27, 2017	Publication of Annual Financial Report 2016
April 17, 2017	Annual General Meeting Record Date
April 27, 2017	20th Annual General Meeting
May 2, 2017	Ex-Dividend Date
May 3, 2017	Dividend Record Date
May 4, 2017	Dividend Payment Date
August 29, 2017	Report on the First Half-Year 2017

## **Imprint**

Owner and publisher
KTM Industries AG
Edisonstrasse 1
4600 Wels, Austria
FN 78112 x / Wels Provincial and Commercial Court

Concept and design:

Grafik-Buero Elena Gratzer, 4600 Wels

Photos: KTM archive, Husqvarna archive, Pankl archive, WP archive

The present annual report has been prepared with the utmost care and the correctness of the data was checked. Nevertheless, slight differences in the calculations may arise as result of the summation of rounded amounts and percentages, and typographical and printing errors cannot be ruled out.

References to persons such as "employees" or "staff members" are intended to be gender-neutral and insofar as the contrary appears this is solely for purposes of legibility.

This report and the forward-looking statements it contains were prepared on the basis of all the data and information available at the time of going to press. However, we are must point out that various factors may cause the actual results to deviate from the forward-looking statements given in the report.

This annual report is published in German and English. In the event of ambiguity, the German version shall take precedence.



Industries AG■





## **JAHRESABSCHLUSS**

zum 31. Dezember 2016

Lagebericht

Bilanz

Gewinn- und Verlustrechnung

Anhang

Anlage 1 zum Anhang: Anlagenspiegel Anlage 2 zum Anhang: Beteiligungsliste

Bestätigungsvermerk

Erklärung der gesetzlichen Vertreter

#### Lagebericht per 31.12.2016 der KTM Industries AG (vormals: CROSS Industries AG), Wels

Da diese Gesellschaft eine reine Holdinggesellschaft ist, beinhaltet der Lagebericht neben den Informationen des Einzelabschlusses auf Basis UGB (Teil 1) auch die Informationen des Konzernabschlusses auf Basis IFRS (Teil 2).

## I) Einzelabschluss der KTM Industries AG (nach UGB):

## A. Geschäftsverlauf und Lage des Unternehmens

Das Geschäftsjahr für den Einzelabschluss der KTM Industries AG umfasst den Zeitraum vom 1.1.2016 bis 31.12.2016.

In der am 21.7.2016 stattgefundenen außerordentlichen Hauptversammlung wurde beschlossen, den Firmenwortlaut von CROSS Industries AG auf KTM Industries AG zu ändern. Die Eintragung im Firmenbuch (FN 78112 x) erfolgte am 29.7.2016.

Die KTM Industries AG besitzt zum Abschlussstichtag über die 100% Tochtergesellschaft K KraftFahrZeug Holding GmbH (vormals: CROSS KraftFahrZeug Holding GmbH) eine Mehrheitsbeteiligung an der KTM AG (51,7%). Weiters hält sie 75,9% der Anteile an der WP AG und 94,5% der Anteile an der Pankl Racing Systems AG. Zum Stichtag 31.12.2016 hält die KTM Industries AG weitere 100% der Anteile an der PF Beteiligungsverwaltungs GmbH, 24% an der AGM Durmont Austria GmbH (vormals: Durmont Teppichbodenfabrik GmbH), 18% an der Wethje Carbon Composites GmbH und 12,33% an der ACstyria Autocluster GmbH.

Da die KTM Industries AG im Wesentlichen die Aufgaben einer Holdinggesellschaft erfüllt, wird im Lagebericht auch auf die Entwicklungen des Geschäftsjahres 2016 ihrer Tochtergesellschaften sowie des Konzerns insgesamt eingegangen.

## B. Ertrags- und Vermögenslage

#### 1. Ergebnisanalyse

Die KTM Industries AG hat im abgelaufenen Geschäftsjahr einen Jahresüberschuss von € 18,3 Mio. (Vorjahr: € 9,4 Mio.) erzielt. Positiv wirkten sich im Wesentlichen Dividendenerträge aus den Beteiligungsunternehmen aus sowie Erträge aus dem Abgang von und der Zuschreibung zu Finanzanlagen. Negativ wirkten sich vor allem die sonstigen betrieblichen Aufwendungen aus. Diese betreffen im Wesentlichen Aufwendungen für konzerninterne Dienstleistungen, Aufwendungen für Vorstandstätigkeiten, Steuerberatungsaufwand sowie Rechts- und Beratungsaufwand.

#### 2. Bilanzanalyse

Die Bilanzsumme zum 31.12.2016 lag bei € 468,0 Mio. (Vorjahr: € 414,9 Mio.). Das Anlagevermögen hat sich im Geschäftsjahr 2016 auf € 392,2 Mio. erhöht (Vorjahr: € 355,3 Mio.) und ist im Wesentlichen auf den Zugang an Anteilen an verbundenen Unternehmen sowie an Wertpapieren (Wertrechten) des Anlagevermögens zurückzuführen.

Das Umlaufvermögen hat sich im Geschäftsjahr 2016 auf € 75,6 Mio. erhöht (Vorjahr: € 59,3 Mio.) und ist im Wesentlichen auf die Erhöhung der Forderungen gegenüber verbundenen Unternehmen zurückzuführen. Die Forderungen gegenüber verbundenen Unternehmen betragen zum Stichtag € 71,3 Mio. (Vorjahr: € 57,4 Mio.) und betreffen im Wesentlichen Finanzierungsforderungen, Forderungen aus phasengleicher Ergebnisübernahme sowie Forderungen aus laufenden Verrechnungen.

Das Eigenkapital betrug zum Stichtag € 256,3 Mio. (Vorjahr: € 244,5 Mio.). Die Eigenkapitalquote beträgt zum Stichtag 31.12.2016 54,8% und liegt somit auf einem sehr hohen Niveau.

Die Verbindlichkeiten lagen zum Ende des Geschäftsjahres 2016 bei € 209,0 Mio. (Vorjahr: € 169,5 Mio.). Von den Verbindlichkeiten betreffen € 117,8 Mio. (Vorjahr: € 76,0 Mio.) Anleihen, € 24,5 Mio. (Vorjahr: € 56,5 Mio.) Schuldscheindarlehen, € 30,0 Mio. (Vorjahr: € 30,0 Mio.) Namensschuldverschreibungen, € 30 Mio. (Vorjahr: € 2,3 Mio.) Verbindlichkeiten gegenüber Kreditinstituten, € 1,5 Mio. (Vorjahr: € 0,6 Mio.) Verbindlichkeiten aus Lieferungen und Leistungen, € 3,0 Mio. (Vorjahr: € 1,3 Mio.) Verbindlichkeiten gegenüber verbundenen Unternehmen sowie € 2,3 Mio. (Vorjahr: € 2,7 Mio.) sonstige Verbindlichkeiten.

## C. Mitarbeiter

Im Jahresdurchschnitt beschäftigte die Gesellschaft 10 (Vorjahr: 13) MitarbeiterInnen.

## II) Konzernabschluss der KTM Industries AG (nach IFRS):

#### 1. Wesentliche Ereignisse im Geschäftsjahr 2016

Die KTM Industries-Gruppe ist eine führende europäische Fahrzeug-Gruppe mit dem strategischen Fokus auf das globale Sportmotorradsegment und den automotiven high-tech Komponentenbereich. Innerhalb der Gruppe besteht ein hoher Grad an technologischer Vernetzung, welcher in Europa in dieser Form einzigartig ist. Strategische Partnerschaften auf operativer Ebene stärken die Wettbewerbsfähigkeit in unseren relevanten Märkten. All diese Faktoren sind die Grundlage für den hohen Innovationsgrad der KTM Industries-Gruppe und sichern den organischen Wachstumskurs nachhaltig ab. Für weitere Informationen zu den Mehrheitsbeteiligungen verweisen wir auf den Konzernanhang (Punkt I. Unternehmen).

In ihren Kapitalmarktaktivitäten hat sich die KTM Industries-Gruppe im abgelaufenen Geschäftsjahr verstärkt auf die Börsennotierung der KTM Industries AG konzentriert. Im Juli 2016 wurde die Gruppe von "CROSS Industries AG" auf "KTM Industries AG" umbenannt und im November 2016 an der Schweizer Börse SIX Swiss Exchange in Zürich gelistet. Das Debüt an der Schweizer Börse SIX war sehr erfolgreich und die Aktie entwickelt sich an der neuen Hauptbörse sehr erfreulich.

Um eine schlankere Kapitalmarktstruktur zu schaffen, wurde im Sommer 2016 ein Delisting der beiden operativen Gesellschaften KTM AG und WP AG durchgeführt. Der Streubesitz dieser beiden Gesellschaften lag jeweils deutlich unter einem Prozent. Den Streubesitzaktionären der KTM AG und der WP AG wurden als flankierende Maßnahme zum Delisting jeweils Erwerbsangebote unterbreitet, um ihnen einen Ausstieg zu ermöglichen. Jene Aktionäre, die dieses Angebot nicht annahmen, bleiben weiterhin Aktionäre der KTM AG und der WP AG.

Die KTM Industries-Gruppe setzte im Geschäftsjahr 2016 ihren Erfolgskurs fort. Es konnte ein Rekordumsatz in Höhe von € 1.343,0 Mio. erzielt werden. Das Umsatzwachstum wurde durch die positive Entwicklung der operativen Gesellschaften KTM AG, WP AG und Pankl Racing Systems AG getragen, welche im Geschäftsjahr 2016 jeweils mit Umsatz und EBIT über dem Vorjahresniveau lagen.

Zudem war das abgelaufene Geschäftsjahr geprägt von weiteren Anteilserwerben an der Pankl Racing Systems AG, welche damit ihre strategische Positionierung innerhalb der KTM Industries-Gruppe nachhaltig stärkt. Die KTM Industries AG erhöhte ihren Anteil an der Pankl Racing Systems AG von bisher 55.9% auf 94.5%.

Weiters wurde bekannt gegeben, dass das Aktienverkaufsprogramm der KTM Industries AG am 11. Dezember 2016 beendet wurde. Im Zeitraum vom 7. September 2015 bis 11. Dezember 2016 wurden 71.038 Stückaktien über die Börse verkauft. Die Gesellschaft verfügt nun über keine eigenen Aktien mehr.

#### 2. Wirtschaftliches Umfeld

Nach Einschätzungen des Internationalen Währungsfonds (IWF) vom Jänner 2017 wird sich die Weltwirtschaft leicht erholen. Der IWF sieht für das Jahr 2017 einen Anstieg der weltweiten Wirtschaftsleistung von 3,4%, wobei für Industrieländer ein Wachstum von 1,9% für 2017 und 2,0% 2018 erwartet wird.

Für die Eurozone wird lediglich eine Entwicklung von 1,6% für 2017 und 2018 prognostiziert. Die Entwicklung im US-amerikanischen Raum wird mit einem Anstieg von 2,3% angekündigt. Für das Jahr 2018 sieht der IWF ein weltweites Wachstum von 3,6%.

Für Schwellen- und Entwicklungsländer wird ein Wachstum der Wirtschaftsleistung von 4,5% für das Jahr 2017 und 4,8% für das Jahr 2018 prognostiziert, wobei für Indien mit einem Wachstum von 7,2% für 2017 und 7,7% für 2018 die größte Entwicklung erwartet wird. Für den ASEAN-Raum wird für 2017 mit einem Wachstum von 4,9% gerechnet.

## 3. Geschäftsentwicklung der Segmente

#### KTM AG

Der europäische Gesamtmarkt¹ konnte im Vergleich zum Vorjahr mit 565.655 zugelassenen Fahrzeugen um 14,3% zulegen. Der Anstieg ist vorwiegend auf die positive Entwicklung in den größten europäischen Märkten wie Deutschland (+ 14,5%), Italien (+ 21,6%), Spanien (+ 25,2%) und Schweden (+ 41,8 %) zurückzuführen.

Die Fahrzeuge der Marke KTM konnten in einem schwierigen Marktumfeld in den wesentlichen Märkten wie Österreich (+ 7,0 Prozentpunkte zum Vorjahr) und Schweden (+ 3,5 Prozentpunkte zum Vorjahr) die Marktanteile steigern. Am europäischen Gesamtmarkt beträgt der Marktanteil von KTM 9,8% (Vorjahr: 8,4 %). Der Marktanteil von Husqvarna Motorcycles konnte sich in den Märkten in Schweden (+3,8 Prozentpunkte zum Vorjahr), Italien (+ 0,4 Prozentpunkte zum Vorjahr) und Deutschland (+ 0,4 Prozentpunkte zum Vorjahr) positiv entwickeln. Am europäischen Gesamtmarkt beträgt der Marktanteil von Husqvarna 1,6% (Vorjahr: 1,1 %).

Die Zulassungen am US-Gesamtmarkt² entwickelten sich im Geschäftsjahr 2016 mit 406.826 Fahrzeugen leicht rückläufig (Vorjahr: 419.864 Fahrzeuge). KTM konnte die Marktanteile am US-Gesamtmarkt gegenüber dem Vorjahr jedoch um 0,3 Prozentpunkte auf 5,5% steigern. Husqvarna steigerte seine Marktanteile um 0,7 Prozentpunkte auf 1,5% am US-Gesamtmarkt.

<sup>&</sup>lt;sup>1</sup> Motorräder >= 120ccm ohne Motocross, Scooters und ATVs, inkl. Elektromotorräder

<sup>&</sup>lt;sup>2</sup> Motorräder >= 120ccm inklusive Motocross, ohne Scooters und ATVs, inkl. Elektromotorräder

Der Konzernumsatz erhöhte sich gegenüber dem Vorjahr um 11,7% von € 1.022,5 Mio. auf € 1.141,8 Mio. Der Umsatz in Nordamerika erhöhte sich gegenüber dem Vorjahr um 8,6% auf € 327,7 Mio. und entspricht 28,7% des Gesamtumsatzes. In Europa erhöhte sich der Umsatz gegenüber dem Vorjahr um 17,8% auf € 603,6 Mio.; hier beträgt der Gesamtumsatzanteil 52,9%. In den übrigen Ländern erhöhte sich der Umsatz gegenüber dem Vorjahr um 1,0% auf € 210,5 Mio. Der Gesamtumsatzanteil in den übrigen Ländern beträgt 18,4%.

Der Anteil der Motorräder inkl. Sportminicycles und X-Bows am Gesamtumsatz ist mit 83,9% gegenüber dem Vorjahr (83,8%) nahezu unverändert geblieben. Die Umsätze im Offroad-Segment erhöhten sich im Vergleich zum Vorjahr um 23,7% auf € 526,1 Mio. Im Street-Segment stagnierten die Umsätze im Vergleich zum Vorjahr (-2,2%) mit € 381,9 Mio. Der Umsatz mit Ersatzteilen, Bekleidung und Zubehör (PowerWear und PowerParts) und Sonstige erhöhte sich im Vergleich zum Vorjahr um 11,3 % auf € 184,0 Mio.

#### **WP AG**

Das Geschäftsjahr 2016 der WP-Gruppe war von einem starken Umsatzwachstum und strategischer Neuausrichtungen geprägt. Der Umsatz des Konzerns konnte auf € 166,1 Mio. gesteigert werden (Vorjahr: € 144,6 Mio.). Der Umsatzanstieg war in allen Produktsparten und über einen Großteil der Kundensegmente festzustellen. WP konnte aufgrund des starken Wachstums von KTM ein über dem Markt liegendes Wachstum realisieren.

Trotz eines verhaltenen Wachstums des Gesamtmarktes, konnte WP im Bereich Fahrwerkskomponenten ein sehr starkes Mengen- und Umsatzwachstum vorweisen, was auf das starke Wachstum bei KTM zurückzuführen ist.

Im Segment Engine Components wird vorwiegend an OEM Kunden geliefert. Die für WP relevanten Märkte haben im letzten Jahr leicht zugelegt. WP konnte aufgrund des starken Wachstums von KTM ein über dem Markt liegendes Wachstum realisieren. Auch in dieser Sparte wird ein starker Fokus auf die Entwicklungstätigkeit gelegt. In der Produktsparte Kühler wurden Kühlerkomponenten für den Moto-GP Sport entwickelt, welche auch in 2016 erfolgreich zum Einsatz gekommen sind.

Für den weiteren Erfolg von WP und damit für weiteres Wachstum ist eine engere Kooperation mit KTM von entscheidender Bedeutung, deshalb wurden in 2016 die Bereiche F&E und Factory Racing aus strategischen Gesichtspunkten in die KTM-Gruppe eingegliedert.

#### Pankl Racing Systems AG

Die Umsatzerlöse der Pankl-Gruppe konnten im Geschäftsjahr 2016 gegenüber dem Vorjahr um 7,1% auf einen neuen Rekordwert von € 186,0 Mio. gesteigert werden. Im Segment Racing/High Performance konnten sowohl im Geschäftsbereich Racing als auch im Bereich High Performance deutliche Umsatzanstiege gegenüber 2015 verzeichnet werden. Im Segment Aerospace stabilisierte sich der Umsatz auf dem Niveau des Vorjahres. Die USA stellen mit 25,0% Anteil am Gesamtumsatz weiterhin den größten Absatzmarkt dar. Die größten Absatzmärkte in Europa sind Deutschland (22,9%), Österreich (11,1%) und Italien (10,6%).

Im Rennsportgeschäft konnte die Pankl-Gruppe vor allem im vierten Quartal des Geschäftsjahres 2016 von den Formel 1 Reglementänderungen für die Saison 2017 profitieren. Das High-Performance Geschäft entwickelte sich im abgelaufen Jahr stabil. Insgesamt erwirtschaftete das Segment Racing/High Performance einen Umsatz in Höhe von € 161,5 Mio. nach € 148,7 Mio. in 2015, was einer Umsatzsteigerung von 8,6% entspricht.

Das Luftfahrtgeschäft hat sich weitestgehend stabilisiert, dennoch war auch das Geschäftsjahr 2016 vom schwierigen Marktumfeld für Helikopter geprägt. Der Umsatz im Geschäftsjahr 2016 lag mit € 25,5 Mio. leicht unter dem Vorjahr (€ 25,6 Mio.).

Für weitere Informationen zu den einzelnen Segmenten wird auf die jeweiligen Konzernabschlüsse der Unternehmen bzw. auf deren Homepage verwiesen.

## 4. Finanzielle Leistungsindikatoren

ŭ	2016 Mio. €	2015 <sup>3)</sup> Mio. €	2014 Mio. €
Ertragskennzahlen:			
Umsatz	1.343,0	1.223,6	1.086,3
Betriebsergebnis vor Abschreibung (EBITDA)	198,4	178,4	148,1
EBITDA-Marge	14,8%	14,6%	13,6%
Ergebnis der betrieblichen Tätigkeit (EBIT)	122,3	112,9	93,0
EBIT-Marge	9,1%	9,2%	8,6%
Ergebnis aus fortgeführten Geschäftsbereichen	89,0	65,0	54,9
Ergebnis aufgegebener Geschäftsbereiche	0,0	0,0	2,1
Operativer Cash-Flow	167,8	106,9	82,1
Bilanzkennzahlen:			
Bilanzsumme	1.391,8	1.175,9	1.031,1
Eigenkapital	454,9	386,6	370,9
Eigenkapitalquote	32,7%	32,9%	36,0%
Working Capital employed 1)	245,2	243,3	206,8
Nettoverschuldung 2)	364,6	387,4	315,1

<sup>1)</sup> Working Capital employed: Forderungen aus LuL zuzüglich Vorräte abzüglich Verbindlichkeiten aus LuL

<sup>&</sup>lt;sup>2)</sup> Nettoverschuldung: Finanzverbindlichkeiten abzüglich Flüssige Mittel

<sup>3)</sup> angepasst, siehe Anhang Punkt 5.

#### **Ergebnisanalyse**

Im Geschäftsjahr 2016 erzielte die KTM Industries-Gruppe Umsatzerlöse in Höhe von € 1.343,0 Mio. (Vorjahr: € 1.223,6 Mio.) und ein Ergebnis der betrieblichen Tätigkeit (EBIT) in Höhe von € 122,3 Mio., welches im Vergleich zur Vorjahresperiode um rund 8% gestiegen ist (Vorjahr: € 112,9 Mio.).

Umsatz Beteiligungsunternehmen	en <b>2016 2015</b>		2014
	Mio. €	Mio. €	Mio. €
KTM AG	1.141,8	1.022,5	864,6
WP AG	166,1	144,6	121,1
Pankl Racing Systems AG	186,0	173,6	165,0
Sonstige und Konsolidierung	-151,0	-117,1	-64,5
KTM Industries-Gruppe	1.343,0	1.223,6	1.086,3
EBIT Beteiligungsunternehmen	2016	2015	2014
	Mio. €	Mio. €	Mio. €
KTM AG	102,8	95,1	75,4
WP AG	12,1	9,7	8,6
Pankl Racing Systems AG	13,2	10,2	11,9
Sonstige und Konsolidierung	-5,8	-2,1	-2,8
KTM Industries-Gruppe	122,3	112,9	93,0

Die **KTM-Gruppe** konnte den Absatz – unter Berücksichtigung der in Indien durch den KTM-Partner Bajaj verkauften DUKE 200, DUKE 390, RC 200 und RC 390 – im Geschäftsjahr 2016 weltweit auf 203.423 (+11% zum Vorjahr) Fahrzeuge der Marken KTM und Husqvarna steigern. Der Umsatz stieg auf € 1.141,8 Mio. (+12% gegenüber dem Vorjahr). Das EBIT konnte aufgrund der positiven Absatzund Umsatzentwicklung im Vergleich zum Vorjahr um € 7,7 Mio. auf € 102,8 Mio. (Vorjahr: € 95,1 Mio.) gesteigert werden.

Die **WP-Gruppe** steigerte im Geschäftsjahr 2016 den Umsatz um rund 15% von € 144,6 Mio. im Vergleichszeitraum des Vorjahres auf einen neuen Rekordwert von insgesamt € 166,1 Mio. Die Ergebnislage ist im Wesentlichen auf eine gute Fixkostendeckung auf dem derzeitigen Umsatzniveau zurückzuführen. Wesentlichen Einfluss auf das operative Ergebnis hatte der Verkauf einer nicht betriebsnotwendigen Immobilie.

Die **Pankl-Gruppe** erzielte im Geschäftsjahr 2016 einen Umsatz von € 186,0 Mio. (Vorjahr: € 173,6 Mio.). Das operative Ergebnis der Pankl-Gruppe erhöhte sich vor allem auf Grund des starken letzten Quartals bedingt durch ein reglementbedingt anziehendes Formel 1 Geschäft und erreichte mit € 13,2 Mio. (Vorjahr: € 10,2 Mio.) ein neues Rekordniveau. Die EBIT-Marge beläuft sich auf 7,1% (Vorjahr: 5,9%).

#### **Bilanzanalyse**

Die Bilanzstruktur der KTM Industries-Gruppe hat sich wie folgt entwickelt:

	2016		<b>2015</b> 1)		201	4
	Mio. €	in %	Mio. €	in %	Mio. €	in %
Langfristige Vermögenswerte	692,3	50%	637,6	54%	579,7	56%
Kurzfristige Vermögenswerte	699,5	50%	538,4	46%	451,4	44%
Vermögenswerte	1.391,8	100%	1.175,9	100%	1.031,1	100%
Eigenkapital	454,9	33%	386,6	33%	370,9	36%
Langfristige Schulden	502,9	36%	531,3	45%	411,7	40%
Kurzfristige Schulden	433,9	31%	258,1	22%	248,5	24%
Eigenkapital und Schulden	1.391,8	100%	1.175,9	100%	1.031,1	100%

<sup>&</sup>lt;sup>1)</sup> angepasst, siehe Anhang Punkt 5.

Die Bilanzsumme der KTM Industries-Gruppe erhöhte sich gegenüber dem Vorjahr um € 215,8 Mio. bzw. 18% auf € 1.391,8 Mio.

Die langfristigen Vermögenswerte sind im Geschäftsjahr 2016 um € 54,7 Mio. aufgrund der Investitionstätigkeit auf € 692,3 Mio. angestiegen. Ihr Anteil am gesamten Vermögen ist aber von 54% auf 50% gesunken. Die kurzfristigen Vermögenswerte haben sich um € 161,1 Mio. auf 699,5 Mio. erhöht. Diese Zunahme beruht zum einen auf dem wachstumsbedingten Anstieg der Vorräte und der Forderungen aus Lieferungen und Leistungen in Höhe von insgesamt € 20,4 Mio. sowie auf den um € 116,5 Mio. erhöhten Stand an Zahlungsmitteln zum Stichtag, welcher im Wesentlichen auf die Aufnahme eines € 120 Mio. Schuldscheindarlehens bei der operativen KTM AG zur Refinanzierung einer im April fälligen Anleihe zurückzuführen ist.

Das Eigenkapital erhöhte sich im Geschäftsjahr um € 68,3 Mio. von € 386,6 Mio. auf € 454,9 Mio. Die Eigenkapitalquote beträgt zum 31.12.2016 32,7% (Vorjahr: 32,9%), wobei der leichte Rückgang der Quote auf die Bilanzverlängerung im Zuge der vorzeitigen Refinanzierung bei KTM AG zurückzuführen ist. Die im abgelaufenen Geschäftsjahr getätigten Zukäufe von Minderheitenanteilen in Höhe von € 59,0 Mio. reduzierten das Eigenkapital in dieser Höhe; durch die eigenkapitalwirksame Begebung eines Perpetual Bonds in Höhe von € 60 Mio. konnte jedoch dieser Rückgang kompensiert werden. Aufgrund des positiven Periodenergebnisses in Höhe von € 89,0 Mio. abzüglich der Dividenden in Höhe von € 18,0 Mio. entwickelte sich damit das Eigenkapitel im Geschäftsjahr 2016 insgesamt positiv.

#### Liquiditätsanalyse

Der Cashflow aus dem operativen Bereich lag im Geschäftsjahr 2016 bei € 167,8 Mio. und damit über dem Vorjahreswert von € 106,9 Mio. Die Verbesserung des Cash-flows aus Betriebstätigkeit ist neben dem positiven Konzernergebnis auf diverse Maßnahmen zur Verbesserung des Working Capitals im Vergleich zur Vorjahresentwicklung zurückzuführen. Der Zahlungsmittelabfluss aus Investitionen betrug € -158,8 Mio. Nach Berücksichtigung des Cashflows aus Finanzierungsaktivitäten in Höhe von € 107,2 Mio. erhöhten sich die liquiden Mittel im Vergleich zum 31.12.2015 um € 116,5 Mio. auf € 251,6 Mio. im Geschäftsjahr 2016.

#### Investitionen

Im abgelaufenen Geschäftsjahr wurden in der KTM Industries-Gruppe € 144,4 Mio. (Vorjahr: € 133,0 Mio.) in Sachanlagen und Immaterielle Vermögenswerte investiert. Rund € 106,4 Mio. (Vorjahr: € 110,9 Mio.) stammen aus der KTM-Gruppe, wovon € 57,8 Mio. aktivierte Entwicklungskosten betreffen. Im laufenden Geschäftsjahr wurden bei KTM neben den gewohnt hohen Investitionen in Serienentwicklungsprojekte und in die Anschaffung von Werkzeugen erhebliche Kapazitäts- und Erweiterungsinvestitionen vorgenommen. Die Errichtung des neuen Motorsportgebäudes in Munderfing wurde abgeschlossen.

Die Pankl-Gruppe investierte im Geschäftsjahr 2016 in Sachanlagen und immaterielle Vermögenswerte € 24,0 Mio. (Vorjahr: € 11,6 Mio.). Die Investitionen verteilen sich wie folgt auf folgende Anlagengruppen: Immaterielle Vermögenswerte (€ 0,7 Mio.), Grundstücke, Gebäude, Maschinen und maschinelle Anlagen (€ 12,1 Mio.) und sonstige Sachanlagen sowie Anzahlungen (€ 11,2 Mio.). Vor allem auf Grund der angelaufenen Investitionen in das neue Antriebswerk lag die Investitionssumme damit deutlich über den Abschreibungen.

Die WP-Gruppe investierte im Geschäftsjahr 2016 in Sachanlagen und immaterielle Vermögenswerte € 12,8 Mio. (Vorjahr: € 10,5 Mio.). Im Wesentlichen betrafen die Investitionen die Errichtung einer neuen Auspufffertigung, eines Entwicklungszentrums für Rahmen- und Auspuffsysteme und das WP Motorsportzentrum.

#### 5. Nichtfinanzielle Leistungsindikatoren

#### Forschung und Entwicklung

Der Aufwand für Forschung und Entwicklung (vor Aktivierung von Entwicklungsleistungen) lag im Geschäftsjahr 2016 in der KTM Industries-Gruppe bei € 106,2 Mio. Die Produkte aller Konzernunternehmen bewegen sich in einem sehr anspruchsvollen Leistungsniveau, weshalb von den Kunden eine permanente Entwicklung und Weiterentwicklung gefordert wird. Der Produktlebenszyklus ist je nach Kunden stark abweichend.

In der Forschungs- und Entwicklungsabteilung beschäftigte **KTM** im Geschäftsjahr 2016 durchschnittlich 487 Mitarbeiter (Vorjahr: 382 Mitarbeiter), das entspricht 17,8% der gesamten Belegschaft. Rund € 92,6 Mio. (Vorjahr: € 68,8 Mio.) wurden im Geschäftsjahr 2016 in die Forschung und Entwicklung investiert, dies entspricht 8,1% des Gesamtumsatzes (+1,4 Prozentpunkte gegenüber dem Vorjahr).

Das abgelaufene Geschäftsjahr umfasste eine Vielzahl verschiedener Projekte in den Off-road- und Street-Segmenten. Allem voran steht die Serienüberleitung der KTM 1290 Super-Duke GT, mit der es KTM gelungen ist, das Sporttouring-Segment neu zu definieren. Das mit einer Reihe innovativer Sicherheitssysteme und neuartiger Komfortfunktionen ausgestatte Modell konnte in renommierten Vergleichstests durchwegs Bestnoten einfahren.

Ein weiteres zentrales Projekt stellte die Weiterentwicklung der KTM Adventure Modellreihe dar. Neben der Überarbeitung unzähliger Details zeichnen sich diese Modelle insbesondere durch ihre gänzlich neuentwickelte Voll-LED Scheinwerfereinheit und das neue TFT-Dashboard, das erstmals eine Vernetzung des Fahrers mit dem Motorrad ermöglicht, aus. Parallel dazu wurde die Entwicklung neuer HUSQVARNA Modelle im Straßensegment weiter vorangetrieben. Die im Rahmen der EICMA im November 2016 vorgestellten Fahrzeuge polarisieren insbesondere durch klare, auf das wesentliche reduzierte Designansätze. Im Geschäftsjahr 2016 wurde eine Vielzahl an F&E-Projekten in verschiedenen Stadien von Konzeptentwicklungen bis hin zu Serienanläufen vorangetrieben und erfolgreich abgeschlossen.

Bei der WP-Gruppe sind technische Innovationen und die Einführung neuer Produkte maßgeblich für die Stellung im Wettbewerb verantwortlich. In der WP-Gruppe lag der Aufwand für Forschung und Entwicklung im Geschäftsjahr 2016 bei € 4,5 Mio. (Vorjahr: € 4,4 Mio.). Die Produkte der WP-Gruppe bewegen sich in einem sehr anspruchsvollen Leistungsniveau, weshalb von den Kunden eine permanente Entwicklung und Weiterentwicklung gefordert wird. Ein Großteil der Entwicklungen erfolgt kundenspezifisch, wodurch eine Aktivierung von Entwicklungskosten im Unternehmen nur in sehr geringem Umfang vorgenommen wird. Um weiterhin die hohen Anforderungen erfüllen zu können wurden in 2016 die Bereiche F&E und Factory Racing aus strategischen Gesichtspunkten in die KTM-Gruppe eingegliedert.

Technologieführerschaft ist im Rennsport- und High Performance Bereich einer der wesentlichen Erfolgsfaktoren, dementsprechend nimmt Forschung und Entwicklung in den Unternehmen der Pankl-Gruppe eine zentrale Rolle ein. Die Gesamtaufwendungen für die intensiven Forschungs- und Entwicklungstätigkeiten beliefen sich im Geschäftsjahr 2016 auf € 13,2 Mio. (Vorjahr: € 12,6 Mio.). Ständige Verbesserung der Effizienz steht für Pankl an oberster Stelle. Im Segment Racing/High Performance konnte durch die Erarbeitung einer neuen Methode des Querschmiedens der Energieverbrauch in diesem Bereich über die gesamte Prozesskette reduziert werden. Für einen reibungslosen Einsatz der Endprodukte spielt das Material eine wichtige Rolle. Aus diesem Grund ist eine ständige Weiterentwicklung der Werkstofftechnik essentiell. So wurde ein Schmiedeprozess entwickelt, um eine gleichmäßigere und höhere Festigkeit Aluminiumradträgerrohlingen zu erhalten. Eines der herausragenden Produktinnovationen ist die Entwicklung eines Motorsportlagers für Supersportwagen mit Aluminiumradträger, welches weltweit einzigartig ist. Die Umsetzung eines Aluminiumpleuels zur Erzielung gewichtsmäßiger Vorteile befindet sich derzeit in der Finalisierungsphase, die ersten Motorversuche sind für Anfang 2017 geplant. Zudem wurden neue Beschichtungen für Lagerschale, Kolbenbolzen, Schrauben und Kolben entwickelt.

Durch Kooperationen mit universitären (Montanuniversität Leoben, TU Graz, TU Wien) und außeruniversitären Forschungseinrichtungen werden optimale Synergien im Entwicklungsbereich erreicht, um den hohen Ansprüchen der Branche gerecht zu werden. Auch in der Luftfahrt ist die ständige technologische Weiterentwicklung ein entscheidender Erfolgsfaktor.

#### Umweltbelange

#### Qualität

Die KTM Industries-Gruppe verfolgt einen konsequenten und nachhaltigen Weg der Verbesserung des Qualitätsmanagementsystems und sämtlicher interner und externer Prozesse zur Erstellung der Produkte, sowie eine rasche Reaktion auf Marktbedürfnisse.

Die **KTM-Gruppe** wendet ein prozessorientiertes Qualitätsmanagementsystem für sämtliche Tätigkeiten von der Produktidee über Marktanalysen, Designstudium, Konstruktion und Entwicklung, Zusammenarbeit mit den Zulieferbetrieben, Serienbeschaffung von Komponenten, Teilefertigung, Zusammenbau von Motor und Fahrzeug bis zu Verpackung und Versand an.

Die hohe Produktqualität wird durch fertigungsgerechtes Design, den Einsatz analytischer und statistischer Berechnungsmethoden, umfassende Prüfungen und Tests, Erfüllung relevanter Homologationsvorschriften, Fokussierung auf Prozessqualität, Kommunikation und Schulungsmaßnahmen bei KTM und bei den Zulieferbetrieben erreicht.

KTM wurde durch die Auditoren des TÜV Süd LG Österreich bescheinigt, dass die Forderungen von EN ISO 9001:2008 und des Deutschen Kraftfahrbundesamtes (KBA) mehr als erfüllt werden.

Die **WP-Gruppe** entwickelt und produziert für ihre Kunden in enger Zusammenarbeit maßgeschneiderte Komponenten mit den vereinbarten Qualitäts-, Kosten- und Terminzielen. Laufende Weiterentwicklung von Produkten und Prozessabläufen gehört zu den Kernkompetenzen der WP-Gruppe. Eine permanente Erweiterung des Know-hows und Null-Fehler-Prinzip sind Ziele zur Sicherung und Ausweitung der Produkt- und Kundenportfolios.

Die Entwicklung, Produktion und der Vertrieb qualitativ hochwertiger Produkte sind ein wesentlicher Bestandteil des Unternehmensleitbildes der **Pankl-Gruppe**. Diese Maxime wird durch eine lückenlose Qualitätssicherung im Hinblick auf die Produktqualität und durch eine Überwachung der Prozesse sichergestellt.

Zulassungen und Zertifizierungen garantieren dem Kunden höchste Produktqualität. Jährliche Überwachungsaudits gewährleisten darüber hinaus eine Weiterführung der Zertifizierungen. Entsprechend den Anforderungen der Automobil- und Luftfahrtindustrie verfügt die Pankl-Gruppe über Zertifizierungen gemäß ISO 9001, ISO 14001, ISO/TS 16949, ISO 27001, ISO 31000, VDA 6.1 sowie AS/EN 9100.

#### **Umwelt und Nachhaltigkeit**

Umweltgerechtes Handeln und nachhaltiges Wirtschaften haben auch für die KTM Industries-Gruppe hohe Priorität.

**KTM** ist sich als produzierendes Unternehmen der Verantwortung gegenüber der Umwelt bewusst. Als innovatives Beispiel für die gesamte Industrie gilt das von KTM eigens entwickelte Motorrad-Logistik-System auf Mehrweg-Metallplatten, durch das auf zusätzliches Verpackungsmaterial verzichtet werden kann.

KTM erfüllt bei allen neuen Offroad-Vergasern (EXC-Modelle) die Euro IV Norm, die europäische Abgasnorm für Motorräder. Diese Norm gilt nicht nur für neue, sondern auch für bestehende Fahrzeugtypen. Primär wird dies durch den Einsatz von Benzineinspritzsystemen möglich.

KTM schafft durch die strategische Führung, die Fokussierung auf die Entwicklung der Kern-kompetenzen, die ständige Verbesserung der Arbeitsprozesse, den partnerschaftlichen Umgang mit den Mitarbeitern und Lieferanten und das prozessorientierte Qualitätsmanagementsystem sowohl für die Gesellschaft als auch für die Aktionäre Mehrwert. Mit durchschnittlich 2.380 Mitarbeitern in Österreich ist KTM einer der größten Arbeitgeber in der Region.

KTM nutzt jede Möglichkeit, den Nachhaltigkeitsanforderungen eines modernen Unternehmens gerecht zu werden. So sind die Betriebs- und Verwaltungsgebäude ressourcenschonend und energieeffizient gebaut, die Kühlung der Prüfräume und des Werkzeugbaus wird mittels Grundwasser gesteuert, für Vor- und Fertigprodukte werden diverse Materialien sortengetrennt und Mehrweggebinde verwendet.

Die Produktionsgesellschaft in Mattighofen deckt ihren Bedarf zu einem großen Teil aus dem lokalen Beschaffungsmarkt, womit KTM eine aktive Rolle in der Schaffung und Erhaltung regionaler Wertschöpfung spielt.

Um natürlich begrenzte Ressourcen zu schonen, ist die **WP-Gruppe** auf eine möglichst vollständige Rohstoffausnutzung bedacht und setzt auf das Recycling von Aluminiumabfällen. Alle bestehenden umweltrechtlichen Bestimmungen und Auflagen werden erfüllt; erforderliche technische Werte unterliegen einer laufenden Untersuchung mit dem Ziel kontinuierlicher Verbesserungen. Um eine kostenoptimierte, nachhaltige, umwelt- und ressourcenschonende Produktion zu gewährleisten, wird ständig in neue und moderne Produktionsanlagen investiert.

Bei der **Pankl-Gruppe** beliefen sich die Energiekosten, gemessen am Umsatz, auf 1,8% und sind damit auf ähnlichem Niveau wie im Vorjahr (2015: 1,9%). Die Pankl-Gruppe hatte im abgelaufenen Geschäftsjahr keinen Aufwand im Zusammenhang mit dem Erwerb von CO2-Zertifikaten und ist auch nicht im Rahmen des Nationalen Allokationsplans (NAP) erfasst. Im Geschäftsjahr 2014 wurde die Erweiterung des Umweltmanagementsystems der Pankl-Gruppe hinsichtlich der Norm ISO 14001 gestartet und seither laufend ausgebaut.

#### Sozial- und Arbeitnehmerbelange

#### Mitarbeiter

Erfreulich stellt sich die Mitarbeiterentwicklung in der Gruppe dar. Im Geschäftsjahr 2016 konnten weitere 516 Mitarbeiter aufgenommen werden, davon 428 in Österreich. Die Gruppe beschäftigt zum 31.12.2016 5.069 Mitarbeiter (Vorjahr: 4.553 Mitarbeiter).

Um eine ständige Verbesserung im Bereich der Gesundheit und Sicherheit zu erreichen, werden von **KTM** unter anderem präventiv durchgeführte Maßnahmen hinsichtlich allgemeiner Sicherheit am Arbeitsplatz, Brandschutz, Maschinensicherheit sowie diverse Seminare zu gesundheits- und sicherheitsrelevanten Themenstellungen, die betriebliche Gesundheitsförderung sowie Maßnahmen zur Sicherstellung von geeigneten Arbeitsplätzen (Beleuchtung, Höhenbestimmungen, Anordnung der Arbeitsmittel, Einsatz von Arbeitshilfen inklusive) getätigt.

Mitarbeiter der WP sind ein wesentlicher Bestandteil des Die Mitarbeiterinnen und Unternehmenserfolgs. Ihre Identifikation mit dem Unternehmen und ihr Engagement für dessen Ziele leisten den entscheidenden Beitrag zum Unternehmenserfolg. Eine finanzielle Anerkennung von individueller Leistung durch moderne Vergütungsmodelle ist der WP-Gruppe ebenso wichtig, wie die Honorierung der Gesamtleistung der Belegschaft durch freiwillige Sozialleistungen. Daneben werden Potenziale der Mitarbeiter unter anderem durch ein hohes Maß an Eigenverantwortung gefordert und gefördert. Um den wachsenden Anforderungen gerecht zu werden, bietet die WP-Gruppe neben laufenden Fortbildungsmaßnahmen seinen Führungskräften bedarfsgerechte Personalentwicklungsprogramme. Die Programme sollen den Führungskräften nicht nur die Optimierung der eigenen Steuerungsfähigkeiten ermöglichen, sondern auch, sich persönlich weiterentwickeln zu können, um mit den Anforderungen besser zurechtzukommen und die eigene Effektivität und Effizienz zu erhöhen

Ein weiterer Schwerpunkt im Geschäftsjahr 2016 lag in der Erweiterung der Brandschutzschulungen, welche nun im Rahmen eines 4-Jahresplans mit praktischen Übungen auf 120 Mitarbeiter an den Standorten der **Pankl** in Bruck an der Mur und Kapfenberg ausgeweitet wurden. An den österreichischen Standorten wurden, zusätzlich zu der bestehenden Intranet-Plattform, sogenannte Infopoints errichtet, wo sich die Mitarbeiter zum Thema Arbeitssicherheit informieren können.

#### Gesellschaftsrechtliches Engagement

Die **KTM-Gruppe** unterstützt die von Heinz Kinigadner ins Leben gerufene "Wings for Life Stiftung für Rückenmarkforschung", in allen Marketingbelangen. "Wings for Life" ist eine gemeinnützige Gesellschaft mit dem Ziel, die Forschung und den medizinisch-wissenschaftlichen Fortschritt zur künftigen Heilung von Querschnittslähmung als Folge von Rückenmarksverletzungen zu fördern und zu beschleunigen.

Bei der **Pankl-Gruppe** erfolgt die Auswahl von sozialen Projekten, welche unterstützt werden sollen, direkt durch die einzelnen Unternehmen der Pankl-Gruppe, da diese die lokalen Gegebenheiten und Bedürfnisse am besten kennen. Wie bereits in den Jahren zuvor, legte Pankl auch 2016 wieder viel Wert auf die Gesundheit und Sicherheit der Mitarbeiter. Um einen wichtigen Beitrag für die eigene Gesundheit zu leisten, wurde das Angebot der Vorsorgeuntersuchung, sowie der Impfungen von einer Vielzahl von Mitarbeitern angenommen. Der arbeitsmedizinische Schwerpunkt lag im Geschäftsjahr 2016 beim Thema Hautschutz in der Produktion. Von unserer Arbeitsmedizinerin wurden Workshops durchgeführt, um den Mitarbeitern dieses Thema näher zu bringen und um Hautkrankheiten vorzubeugen. Zudem wurde 2016 an beiden österreichischen Standorten zusammen mit der AUVA ein Hautschutztag organisiert.

#### 6. Risikobericht

Für die Ausführungen zum Risikobericht und zum internen Kontroll- und Risikomanagementsystems im Hinblick auf den Rechnungslegungsprozess verweisen wird auf den Konzernanhang (Punkt 32 und 33) der KTM Industries AG.

#### 7. Angaben gemäß § 243a (Abs. 1) UGB

- 1. Das Grundkapital beträgt EUR 225.386.742. Es ist zerlegt in 225.386.742 Stück auf Inhaber lautende, nennbetragslose Stückaktien mit Stimmrecht, wobei jede Stammaktie am Grundkapital in gleichem Umfang beteiligt ist. Die Aktien gewähren die gewöhnlichen nach dem österreichischen Aktiengesetz den Aktionären zustehenden Rechte. Dazu zählt das Recht auf die Auszahlung der in der Hauptversammlung beschlossenen Dividende sowie das Recht auf Ausübung des Stimmrechtes in der Hauptversammlung. Sämtliche Aktien der Gesellschaft sind zum Handel an der Wiener Börse zugelassen. Seit dem 14. November 2016 notieren die Aktien der Gesellschaft auch an der SIX SWISS EXCHANGE (Zürich, Schweiz).
- 2. Dem Vorstand sind keine Beschränkungen bekannt, die Stimmrechte oder die Übertragung von Aktien betreffen.
- 3. Nach Kenntnis der Gesellschaft bestand per 31. Dezember 2016 folgende direkte oder indirekte Beteiligung am Kapital der KTM Industries AG, die zumindest 10 von Hundert betragen:

Pierer Industrie AG: 74,89%

- 4. Es gibt keine Aktien mit besonderen Kontrollrechten.
- 5. Es bestehen derzeit keine Mitarbeiterbeteiligungsmodelle.
- 6. Es bestehen keine über das Gesetz hinausgehenden Bestimmungen hinsichtlich der Mitglieder des Vorstandes und des Aufsichtsrates.
- 7. Möglichkeiten, Aktien auszugeben oder zurückzukaufen:

Der Vorstand der KTM Industries AG hat am 7. März 2014 beschlossen, von der Ermächtigung der ordentlichen Hauptversammlung der Gesellschaft vom 28.02.2013 gemäß § 65 Abs. 1 Z 4 und 8 AktG (Erwerb eigener Aktien und Verkauf der erworbenen eigenen Aktien) Gebrauch zu machen. Die Gesellschaft hat im März 2014 ein dem Ermächtigungsbeschluss entsprechendes Aktienrückkaufprogramm veröffentlicht und gestartet. Das Aktienrückkaufprogramm wurde am 29. Juli 2015 beendet. Im Zeitraum vom 13. März 2014 bis zum 29. Juli 2015 wurden 71.038 eigene Aktien zurückgekauft. Der Vorstand der KTM Industries AG hat am 28. August 2015 den Beschluss gefasst, die von ihr erworbenen 71.038 eigenen Aktien über die Wiener Börse zu verkaufen. Im Zeitraum vom 7. September 2015 bis zum 11. Dezember 2016 wurden alle 71.038 eigenen Aktien über die Wiener Börse verkauft. Zum Stichtag 11. Dezember 2016 verfügt die KTM Industries AG sohin über keine eigenen Aktien mehr.

- 8. Vereinbarungen der Gesellschaft, die bei einem Kontrollwechsel infolge eines Übernahmeangebotes wirksam werden, sich ändern oder enden sowie deren Wirkungen werden seitens der Gesellschaft nicht bekannt gegeben, da dies der Gesellschaft erheblich schaden würde.
- 9. Es existieren keine Entschädigungsvereinbarungen zwischen der Gesellschaft und ihren Vorstands- und Aufsichtsratsmitgliedern oder Arbeitnehmern für den Fall eines öffentlichen Übernahmeangebotes.

#### 8. Ausblick

Die Entwicklung der KTM Industries AG hängt von der Entwicklung der in den Konzern einbezogenen Tochterunternehmen ab.

Die KTM Industries-Gruppe setzt zukünftig weiterhin auf organisches Wachstum in ihren Kernbereichen durch Ausbau der Marktanteile und globales Wachstum, wobei ein starker Fokus auf den Emerging Markets liegt. Innerhalb der Konzernbereiche wird weiterhin auf die wechselseitige Nutzung der Synergiepotenziale sowie auf die Weiterentwicklung und Ausweitung der Kooperationsprojekte gesetzt.

Aufgrund der derzeitigen Auftragslage geht das Management in seiner Einschätzung auch für das Geschäftsjahr 2017 weiterhin von einer positiven Geschäftsentwicklung aus. Wie schon in den letzten Jahren werden sich auch in Zukunft die Märkte in den verschiedenen Kontinenten unterschiedlich entwickeln. Aus diesem Grund wird auf die kontinuierliche Überprüfung und kritische Beurteilung der Markt-, Produktivitäts- und Kostensituation Wert gelegt, um gegebenenfalls Sofortmaßnahmen zur Stabilisierung der angestrebten Ertragslage durchzuführen.

Insgesamt kann für alle Geschäftsbereiche der KTM Industries-Gruppe für das Geschäftsjahr 2017 ein positiver Ausblick gegeben werden.

Bei der **KTM-Gruppe** gestalten sich die wirtschaftlichen Rahmenbedingungen in den einzelnen Märkten weiterhin schwierig. Für das Jahr 2017 wird ein leichtes Wachstum des globalen Motorradmarktes erwartet. Aufgrund neuer Produkte, der konsequenten Umsetzung der Strategie sowie durch die Konzentration auf das Commercial Business Development zur quantitativen und qualitativen Weiterentwicklung der Vertriebspartner wird davon ausgegangen, weiterhin Marktanteile zu gewinnen.

Bei KTM werden in 2017 neue Modelle in den Handel gebracht. Die bereits auf internationalen Motorradmessen präsentierten KTM Street Modelle der ADVENTURE Reihe sowie die neuen naked Bike-Modelle "DUKE" werden im Jahr 2017 in den Markt eingeführt. Auch bei der Marke Husqvarna Motorcycles wird für 2017 ein weiteres Wachstum erwartet, da die Produktpalette um Straßenmotorradmodelle erweitert wird. Mittelfristig hat sich KTM das Ziel gesetzt, den jährlichen Absatz auf 300.000 Stück zu steigern. 2017 erwartet KTM eine weitere Steigerung sowohl bei Umsatz als auch Absatz.

für 2017 geplante Investitionsvolumen weiterhin auf hohem Niveau. liegt Investitionsschwerpunkte umfassen insbesondere neue Serienentwicklungsprojekte Infrastruktur- und Erweiterungsinvestitionen im Bereich der Entwicklung. KTM investiert am Standort Mattighofen rund € 25 Mio. in den Ausbau und die Erweiterung der Forschungs- und Entwicklungszentrale. Die Gesamtinvestition soll Ende 2017 abgeschlossen werden. Durch diese Erweiterungsinvestition werden mittelfristig rund 100 neue, hochqualifizierte Arbeitsplätze am Standort in Mattighofen geschaffen. Auch eine Erweiterung des Logistikzentrums sowie der Ausbau der Qualitätssicherung am Hauptstandort in Mattighofen werden in 2017 begonnen.

Bei der **WP-Gruppe** liegt der Auftragsstand in allen Geschäftsbereichen über dem Niveau des Vorjahres. Vorrangiges Ziel ist in diesem Jahr die Konsolidierung des Unternehmens auf dem nun angestiegenen Umsatzniveau und eine Verbesserung der operativen Ergebnismarge. Durch das konsequente Bekenntnis zu Innovation und Qualität ist die WP für die Zukunft bestens aufgestellt. In Kombination mit den erfolgreichen OEM Kunden und einem starken eigenen Vertriebsnetz ist die Basis für ein weiteres Wachstum gegeben. Trotz des hohen Investitionstempos geht die WP-Gruppe davon aus, dass 2017 ein solides Ergebnis erwirtschaftet werden kann.

Im Laufe des Geschäftsjahres 2016 haben sich bei der **Pankl-Gruppe** die Marktbedingungen, sowohl im Rennsport- als auch im Aerospacebereich, verbessert. Besonders erfreulich war, dass in vielen Bereichen spürbare Produktivitätsverbesserungen erreicht werden konnten und diese in Verbindung mit der gestiegenen Nachfrage zu überproportionalen Ergebnisverbesserungen geführt haben. Zu Beginn des Geschäftsjahres 2017 liegen die Auftragsstände der Töchter über denen des Vorjahres. 2017 wird vor allem der Inbetriebnahme des neuen High Performance Antriebswerkes in Kapfenberg, der mit Abstand größten Investition der bisherigen Unternehmensgeschichte, herausragende Bedeutung zukommen.

Durch die insgesamt stabile finanzielle Situation der Tochterunternehmen, mit soliden Eigenkapitalquoten und einer fristenkongruenten Finanzierung, werden sich für die Unternehmen der KTM Industries-Gruppe auch 2017 neue Chancen am Markt ergeben.

Wels, am 10. März 2017

Der Vorstand der KTM Industries AG

Dipl.-Ing/Stefah

Ing. Alfred Hörterhu

Mag. Friedrich Roithner, CFO

Mag. Wolfgang Plasser

### Bilanz zum 31. Dezember 2016

### Aktiva

AKUVA	31.12.2016 EUR	31.12.2015 TEUR
A. Anlagevermögen:		
I. Immaterielle Vermögensgegenstände:		
Konzessionen, gewerbliche Schutzrechte und ähnliche Rechte und Vorteile sowie daraus abgeleitete Lizenzen	3.180,28	3
II. Sachanlagen:		
Andere Anlagen, Betriebs- und Geschäftsausstattung	623.717,11	644
2. Geleistete Anzahlungen und Anlagen in Bau	0,00	8
	623.717,11	652
III. Finanzanlagen:		
Anteile an verbundenen Unternehmen     (davon Umgründungsmehrwert		
EUR 34.275.720,66; Vorjahr: TEUR 34.276)	386.388.687,29	349.551
2. Beteiligungen	0,00	4.583
3. Wertpapiere (Wertrechte) des Anlagevermögens	5.173.490,47	540
	391.562.177,76	354.675
	392.189.075,15	355.330
B. Umlaufvermögen:		
I. Forderungen und sonstige Vermögensgegenstände:		
1. Forderungen aus Lieferungen und Leistungen	20.144,41	9
davon mit einer Restlaufzeit von mehr als einem Jahr	0,00	0
2. Forderungen gegenüber verbundenen Unternehmen	71.260.367,12	57.423
davon mit einer Restlaufzeit von mehr als einem Jahr	40.990.248,61	30.322
<ol> <li>Forderungen gegenüber Unternehmen, mit denen ein Beteiligungsverhältnis besteht</li> </ol>	66.721,09	61
davon mit einer Restlaufzeit von mehr als einem Jahr	0,00	0
4. Sonstige Forderungen und Vermögensgegenstände	1.544.221,00	1.430
davon mit einer Restlaufzeit von mehr als einem Jahr	1.235.894,91	1.265
	72.891.453,62	58.923
II. Kassenbestand, Guthaben bei Kreditinstituten	2.705.137,32	329
	75.596.590,94	59.252
C. Rechnungsabgrenzungsposten	214.671,89	295
	468.000.337,98	414.876

<b>Pass</b>	iva

Page	Passiva	31.12.2016 EUR	31.12.2015 TEUR
Nemkapital (Grundkapital):   Gezeichnetes Nennkapital	A. Eigenkapital:		
Rezeichnetes Nennkapital   1. Eigene Anteile   2.0.00   2.25.386.742,00   2.25.326   2			
III. Eigene Anteile   2,5366.742,00   225.366   1379.804.40   225.366   1379.804.40   225.366   1379.804.40   465   465	· · · · · · · · · · · · · · · · · · ·	225.386.742,00	225.387
IIII. Kapitalrücklagen:   Gebundene   9,949.091,87   9,859     IV. Gewinnrücklage:   Gesetzliche Rücklage   1,379,804,44   465     V. Bilanzgewinn (davon Gewinnr-Verlustvortrag   19,574,449,36   8,851     EUR 2.091,508,97; Vorjahr: TEUR -112   19,574,449,36   1,600,000,000   0,000,000   0,000,000   0,000,00	•		
III. Kapitalrücklagen:   Gebundene   9.949.091,87   9.859     IV. Gewinnrücklage:   Gesetzliche Rücklage   1.379.804,44   465     V. Bilanzgewinn (davon Gewinn-/Verlustvortrag   19.574.449,36   8.851   256.290.087,67   244.501     EUR 2.091.508,97; Vorjahr: TEUR -112   256.290.087,67   244.501     B. Rückstellungen:   70.200.00   120   2.56.290.087,67   882     E. Rückstellungen   70.200.00   120   2.063.098,97   882     C. Verbindlichkeiten:   1.3792.898,97   882     C. Verbindlichkeiten:   1.4 Anleihen   1.17.800.000,00   76.010   4.000   7.5000     davon mit einer Restleutzeit bis zu einem Jahr   1.17.800.000,00   75.000	II. Eigene Anteile	0,00	-
N. Gewinnrücklage:   Gesetzliche Rücklage   1.379.804,44   465   1.379.804,44   465   1.379.804,44   465   1.379.804,44   465   1.379.804,44   465   1.379.804,44   465   1.379.804,47   465   1.379.804,47   465   1.379.804,47   465   1.379.804,47   465   1.379.804,47   465   1.379.804,47   465   1.379.804,47   465   1.379.804,47   465   1.379.804,47   465   1.379.804,47   465   1.379.804,47   465   1.379.804,47   465   1.379.804,47   465   1.379.804,47   465   1.379.804,47   4.450   4.450		225.386.742,00	225.326
N. Gewinnrücklage:   Gesetzliche Rücklage   1.379.804,44   465     V. Bilanzgewinn (davon Gewinn-/Verlustvortrag EUR 2.091.508,97; Vorjahr: TEUR -112)   256.290.087,67   244.501     B. Rückstellungen:   70.200,00   120     2. Sonstige Rückstellungen   7.0200,00   120     2. Sonstige Rückstellungen   7.0200,00   76.010     2. Sonstige Rückstellungen   7.0200,00   76.010     4 davon mit einer Restlaufzeit bis zu einem Jahr   7.0200,00   76.010     4 davon mit einer Restlaufzeit bis zu einem Jahr   7.0200,00   7.0200,	III. Kapitalrücklagen:		
Sesetzliche Rücklage   1.379.804,44   465   V. Bilanzgewinn (davon Gewinn-/Verlustvortrag EUR 2.091.508,97; Vorjahr: TEUR -112)   19.574.449,36   244.501   256.290.087,67   244.501   244.501   256.290.087,67   244.501   244.501   256.290.087,67   244.501   244.501   256.290.087,67   244.501   244.501   256.290.087,67   244.501   256.290.087,67   244.501   256.290.087,67   244.501   256.290.087,67   244.501   256.290.087,67   244.501   256.290.087,67   244.501   256.290.087,67   244.501   256.290.087,67   244.501   256.290.087,67   244.501   256.290.087,67   244.501   256.290.087,67   256.200   256		9.949.091,87	9.859
V. Bilanzgewinn (davon Gewinn-/Verlustvortrag EUR 2.091.508,97; Vorjahr: TEUR -112)         19.574.449,36 256.290.087,67 244.501         8.851 256.290.087,67 244.501           B. Rückstellungen:         256.290.087,67 204.501         244.501           B. Rückstellungen:         1. Abfertigungsrückstellungen         70.200,00 20         120 2.063.098,97 20         762 2.063.098,9	IV. Gewinnrücklage:		
B. Rückstellungen:   1. Abfertigungsrückstellungen   70.200,00   120   2.063.098,97   762	· ·	1.379.804,44	465
B. Rückstellungen:         256.290.087,67         244.501           1. Abfertigungsrückstellungen         70.200,00         120           2. Sonstige Rückstellungen         1.992.898,97         762           2. Cossige Rückstellungen         2.063.098,97         882           C. Verbindlichkeiten:           1. Anleihen         117.800.000,00         76.010           davon mit einer Restlaufzeit bis zu einem Jahr         0.00         1.010           davon mit einer Restlaufzeit von mehr als einem Jahr         24.500.000,00         56.500           2. Schuldscheindarlehen         4.000.000,00         56.500           davon mit einer Restlaufzeit bis zu einem Jahr         0.00         0           davon mit einer Restlaufzeit von mehr als einem Jahr         24.500.000,00         30.000           3. Namensschuldverschreibungen         30.000.000,00         30.000           davon mit einer Restlaufzeit bis zu einem Jahr         0.00         0           davon mit einer Restlaufzeit bis zu einem Jahr         30.000.000,00         2.336           davon mit einer Restlaufzeit bis zu einem Jahr         30.000.000,00         0           5. Verbindlichkeiten aus Lieferungen und Leistungen         1.471.570,14         632           davon mit einer Restlaufzeit bis zu einem Jahr         0,00		10 574 440 00	0.054
B. Rückstellungen:         1. Abfertigungsrückstellungen       70.200,00       120         2. Sonstige Rückstellungen       1.992.898,97       762         2.063.098,97       882         C. Verbindlichkeiten:         1. Anleihen       117.800.000,00       76.010         davon mit einer Restlaufzeit bis zu einem Jahr       0.00       1.010         davon mit einer Restlaufzeit von mehr als einem Jahr       0.00       0         2. Schuldscheindarlehen       24.500.000,00       56.500         davon mit einer Restlaufzeit von mehr als einem Jahr       0.00       0         3. Namensschuldverschreibungen       30.000.000,00       30.000         3. Namensschuldverschreibungen       30.000.000,00       30.000         davon mit einer Restlaufzeit bis zu einem Jahr       0.00       0         davon mit einer Restlaufzeit bis zu einem Jahr       30.000.000,00       2.336         davon mit einer Restlaufzeit bis zu einem Jahr       0.00       2.336         davon mit einer Restlaufzeit bis zu einem Jahr       30.000.000,00       0         5. Verbindlichkeiten aus Lieferungen und Leistungen       1.471.570,14       632         davon mit einer Restlaufzeit bis zu einem Jahr       0.00       0         6. Verbindlichkeiten gegenüber verbundene	EUR 2.091.508,97; Vorjahr: TEUR -112)		
1. Abfertigungsrückstellungen       70.200,00       120         2. Sonstige Rückstellungen       1.992.898,97       762         2.063.098,97       882         C. Verbindlichkeiten:         1. Anleihen       117.800.000,00       76.010         davon mit einer Restlaufzeit bis zu einem Jahr       0,00       1.010         davon mit einer Restlaufzeit bis zu einem Jahr       117.800.000,00       56.500         davon mit einer Restlaufzeit bis zu einem Jahr       0,00       0         davon mit einer Restlaufzeit bis zu einem Jahr       24.500.000,00       56.500         3. Namensschuldverschreibungen       30.000.000,00       30.000         davon mit einer Restlaufzeit bis zu einem Jahr       0,00       0         davon mit einer Restlaufzeit bis zu einem Jahr       30.000.000,00       30.000         4. Verbindlichkeiten gegenüber Kreditinstituten       30.000.000,00       2.336         davon mit einer Restlaufzeit bis zu einem Jahr       0,00       2.336         davon mit einer Restlaufzeit bis zu einem Jahr       1.471.570,14       632         davon mit einer Restlaufzeit bis zu einem Jahr       1.471.570,14       632         davon mit einer Restlaufzeit bis zu einem Jahr       2.996.908,83       1.343         davon mit einer Restlaufzeit bis zu einem Jahr	D. D" detallers of	256.290.087,67	244.501
2. Sonstige Rückstellungen         1.992.898,97         762           C. Verbindlichkeiten:           1. Anleihen         117.800.000,00         76.010           davon mit einer Restlaufzeit bis zu einem Jahr         0,00         1.010           davon mit einer Restlaufzeit von mehr als einem Jahr         117.800.000,00         75.000           2. Schuldscheindarlehen         24.500.000,00         56.500           davon mit einer Restlaufzeit bis zu einem Jahr         0,00         0           davon mit einer Restlaufzeit von mehr als einem Jahr         24.500.000,00         56.500           3. Namensschuldverschreibungen         30.000.000,00         30.000           davon mit einer Restlaufzeit bis zu einem Jahr         0,00         0           4. Verbindlichkeiten gegenüber Kreditinstituten         30.000.000,00         2.336           davon mit einer Restlaufzeit von mehr als einem Jahr         0,00         2.336           davon mit einer Restlaufzeit von mehr als einem Jahr         30.000.000,00         0           5. Verbindlichkeiten aus Lieferungen und Leistungen         1.471.570,14         632           davon mit einer Restlaufzeit von mehr als einem Jahr         0,00         0           6. Verbindlichkeiten gegenüber verbundenen Unternehmen         2.996.908,83         1.343           davon mit	<del>-</del>		
C. Verbindlichkeiten:         1. Anleihen         117.800.000,00         76.010           davon mit einer Restlaufzeit bis zu einem Jahr         0.00         1.010           davon mit einer Restlaufzeit von mehr als einem Jahr         117.800.000,00         75.000           2. Schuldscheindarlehen         24.500.000,00         56.500           davon mit einer Restlaufzeit bis zu einem Jahr         0.00         0           davon mit einer Restlaufzeit von mehr als einem Jahr         24.500.000,00         56.500           3. Namensschuldverschreibungen         30.000.000,00         30.000           davon mit einer Restlaufzeit bis zu einem Jahr         0,00         0           davon mit einer Restlaufzeit von mehr als einem Jahr         30.000.000,00         30.000           4. Verbindlichkeiten gegenüber Kreditinstituten         30.000.000,00         2.336           davon mit einer Restlaufzeit von mehr als einem Jahr         30.000.000,00         0           5. Verbindlichkeiten aus Lieferungen und Leistungen         1.471.570,14         632           davon mit einer Restlaufzeit bis zu einem Jahr         0.00         0           6. Verbindlichkeiten gegenüber verbundenen Unternehmen         2.996.908,83         1.343           davon mit einer Restlaufzeit von mehr als einem Jahr         0,00         0           7. Sonstige Verbindl			
C. Verbindlichkeiten:         1. Anleihen       117.800.000,00       76.010         davon mit einer Restlaufzeit bis zu einem Jahr       0,00       1.010         davon mit einer Restlaufzeit von mehr als einem Jahr       117.800.000,00       75.000         2. Schuldscheindarlehen       24.500.000,00       56.500         davon mit einer Restlaufzeit bis zu einem Jahr       0,00       0         davon mit einer Restlaufzeit von mehr als einem Jahr       24.500.000,00       56.500         3. Namensschuldverschreibungen       30.000.000,00       30.000         davon mit einer Restlaufzeit bis zu einem Jahr       0,00       0         davon mit einer Restlaufzeit bis zu einem Jahr       30.000.000,00       30.000         4. Verbindlichkeiten gegenüber Kreditinstituten       30.000.000,00       2.336         davon mit einer Restlaufzeit bis zu einem Jahr       30.000.000,00       0         5. Verbindlichkeiten aus Lieferungen und Leistungen       1.471.570,14       632         davon mit einer Restlaufzeit bis zu einem Jahr       0,00       0         6. Verbindlichkeiten gegenüber verbundenen Unternehmen       2.996.908,83       1.343         davon mit einer Restlaufzeit bis zu einem Jahr       0,00       0         7. Sonstige Verbindlichkeiten       2.256.821,33       2.672 <td>Sonstige Rückstellungen</td> <td></td> <td></td>	Sonstige Rückstellungen		
1. Anleihen       117.800.000,00       76.010         davon mit einer Restlaufzeit bis zu einem Jahr       0,00       1.010         davon mit einer Restlaufzeit von mehr als einem Jahr       117.800.000,00       75.000         2. Schuldscheindarlehen       24.500.000,00       56.500         davon mit einer Restlaufzeit bis zu einem Jahr       0,00       0         davon mit einer Restlaufzeit von mehr als einem Jahr       24.500.000,00       56.500         3. Namensschuldverschreibungen       30.000.000,00       30.000         davon mit einer Restlaufzeit bis zu einem Jahr       0,00       0         davon mit einer Restlaufzeit von mehr als einem Jahr       30.000.000,00       30.000         4. Verbindlichkeiten gegenüber Kreditinstituten       30.000.000,00       2.336         davon mit einer Restlaufzeit bis zu einem Jahr       0,00       2.336         davon mit einer Restlaufzeit bis zu einem Jahr       30.000.000,00       0         5. Verbindlichkeiten aus Lieferungen und Leistungen       1.471.570,14       632         davon mit einer Restlaufzeit bis zu einem Jahr       0,00       0         6. Verbindlichkeiten gegenüber verbundenen Unternehmen       2.996.908,83       1.343         davon mit einer Restlaufzeit bis zu einem Jahr       0,00       0         7. Sonstige Verbindlichkeiten </td <td>- · · · · · · · · · · ·</td> <td>2.063.098,97</td> <td>882</td>	- · · · · · · · · · · ·	2.063.098,97	882
davon mit einer Restlaufzeit bis zu einem Jahr         0,00         1.010           davon mit einer Restlaufzeit von mehr als einem Jahr         117.800.000,00         75.000           2. Schuldscheindarlehen         24.500.000,00         56.500           davon mit einer Restlaufzeit bis zu einem Jahr         0,00         0           davon mit einer Restlaufzeit von mehr als einem Jahr         24.500.000,00         56.500           3. Namensschuldverschreibungen         30.000.000,00         30.000           davon mit einer Restlaufzeit bis zu einem Jahr         0,00         0           davon mit einer Restlaufzeit von mehr als einem Jahr         30.000.000,00         30.000           4. Verbindlichkeiten gegenüber Kreditinstituten         30.000.000,00         2.336           davon mit einer Restlaufzeit bis zu einem Jahr         30.000.000,00         0           5. Verbindlichkeiten aus Lieferungen und Leistungen         1.471.570,14         632           davon mit einer Restlaufzeit bis zu einem Jahr         0,00         0           6. Verbindlichkeiten gegenüber verbundenen Unternehmen         2.996.908,83         1.343           davon mit einer Restlaufzeit bis zu einem Jahr         0,00         0           7. Sonstige Verbindlichkeiten         2.256.821,33         2.672           davon mit einer Restlaufzeit bis zu einem Jahr			
davon mit einer Restlaufzeit von mehr als einem Jahr         117.800.000,00         75.000           2. Schuldscheindarlehen         24.500.000,00         56.500           davon mit einer Restlaufzeit bis zu einem Jahr         0,00         0           davon mit einer Restlaufzeit von mehr als einem Jahr         24.500.000,00         56.500           3. Namensschuldverschreibungen         30.000.000,00         30.000           davon mit einer Restlaufzeit bis zu einem Jahr         0,00         0           davon mit einer Restlaufzeit von mehr als einem Jahr         30.000.000,00         30.000           4. Verbindlichkeiten gegenüber Kreditinstituten         30.000.000,00         2.336           davon mit einer Restlaufzeit bis zu einem Jahr         0,00         2.336           davon mit einer Restlaufzeit bis zu einem Jahr         30.000.000,00         0           5. Verbindlichkeiten aus Lieferungen und Leistungen         1.471.570,14         632           davon mit einer Restlaufzeit bis zu einem Jahr         0,00         0           6. Verbindlichkeiten gegenüber verbundenen Unternehmen         2.996.908,83         1.343           davon mit einer Restlaufzeit bis zu einem Jahr         0,00         0           7. Sonstige Verbindlichkeiten         2.256.821,33         2.672           davon mit einer Restlaufzeit bis zu einem Jahr	1. Anleihen	117.800.000,00	76.010
2. Schuldscheindarlehen       24.500.000,00       56.500         davon mit einer Restlaufzeit bis zu einem Jahr       0,00       0         davon mit einer Restlaufzeit von mehr als einem Jahr       24.500.000,00       56.500         3. Namensschuldverschreibungen       30.000.000,00       30.000         davon mit einer Restlaufzeit bis zu einem Jahr       0,00       0         davon mit einer Restlaufzeit von mehr als einem Jahr       30.000.000,00       30.000         4. Verbindlichkeiten gegenüber Kreditinstituten       30.000.000,00       2.336         davon mit einer Restlaufzeit bis zu einem Jahr       0,00       2.336         davon mit einer Restlaufzeit von mehr als einem Jahr       30.000.000,00       0         5. Verbindlichkeiten aus Lieferungen und Leistungen       1.471.570,14       632         davon mit einer Restlaufzeit bis zu einem Jahr       0,00       0         6. Verbindlichkeiten gegenüber verbundenen Unternehmen       2.996.908,83       1.343         davon mit einer Restlaufzeit bis zu einem Jahr       2.996.908,83       1.343         davon mit einer Restlaufzeit von mehr als einem Jahr       0,00       0         7. Sonstige Verbindlichkeiten       2.256.821,33       2.672         davon mit einer Restlaufzeit von mehr als einem Jahr       1.996.442,89       2.419 <td< td=""><td>davon mit einer Restlaufzeit bis zu einem Jahr</td><td>0,00</td><td>1.010</td></td<>	davon mit einer Restlaufzeit bis zu einem Jahr	0,00	1.010
davon mit einer Restlaufzeit bis zu einem Jahr         0,00         0           davon mit einer Restlaufzeit von mehr als einem Jahr         24.500.000,00         56.500           3. Namensschuldverschreibungen         30.000.000,00         30.000           davon mit einer Restlaufzeit bis zu einem Jahr         0,00         0           davon mit einer Restlaufzeit von mehr als einem Jahr         30.000.000,00         30.000           4. Verbindllichkeiten gegenüber Kreditinstituten         30.000.000,00         2.336           davon mit einer Restlaufzeit bis zu einem Jahr         0,00         2.336           davon mit einer Restlaufzeit von mehr als einem Jahr         30.000.000,00         0           5. Verbindllichkeiten aus Lieferungen und Leistungen         1.471.570,14         632           davon mit einer Restlaufzeit bis zu einem Jahr         0,00         0           6. Verbindllichkeiten gegenüber verbundenen Unternehmen         2.996.908,83         1.343           davon mit einer Restlaufzeit bis zu einem Jahr         0,00         0           7. Sonstige Verbindlichkeiten         2.256.821,33         2.672           davon aus Steuern         82.920,46         328           davon mit einer Restlaufzeit bis zu einem Jahr         1.996.442,89         2.419           davon mit einer Restlaufzeit bis zu einem Jahr         260.3		•	
davon mit einer Restlaufzeit von mehr als einem Jahr         24.500.000,00         56.50           3. Namensschuldverschreibungen         30.000.000,00         30.000           davon mit einer Restlaufzeit bis zu einem Jahr         0,00         0           davon mit einer Restlaufzeit von mehr als einem Jahr         30.000.000,00         30.000           4. Verbindlichkeiten gegenüber Kreditinstituten         30.000.000,00         2.336           davon mit einer Restlaufzeit bis zu einem Jahr         0,00         2.336           davon mit einer Restlaufzeit von mehr als einem Jahr         30.000.000,00         0           5. Verbindlichkeiten aus Lieferungen und Leistungen         1.471.570,14         632           davon mit einer Restlaufzeit bis zu einem Jahr         0,00         0           6. Verbindlichkeiten gegenüber verbundenen Unternehmen         2.996.908,83         1.343           davon mit einer Restlaufzeit bis zu einem Jahr         0,00         0           7. Sonstige Verbindlichkeiten         2.256.821,33         2.672           davon aus Steuern         82.920,46         328           davon mit einer Restlaufzeit bis zu einem Jahr         1.996.442,89         2.419           davon mit einer Restlaufzeit bis zu einem Jahr         260.378,44         253           209.025.300,30         169.493	Schuldscheindarlehen	24.500.000,00	56.500
3. Namensschuldverschreibungen       30.000.000,00       30.000         davon mit einer Restlaufzeit bis zu einem Jahr       0,00       0         davon mit einer Restlaufzeit von mehr als einem Jahr       30.000.000,00       30.000         4. Verbindlichkeiten gegenüber Kreditinstituten       30.000.000,00       2.336         davon mit einer Restlaufzeit bis zu einem Jahr       0,00       2.336         davon mit einer Restlaufzeit von mehr als einem Jahr       30.000.000,00       0         5. Verbindlichkeiten aus Lieferungen und Leistungen       1.471.570,14       632         davon mit einer Restlaufzeit bis zu einem Jahr       0,00       0         6. Verbindlichkeiten gegenüber verbundenen Unternehmen       2.996.908,83       1.343         davon mit einer Restlaufzeit bis zu einem Jahr       2.996.908,83       1.343         davon mit einer Restlaufzeit von mehr als einem Jahr       0,00       0         7. Sonstige Verbindlichkeiten       2.256.821,33       2.672         davon aus Steuern       82.920,46       328         davon mit einer Restlaufzeit bis zu einem Jahr       1.996.442,89       2.419         davon mit einer Restlaufzeit bis zu einem Jahr       260.378,44       253         209.025.300,30       169.493         davon mit einer Restlaufzeit bis zu einem Jahr       6.464.921,86 </td <td>davon mit einer Restlaufzeit bis zu einem Jahr</td> <td>0,00</td> <td>0</td>	davon mit einer Restlaufzeit bis zu einem Jahr	0,00	0
davon mit einer Restlaufzeit bis zu einem Jahr         0,00         0           davon mit einer Restlaufzeit von mehr als einem Jahr         30.000.000,00         30.000           4. Verbindlichkeiten gegenüber Kreditinstituten         30.000.000,00         2.336           davon mit einer Restlaufzeit bis zu einem Jahr         0,00         2.336           davon mit einer Restlaufzeit von mehr als einem Jahr         30.000.000,00         0           5. Verbindlichkeiten aus Lieferungen und Leistungen         1.471.570,14         632           davon mit einer Restlaufzeit bis zu einem Jahr         0,00         0           6. Verbindlichkeiten gegenüber verbundenen Unternehmen         2.996.908,83         1.343           davon mit einer Restlaufzeit bis zu einem Jahr         0,00         0           7. Sonstige Verbindlichkeiten         2.256.821,33         2.672           davon aus Steuern         82.920,46         328           davon im Rahmen der sozialen Sicherheit         17.173,30         27           davon mit einer Restlaufzeit bis zu einem Jahr         260.378,44         253           davon mit einer Restlaufzeit von mehr als einem Jahr         6.464.921,86         7.740           davon mit einer Restlaufzeit bis zu einem Jahr         6.464.921,86         7.740           davon mit einer Restlaufzeit bis zu einem Jahr         6	davon mit einer Restlaufzeit von mehr als einem Jahr	24.500.000,00	56.500
davon mit einer Restlaufzeit von mehr als einem Jahr       30.000.000,00       30.000         4. Verbindlichkeiten gegenüber Kreditinstituten       30.000.000,00       2.336         davon mit einer Restlaufzeit bis zu einem Jahr       0,00       2.336         davon mit einer Restlaufzeit von mehr als einem Jahr       30.000.000,00       0         5. Verbindlichkeiten aus Lieferungen und Leistungen       1.471.570,14       632         davon mit einer Restlaufzeit bis zu einem Jahr       0,00       0         6. Verbindlichkeiten gegenüber verbundenen Unternehmen       2.996.908,83       1.343         davon mit einer Restlaufzeit bis zu einem Jahr       2.996.908,83       1.343         davon mit einer Restlaufzeit von mehr als einem Jahr       0,00       0         7. Sonstige Verbindlichkeiten       2.256.821,33       2.672         davon aus Steuern       82.920,46       328         davon mit einer Restlaufzeit bis zu einem Jahr       1.996.442,89       2.419         davon mit einer Restlaufzeit von mehr als einem Jahr       260.378,44       253         davon mit einer Restlaufzeit von mehr als einem Jahr       6.464.921,86       7.740         davon mit einer Restlaufzeit von mehr als einem Jahr       6.20.378,44       161.753         D. Rechnungsabgrenzungsposten       621.851,04       0 <td>Namensschuldverschreibungen</td> <td>30.000.000,00</td> <td>30.000</td>	Namensschuldverschreibungen	30.000.000,00	30.000
4. Verbindlichkeiten gegenüber Kreditinstituten       30.000.000,00       2.336         davon mit einer Restlaufzeit bis zu einem Jahr       0,00       2.336         davon mit einer Restlaufzeit von mehr als einem Jahr       30.000.000,00       0         5. Verbindlichkeiten aus Lieferungen und Leistungen       1.471.570,14       632         davon mit einer Restlaufzeit bis zu einem Jahr       0,00       0         6. Verbindlichkeiten gegenüber verbundenen Unternehmen       2.996.908,83       1.343         davon mit einer Restlaufzeit bis zu einem Jahr       2.996.908,83       1.343         davon mit einer Restlaufzeit von mehr als einem Jahr       0,00       0         7. Sonstige Verbindlichkeiten       2.256.821,33       2.672         davon aus Steuern       82.920,46       328         davon mit einer Restlaufzeit bis zu einem Jahr       17.173,30       27         davon mit einer Restlaufzeit bis zu einem Jahr       1.996.442,89       2.419         davon mit einer Restlaufzeit von mehr als einem Jahr       260.378,44       253         209.025.300,30       169.493         davon mit einer Restlaufzeit bis zu einem Jahr       6.464.921,86       7.740         davon mit einer Restlaufzeit von mehr als einem Jahr       202.560.378,44       161.753         D. Rechnungsabgrenzungsposten       621	davon mit einer Restlaufzeit bis zu einem Jahr	0,00	0
davon mit einer Restlaufzeit bis zu einem Jahr         0,00         2.336           davon mit einer Restlaufzeit von mehr als einem Jahr         30.000.000,00         0           5. Verbindlichkeiten aus Lieferungen und Leistungen         1.471.570,14         632           davon mit einer Restlaufzeit bis zu einem Jahr         0,00         0           6. Verbindlichkeiten gegenüber verbundenen Unternehmen         2.996.908,83         1.343           davon mit einer Restlaufzeit bis zu einem Jahr         2.996.908,83         1.343           davon mit einer Restlaufzeit von mehr als einem Jahr         0,00         0           7. Sonstige Verbindlichkeiten         2.256.821,33         2.672           davon aus Steuem         82.920,46         328           davon im Rahmen der sozialen Sicherheit         17.173,30         27           davon mit einer Restlaufzeit bis zu einem Jahr         1.996.442,89         2.419           davon mit einer Restlaufzeit von mehr als einem Jahr         260.378,44         253           davon mit einer Restlaufzeit bis zu einem Jahr         6.464.921,86         7.740           davon mit einer Restlaufzeit von mehr als einem Jahr         202.560.378,44         161.753           D. Rechnungsabgrenzungsposten         621.851,04         0	davon mit einer Restlaufzeit von mehr als einem Jahr	30.000.000,00	30.000
davon mit einer Restlaufzeit von mehr als einem Jahr       30.000.000,00       0         5. Verbindlichkeiten aus Lieferungen und Leistungen       1.471.570,14       632         davon mit einer Restlaufzeit bis zu einem Jahr       1.471.570,14       632         davon mit einer Restlaufzeit von mehr als einem Jahr       0,00       0         6. Verbindlichkeiten gegenüber verbundenen Unternehmen       2.996.908,83       1.343         davon mit einer Restlaufzeit bis zu einem Jahr       2.996.908,83       1.343         davon mit einer Restlaufzeit von mehr als einem Jahr       0,00       0         7. Sonstige Verbindlichkeiten       2.256.821,33       2.672         davon aus Steuern       82.920,46       328         davon im Rahmen der sozialen Sicherheit       17.173,30       27         davon mit einer Restlaufzeit bis zu einem Jahr       1.996.442,89       2.419         davon mit einer Restlaufzeit von mehr als einem Jahr       260.378,44       253         209.025.300,30       169.493         davon mit einer Restlaufzeit bis zu einem Jahr       6.464.921,86       7.740         davon mit einer Restlaufzeit von mehr als einem Jahr       202.560.378,44       161.753         D. Rechnungsabgrenzungsposten       621.851,04       0	Verbindlichkeiten gegenüber Kreditinstituten	30.000.000,00	2.336
5. Verbindlichkeiten aus Lieferungen und Leistungen       1.471.570,14       632         davon mit einer Restlaufzeit bis zu einem Jahr       1.471.570,14       632         davon mit einer Restlaufzeit von mehr als einem Jahr       0,00       0         6. Verbindlichkeiten gegenüber verbundenen Unternehmen       2.996.908,83       1.343         davon mit einer Restlaufzeit bis zu einem Jahr       2.996.908,83       1.343         davon mit einer Restlaufzeit von mehr als einem Jahr       0,00       0         7. Sonstige Verbindlichkeiten       2.256.821,33       2.672         davon aus Steuern       82.920,46       328         davon im Rahmen der sozialen Sicherheit       17.173,30       27         davon mit einer Restlaufzeit bis zu einem Jahr       1.996.442,89       2.419         davon mit einer Restlaufzeit von mehr als einem Jahr       260.378,44       253         davon mit einer Restlaufzeit bis zu einem Jahr       6.464.921,86       7.740         davon mit einer Restlaufzeit von mehr als einem Jahr       202.560.378,44       161.753         D. Rechnungsabgrenzungsposten       621.851,04       0	davon mit einer Restlaufzeit bis zu einem Jahr	0,00	2.336
davon mit einer Restlaufzeit bis zu einem Jahr       1.471.570,14       632         davon mit einer Restlaufzeit von mehr als einem Jahr       0,00       0         6. Verbindlichkeiten gegenüber verbundenen Unternehmen       2.996.908,83       1.343         davon mit einer Restlaufzeit bis zu einem Jahr       2.996.908,83       1.343         davon mit einer Restlaufzeit von mehr als einem Jahr       0,00       0         7. Sonstige Verbindlichkeiten       2.256.821,33       2.672         davon aus Steuern       82.920,46       328         davon im Rahmen der sozialen Sicherheit       17.173,30       27         davon mit einer Restlaufzeit bis zu einem Jahr       1.996.442,89       2.419         davon mit einer Restlaufzeit von mehr als einem Jahr       260.378,44       253         209.025.300,30       169.493         davon mit einer Restlaufzeit bis zu einem Jahr       6.464.921,86       7.740         davon mit einer Restlaufzeit von mehr als einem Jahr       202.560.378,44       161.753         D. Rechnungsabgrenzungsposten       621.851,04       0		· ·	0
davon mit einer Restlaufzeit von mehr als einem Jahr       0,00       0         6. Verbindlichkeiten gegenüber verbundenen Unternehmen       2.996.908,83       1.343         davon mit einer Restlaufzeit bis zu einem Jahr       2.996.908,83       1.343         davon mit einer Restlaufzeit von mehr als einem Jahr       0,00       0         7. Sonstige Verbindlichkeiten       2.256.821,33       2.672         davon aus Steuern       82.920,46       328         davon im Rahmen der sozialen Sicherheit       17.173,30       27         davon mit einer Restlaufzeit bis zu einem Jahr       1.996.442,89       2.419         davon mit einer Restlaufzeit von mehr als einem Jahr       260.378,44       253         davon mit einer Restlaufzeit bis zu einem Jahr       6.464.921,86       7.740         davon mit einer Restlaufzeit von mehr als einem Jahr       202.560.378,44       161.753         D. Rechnungsabgrenzungsposten       621.851,04       0	5. Verbindlichkeiten aus Lieferungen und Leistungen	1.471.570,14	632
6. Verbindlichkeiten gegenüber verbundenen Unternehmen       2.996.908,83       1.343         davon mit einer Restlaufzeit bis zu einem Jahr       2.996.908,83       1.343         davon mit einer Restlaufzeit von mehr als einem Jahr       0,00       0         7. Sonstige Verbindlichkeiten       2.256.821,33       2.672         davon aus Steuern       82.920,46       328         davon im Rahmen der sozialen Sicherheit       17.173,30       27         davon mit einer Restlaufzeit bis zu einem Jahr       1.996.442,89       2.419         davon mit einer Restlaufzeit von mehr als einem Jahr       260.378,44       253         209.025.300,30       169.493         davon mit einer Restlaufzeit bis zu einem Jahr       6.464.921,86       7.740         davon mit einer Restlaufzeit von mehr als einem Jahr       202.560.378,44       161.753         D. Rechnungsabgrenzungsposten       621.851,04       0	davon mit einer Restlaufzeit bis zu einem Jahr	1.471.570,14	632
davon mit einer Restlaufzeit bis zu einem Jahr       2.996.908,83       1.343         davon mit einer Restlaufzeit von mehr als einem Jahr       0,00       0         7. Sonstige Verbindlichkeiten       2.256.821,33       2.672         davon aus Steuern       82.920,46       328         davon im Rahmen der sozialen Sicherheit       17.173,30       27         davon mit einer Restlaufzeit bis zu einem Jahr       1.996.442,89       2.419         davon mit einer Restlaufzeit von mehr als einem Jahr       260.378,44       253         209.025.300,30       169.493         davon mit einer Restlaufzeit bis zu einem Jahr       6.464.921,86       7.740         davon mit einer Restlaufzeit von mehr als einem Jahr       202.560.378,44       161.753         D. Rechnungsabgrenzungsposten       621.851,04       0	davon mit einer Restlaufzeit von mehr als einem Jahr	0,00	0
davon mit einer Restlaufzeit von mehr als einem Jahr       0,00       0         7. Sonstige Verbindlichkeiten       2.256.821,33       2.672         davon aus Steuern       82.920,46       328         davon im Rahmen der sozialen Sicherheit       17.173,30       27         davon mit einer Restlaufzeit bis zu einem Jahr       1.996.442,89       2.419         davon mit einer Restlaufzeit von mehr als einem Jahr       260.378,44       253         209.025.300,30       169.493         davon mit einer Restlaufzeit bis zu einem Jahr       6.464.921,86       7.740         davon mit einer Restlaufzeit von mehr als einem Jahr       202.560.378,44       161.753         D. Rechnungsabgrenzungsposten       621.851,04       0	6. Verbindlichkeiten gegenüber verbundenen Unternehmen	2.996.908,83	1.343
7. Sonstige Verbindlichkeiten       2.256.821,33       2.672         davon aus Steuern       82.920,46       328         davon im Rahmen der sozialen Sicherheit       17.173,30       27         davon mit einer Restlaufzeit bis zu einem Jahr       1.996.442,89       2.419         davon mit einer Restlaufzeit von mehr als einem Jahr       260.378,44       253         209.025.300,30       169.493         davon mit einer Restlaufzeit bis zu einem Jahr       6.464.921,86       7.740         davon mit einer Restlaufzeit von mehr als einem Jahr       202.560.378,44       161.753         D. Rechnungsabgrenzungsposten       621.851,04       0	davon mit einer Restlaufzeit bis zu einem Jahr	2.996.908,83	1.343
davon aus Steuern         82.920,46         328           davon im Rahmen der sozialen Sicherheit         17.173,30         27           davon mit einer Restlaufzeit bis zu einem Jahr         1.996.442,89         2.419           davon mit einer Restlaufzeit von mehr als einem Jahr         260.378,44         253           209.025.300,30         169.493           davon mit einer Restlaufzeit bis zu einem Jahr         6.464.921,86         7.740           davon mit einer Restlaufzeit von mehr als einem Jahr         202.560.378,44         161.753           D. Rechnungsabgrenzungsposten         621.851,04         0	davon mit einer Restlaufzeit von mehr als einem Jahr	0,00	0
davon im Rahmen der sozialen Sicherheit       17.173,30       27         davon mit einer Restlaufzeit bis zu einem Jahr       1.996.442,89       2.419         davon mit einer Restlaufzeit von mehr als einem Jahr       260.378,44       253         209.025.300,30       169.493         davon mit einer Restlaufzeit bis zu einem Jahr       6.464.921,86       7.740         davon mit einer Restlaufzeit von mehr als einem Jahr       202.560.378,44       161.753         D. Rechnungsabgrenzungsposten       621.851,04       0	7. Sonstige Verbindlichkeiten	2.256.821,33	2.672
davon mit einer Restlaufzeit bis zu einem Jahr         1.996.442,89         2.419           davon mit einer Restlaufzeit von mehr als einem Jahr         260.378,44         253           209.025.300,30         169.493           davon mit einer Restlaufzeit bis zu einem Jahr         6.464.921,86         7.740           davon mit einer Restlaufzeit von mehr als einem Jahr         202.560.378,44         161.753           D. Rechnungsabgrenzungsposten         621.851,04         0	davon aus Steuern	82.920,46	328
davon mit einer Restlaufzeit von mehr als einem Jahr         260.378,44         253           209.025.300,30         169.493           davon mit einer Restlaufzeit bis zu einem Jahr         6.464.921,86         7.740           davon mit einer Restlaufzeit von mehr als einem Jahr         202.560.378,44         161.753           D. Rechnungsabgrenzungsposten         621.851,04         0	davon im Rahmen der sozialen Sicherheit	17.173,30	27
davon mit einer Restlaufzeit bis zu einem Jahr         6.464.921,86         7.740           davon mit einer Restlaufzeit von mehr als einem Jahr         202.560.378,44         161.753           D. Rechnungsabgrenzungsposten         621.851,04         0	davon mit einer Restlaufzeit bis zu einem Jahr	1.996.442,89	2.419
davon mit einer Restlaufzeit bis zu einem Jahr 6.464.921,86 7.740 davon mit einer Restlaufzeit von mehr als einem Jahr 202.560.378,44 161.753  D. Rechnungsabgrenzungsposten 621.851,04 0	davon mit einer Restlaufzeit von mehr als einem Jahr	260.378,44	253
davon mit einer Restlaufzeit von mehr als einem Jahr  D. Rechnungsabgrenzungsposten  202.560.378,44  161.753  0		209.025.300,30	169.493
D. Rechnungsabgrenzungsposten 621.851,04 0	davon mit einer Restlaufzeit bis zu einem Jahr	6.464.921,86	7.740
	davon mit einer Restlaufzeit von mehr als einem Jahr	202.560.378,44	161.753
<u>468.000.337,98</u> 414.876	D. Rechnungsabgrenzungsposten	621.851,04	0
		468.000.337,98	414.876

# Gewinn- und Verlustrechnung für das Geschäftsjahr 2016

	2016	2015
	<u>EUR</u>	TEUR
1. Umsatzerlöse	9.905.612,70	8.993
2. Sonstige betriebliche Erträge:		
a) Erträge aus dem Abgang vom und der Zuschreibung zum		
Anlagevermögen mit Ausnahme der Finanzanlagen	26.858,99	0
b) Erträge aus der Auflösung von Rückstellungen	19.501,00	8
c) Übrige	92,85	15
	46.452,84	22
3. Aufwendungen für Material und sonstige		
bezogene Herstellungsleistungen:		
Aufwendungen für bezogene Leistungen	-6.384.782,49	-5.143
4. Personalaufwand:		
a) Gehälter	-1.220.632,35	-2.562
b) Soziale Aufwendungen	-290.099,09	-448
davon für Abfertigungen und Leistungen an		
betriebliche Mitarbeitervorsorgekassen	-64.860,90	-50
davon für gesetzlich vorgeschriebene Sozialabgaben		
sowie vom Entgelt abhängige Abgaben und Pflichtbeiträge	-197.192,36	-384
	-1.510.731,44	-3.010
5. Abschreibungen:		
Auf immaterielle Gegenstände des		
Anlagevermögens und Sachanlagen	-82.359,17	-86
6. Sonstige betriebliche Aufwendungen:		
a) Steuern, soweit sie nicht unter Steuern		
vom Einkommen und vom Ertrag fallen	-5.417,32	-35
b) Übrige	-5.555.784,77	-3.337
	-5.561.202,09	-3.372
7. Zwischensumme aus Z 1 bis Z 6 (Betriebsergebnis) (Übertrag)	-3.587.009,65	-2.596

	2016 EUR	2015 TEUR
Übertrag:	-3.587.009,65	-2.596
<ol> <li>Erträge aus Beteiligungen (davon aus verbundenen Unternehmen EUR 24.287.760,20; Vorjahr: TEUR 23.797)</li> </ol>	24.287.760,20	23.797
<ol> <li>Sonstige Zinsen und ähnliche Erträge (davon aus verbundenen Unternehmen EUR 653.010,29; Vorjahr: TEUR 762)</li> </ol>	791.276,80	896
<ol> <li>Erträge aus dem Abgang von und der Zuschreibung zu Finanzanlagen</li> </ol>	4.566.195,92	1.391
11. Aufwendungen aus Finanzanlagen und aus Wertpapieren des Umlaufvermögens:		
a) Abschreibungen	0,00	-5.472
b) Aufwendungen aus verbundenen Unternehmen	0,00	-560
	0,00	-6.032
12. Zinsen und ähnliche Aufwendungen (davon betreffend ver-		
bundene Unternehmen EUR 975.342,47; Vorjahr: TEUR 431)	-7.758.322,68	-8.041
13. Zwischensumme aus Z 8 bis Z 12 (Finanzergebnis)	21.886.910,24	12.011
14. Ergebnis vor Steuern	18.299.900,59	9.415
15. Steuern vom Einkommen und vom Ertrag	-3.500,00	-4
16. Ergebnis nach Steuern =		
Jahresüberschuss	18.296.400,59	9.411
17. Zuweisung zu Gewinnrücklagen	-914.820,03	-465
18. Auflösung von Kapitalrücklagen	101.359,83	17
19. Gewinn-/Verlustvortrag aus dem Vorjahr	2.091.508,97	-112
20. Bilanzgewinn	19.574.449,36	8.851

Anhang für das Geschäftsjahr 2016 der

KTM Industries AG (vormals: CROSS Industries AG),

Wels

I. Anwendung der unternehmensrechtlichen Vorschriften und allgemeine Angaben

Der vorliegende Jahresabschluss für das Geschäftsjahr 2016 ist nach den Vorschriften des

Unternehmensgesetzbuches in der gegenwärtigen Fassung aufgestellt worden.

In der am 21.7.2016 stattgefundenen außerordentlichen Hauptversammlung wurde beschlossen,

den Firmenwortlaut von CROSS Industries AG auf KTM Industries AG zu ändern. Die Eintragung

im Firmenbuch (FN 78112 x) erfolgte am 29.7.2016. Die Änderung wurde an der Wiener Börse

am 24.8.2016 wirksam.

Die Gewinn- und Verlustrechnung ist in Staffelform nach dem Gesamtkostenverfahren aufge-

stellt.

Die bisherige Form der Darstellung wurde grundsätzlich bei der Erstellung des vorliegenden

Jahresabschlusses beibehalten; hinsichtlich der Änderung durch das RÄG 2014 wird auf die

nachfolgenden Darstellungen verwiesen.

Soweit es zur Vermittlung eines möglichst getreuen Bildes der Vermögens-, Finanz- und Ertrags-

lage erforderlich ist, wurden im Anhang zusätzliche Angaben gemacht.

Bei der Gesellschaft handelt es sich gemäß § 221 Abs 3 2. Satz UGB um eine große Kapitalge-

sellschaft.

Die Gesellschaft ist ein konsolidierungspflichtiges Mutterunternehmen im Sinn des § 244 UGB

und hat einen Konzernabschluss, der beim Landes- als Handelsgericht Wels unter der Nummer

FN 78112 x hinterlegt wird, aufzustellen.

Die Gesellschaft steht mit der Pierer Konzerngesellschaft mbH, Wels (oberstes Konzernmutterunternehmen), und deren verbundenen Unternehmen in einem Konzernverhältnis und wird in deren Konzernabschluss einbezogen. Dieser Konzernabschluss wird beim Landes- als Handelsgericht Wels unter der Nummer FN 134766 k hinterlegt und stellt den Konzernabschluss für den größten Konzernkreis dar.

Die Vorjahresbeträge sind hinsichtlich der Gliederung von Bilanzen und Gewinn- und Verlustrechnung an die geänderten Vorgaben des RÄG 2014 angepasst worden. Diese betrifft insbesondere Umgliederungen von sonstigen Erlösen zu den Umsatzerlösen (und diesbezüglichen Aufwendungen von den sonstigen betrieblichen Aufwendungen zu anderen Posten).

#### II. Bilanzierungs- und Bewertungsmethoden

Der Jahresabschluss wurde unter Beachtung der Grundsätze ordnungsmäßiger Buchführung sowie der Generalnorm, ein möglichst getreues Bild der Vermögens-, Finanz- und Ertragslage des Unternehmens zu vermitteln, aufgestellt.

Bei der Erstellung des Jahresabschlusses wurde der Grundsatz der Vollständigkeit eingehalten.

Bei der Bewertung wurde von der Fortführung des Unternehmens ausgegangen. Der Liquiditätsplan der KTM Industries AG sieht in den 12 Monaten nach dem Bilanzerstellungszeitpunkt keinen zusätzlichen Finanzierungsbedarf vor. Sämtliche Tilgungen, Zinszahlungen und operativen Aufwendungen können aus den liquiden Mitteln gedeckt werden.

Die operativen Gesellschaften der KTM Industries AG-Gruppe sind eigenständig mittel- und langfristig finanziert.

Bei Vermögensgegenständen und Schulden wurde der Grundsatz der Einzelbewertung angewandt.

Dem Vorsichtsgrundsatz wurde Rechnung getragen, indem insbesondere nur die am Abschlussstichtag verwirklichten Gewinne ausgewiesen werden. Alle erkennbaren Risiken und drohenden Verluste, die im Geschäftsjahr 2016 oder in einem früheren Geschäftsjahr entstanden sind, wurden berücksichtigt.

#### Immaterielle Vermögensgegenstände

Immaterielle Vermögensgegenstände werden zu Anschaffungskosten aktiviert und in längstens 3 bis 4 Jahren abgeschrieben. Selbst erstellte immaterielle Vermögensgegenstände und geringwertige Vermögensgegenstände (Einzelanschaffungswert unter je EUR 400,00) werden sofort als Aufwand erfasst.

#### Sachanlagevermögen

Sachanlagen werden zu Anschaffungs- oder Herstellungskosten, abzüglich planmäßiger Abschreibungen, bewertet. Geringwertige Vermögensgegenstände (Einzelanschaffungswert bis EUR 400,00) werden im Zugangsjahr aktiviert und voll abgeschrieben.

Die Ermittlung der planmäßigen Abschreibungen erfolgt nach der linearen Abschreibungsmethode unter Zugrundlegung folgender Nutzungsdauern:

	Nutzungsdauer
	<u>in Jahren</u>
Büro und Geschäftsausstattung	3 - 10
Investitionen in Fremdgebäude	10

Außerplanmäßige Abschreibungen auf einen zum Abschlussstichtag niedrigeren beizulegenden Wert werden vorgenommen, soweit der Ansatz mit einem niedrigeren Wert erforderlich ist.

#### Finanzanlagevermögen

Das Finanzanlagevermögen wird zu Anschaffungskosten, vermindert um außerplanmäßige Abschreibungen - soweit diese notwendig sind, um dauernden Wertminderungen Rechnung zu tragen - angesetzt. Die im Jahresabschluss ausgewiesenen wesentlichen Anteile an verbundenen Unternehmen, Beteiligungen und Wertpapiere (Wertrechte) des Anlagevermögens wurden auf ihre Werthaltigkeit untersucht. Bei jenen Anteilen an verbundenen Unternehmen und Beteiligungen deren Aktien an der Börse gehandelt werden und der Börsenkurs zum Bilanzstichtag unter den anteiligen Anschaffungskosten liegt, wurden auf Basis der vorliegenden Unternehmensplanungen überschlägige Unternehmenswertermittlungen durchgeführt. Daraus ergaben sich keine Abwertungserfordernisse.

**Forderungen und sonstige Vermögensgegenstände** werden mit dem Nennbetrag, vermindert um notwendige Wertberichtigungen angesetzt.

Die **Abfertigungsrückstellungen** betreffen vertraglich vereinbarte Abfertigungen und werden vereinfachend nach finanzmathematischen Grundsätzen auf Basis eines Rechnungszinssatzes von 2,6 % und geplanten Gehaltserhöhungen von 1,1 % ermittelt. Der Ansammlungszeitraum läuft bis zum Ende der vertraglichen Vereinbarung.

Der Rechnungszinssatz für Abfertigungsrückstellungen wird aus dem 10-jährigen Durchschnittszinssatz entsprechend der Veröffentlichung der Deutschen Bundesbank abgeleitet.

Die Zinsaufwendungen betreffend Abfertigungsrückstellungen sowie die Auswirkungen aus einer Änderung des Zinssatzes werden im betreffenden betrieblichen Aufwand erfasst.

Bei der Bemessung der **Rückstellungen** wurden entsprechend den gesetzlichen Erfordernissen alle erkennbaren Risiken und drohenden Verluste berücksichtigt.

**Verbindlichkeiten** werden mit ihrem Rückzahlungsbetrag angesetzt.

#### III. Erläuterungen zur Bilanz

#### Anlagevermögen

Die Aufgliederung des Anlagevermögens und seine Entwicklung im Geschäftsjahr sind im Anlagenspiegel angeführt (vergleiche Anlage 1 zum Anhang).

Der Umgründungsmehrwert in Höhe von EUR 34.275.720,66 wird dem indirekt gehaltenen Tochterunternehmen KTM AG, Mattighofen, zugeordnet.

Die Finanzanlagen haben sich insbesondere durch folgende Transaktionen verändert:

Mit Kauf- und Abtretungsvertrag vom 30.9.2016 hat die KTM Industries AG, Wels, ihre 5 % Anteile an der WP Immobilien GmbH, Munderfing, verkauft.

Im Geschäftsjahr 2016 hat die KTM Industries AG, Wels, 10,38 % Anteile an der WP AG, Munderfing, erworben und 24 % Anteile veräußert und hält somit zum Stichtag 75,86 % Anteile.

Die KTM Industries AG, Wels, hat mit Notariatsakt vom 20.7.2016 0,02 % Anteile an der WP Components GmbH, Munderfing, verkauft.

Die Gesellschaft hat im Geschäftsjahr 38,68 % Anteile an der Pankl Racing Systems AG, Kapfenberg, erworben und hält zum Stichtag 94,53 % am Grundkapital der Pankl Racing Systems AG, Kapfenberg.

Im Februar 2016 wurde die Liquidation der BFS Brain Force Software AG, Maur, Schweiz, abgeschlossen, die Gesellschaft wurde gelöscht.

Die Gesellschaft hat mit Kauf- und Abtretungsvertrag vom 3.8.2016 100 % Anteile an der Network Performance Channel GmbH, Neu-Isenburg, Deutschland, verkauft.

Die Gesellschaft hat im Geschäftsjahr 0,18 % Anteile an der KTM AG, Mattighofen, erworben.

Die KTM Industries AG, Wels, hält zum Stichtag 31.12.2016 direkt 0,28 % Anteile an der KTM AG, Mattighofen, und indirekt über die 100,00 % Tochtergesellschaft der K KraftFahrZeug Holding GmbH (vormals: CROSS KraftFahrZeug Holding GmbH), Wels, 51,39 % am Grundkapital und an den Stimmrechten der KTM AG, Mattighofen.

Die KTM Industries AG (vormals: CROSS Industries AG) hat im Rahmen des Shareholders Agreement vom 11.8.2014 eine Put/Call- Option auf den Verkauf von weiteren 23 % Anteilen an der Wethje Carbon Composites GmbH abgeschlossen. Die Option kann erstmalig 3 Jahre nach dem Closing für die Dauer von 6 Monaten und damit vom 1.10.2017 bis zum 31.3.2018 ausgeübt werden. Im März 2016 erfolgte bei der Wethje Carbon Composites GmbH eine Kapitalerhöhung unter Ausschluss der Gesellschaft. Die KTM Industries AG ist nach Kapitalerhöhung mit 17,97 % Anteile an der Wethje Carbon Composites GmbH beteiligt.

An der Wethje Immobilien GmbH, Vilshofen-Pleinting, Deutschland, hält die Gesellschaft unverändert 6 % Anteile.

Die Gesellschaft hat im Februar 2016 an der AGM Durmont Austria GmbH (vormals: Durmont Teppichbodenfabrik GmbH), Hartberg, einen Gesellschafterzuschuss in Höhe von EUR 1.817.331,72 gewährt. Für 24 % Anteile an der AGM Durmont Austria GmbH (vormals: Durmont Teppichbodenfabrik GmbH), Hartberg, wurde im Geschäftsjahr 2015 eine Put-/Call-Option abgeschlossen.

Im Geschäftsjahr 2016 hat die KTM Industries AG, Wels, 0,17 % Anteile an Stamm-Stückaktien der Oberbank AG, Linz, erworben und 0,17 % Anteile veräußert.

Die KTM Industries AG, Wels, hält unverändert 12,33 % Anteile an der AC styria Autocluster GmbH, Grambach. Im Geschäftsjahr 2016 hat die KTM Industries AG, Wels, einen Zuschuss in Höhe von EUR 50.000,00 an die Gesellschaft geleistet.

Im Geschäftsjahr wurden Zuschreibungen auf Anteile an verbundenen Unternehmen in Höhe von EUR 1.849.000,00 (Vorjahr: TEUR 0) und Abschreibungen auf Wertpapiere (Wertrechte) des Anlagevermögens in Höhe von EUR 1.817.331,72 (Vorjahr: TEUR 60) vorgenommen.

Aus der Nutzung von in der Bilanz nicht ausgewiesenen Sachanlagen besteht auf Grund von langfristigen Miet-, Pacht- und Leasingverträgen für das Geschäftsjahr 2017 eine Verpflichtung von EUR 335.290,73 (Vorjahr: TEUR 331). Der Gesamtbetrag der Verpflichtungen für die nächsten 5 Jahre beträgt EUR 1.543.082,99 (Vorjahr: TEUR 1.510).

#### Forderungen und sonstige Vermögensgegenstände

Die Forderungen gegenüber verbundenen Unternehmen betreffen Finanzierungsforderungen in Höhe von EUR 47.697.501,24 (Vorjahr: TEUR 31.621), Forderungen aus phasengleicher Ergebnisübernahme EUR 20.000.000,00 (Vorjahr: TEUR 20.000), Forderungen aus laufenden Verrechnungen und sonstige Forderungen in Höhe von EUR 3.562.865,88 (Vorjahr: TEUR 5.802).

Die Forderungen gegenüber Unternehmen, mit denen ein Beteiligungsverhältnis besteht, betreffen Forderungen aus laufenden Verrechnungen und sonstige Forderungen in Höhe von EUR 66.721,09 (Vorjahr: TEUR 61).

Die sonstigen Forderungen und Vermögensgegenstände in Höhe von EUR 1.544.221,00 (Vorjahr: TEUR 1.430) betreffen im Wesentlichen Forderungen aus Anteilsverkäufen in Höhe von EUR 1.080.000,00 (Vorjahr: TEUR 1.046), Forderungen aus Versicherungsleistungen für ehemalige Mitarbeiter in Höhe von EUR 260.378,44 (Vorjahr: TEUR 253) sowie Forderungen aus Steuern in Höhe von EUR 184.891,89 (Vorjahr: TEUR 65).

#### Eingefordertes und eingezahltes Nennkapital (Grundkapital)

Das eingefordertes und eingezahltes Nennkapital (Grundkapital) der Gesellschaft beträgt EUR 225.386.742,00 und ist in 225.386.742 Stück auf Inhaber lautende nennbetragslose Stückaktien, von denen jede eine gleiche Beteiligung am Grundkapital repräsentiert, aufgeteilt.

Die Aktien der Gesellschaft notieren an der Wiener sowie an der Schweizer Börse.

#### **Eigene Anteile**

Auf Grund erstmaliger Anwendung des Rechnungslegungsänderungsgesetzes 2014 wurden die eigenen Anteile zum 31.12.2015 in Höhe des Nominales von EUR 61.030,00 offen vom Grundkapital abgesetzt und eine gebundene Kapitalrücklage in selber Höhe gebildet. Im Geschäftsjahr wurden die gesamten eigenen Anteile verkauft. Der daraus resultierende Ertrag wurde in die gebundene Kapitalrücklage eingestellt.

#### Rückstellungen

Die sonstigen Rückstellungen in Höhe von EUR 1.992.898,97 (Vorjahr: TEUR 762) beinhalten im Wesentlichen Rückstellungen für Haftungen und Risiken im Zusammenhang mit dem Beteiligungsportfolio in Höhe von EUR 1.300.000,00 (Vorjahr: TEUR 0), für Prämien in Höhe von EUR 297.290,00 (Vorjahr: TEUR 401), Rückstellungen für Rechts- und Beratungskosten in Höhe von EUR 186.235,16 (Vorjahr: TEUR 159), Rückstellungen für nicht konsumierte Urlaube und Zeitguthaben in Höhe von EUR 66.918,81 (Vorjahr: TEUR 95), sonstige Rückstellungen in Höhe von EUR 114.455,00 (Vorjahr: TEUR 53) sowie Rückstellungen für Aufsichtsratsvergütungen in Höhe von EUR 28.000,00 (Vorjahr: TEUR 53).

#### Verbindlichkeiten

Die Anleihe (Perpetual Bond) in Höhe von EUR 1.010.000,00 wurde am 1.12.2015 mit Wirkung zum 7.2.2016 gekündigt und am 8.2.2016 vollständig getilgt.

Die Gesellschaft hat im September 2012 eine Anleihe in Höhe von EUR 75.000.000,00 mit einer Laufzeit von 6 Jahren und einer Verzinsung von 4,625 % (ISIN AT0000A0WQ66) begeben. Im Dezember 2016 wurde die Anleihe um EUR 17.200.000,00 auf EUR 57.800.000,00 reduziert. Die Gesellschaft hat mit dem Rückkauf der Teilschuldverschreibungen ihre Kapitalstruktur optimiert und ihre laufende Zinsbelastung gesenkt.

Zur Eigenkapitalstärkung und Finanzierung der in 2016 getätigten Erwerbe in ihren Kernbeteiligungen hat die KTM Industries AG im Juli 2016 eine nachrangige 5,00 % Anleihe ohne feste Laufzeit (Ewige Anleihe) in Höhe von 40 Mio EUR begeben. Im Dezember 2016 wurde die Nominale von 40 Mio EUR um 20 Mio EUR auf ein Emissionsvolumen von 60 Mio EUR aufgestockt.

Die KTM Industries AG hat im Juli 2015 ein Schuldscheindarlehen in Höhe von EUR 56.500.000,00 begeben, welches in Höhe von TEUR 44.000 mit einer Laufzeit von 5 Jahren und in Höhe von TEUR 12.500 mit einer Laufzeit von 7 Jahren abgeschlossen wurde. Das Darlehen wird in Höhe von TEUR 24.500 mit einem fixen Zinssatz und in Höhe von TEUR 32.000 mit einem variablen Zinssatz verzinst. Mit Kündigungsschreiben vom 13.12.2016 mit Wirkung zum 16.1.2017 wurde ein Teilbetrag des Schuldscheindarlehens in Höhe von TEUR 32.000, davon TEUR 25.500 mit Laufzeit 5 Jahren und TEUR 6.500 mit Laufzeit 7 Jahren, aufgekündigt. Mit 21.12.2016 wurde eine Aufrechnungsvereinbarung mit den Darlehensgebern abgeschlossen, dass beide Parteien berechtigt sind, mit bestehenden, künftigen oder bedingten Ansprüchen und Forderungen aus und im Zusammenhang mit dem von der Darlehensgeberin der Darlehensnehmerin gewährten Schuldscheindarlehen einerseits und den bestehenden, künftigen oder bedingten Ansprüchen und Forderungen der Darlehensnehmerin gegenüber der Darlehensgeberin aus und im Zusammenhang mit dem Konto andererseits, aufzurechnen. Das gekündigte Schuldscheindarlehen in Höhe von TEUR 32.000 wurde mit bestehenden Bankguthaben zum 31.12.2016 in Höhe von TEUR 32.000 in der Bilanz saldiert dargestellt.

Die Verbindlichkeiten gegenüber Kreditinstituten in Höhe von EUR 30.000.000,00 betreffen einen Kredit mit fixem Zinssatz und einer Endfälligkeit im Juli 2021.

Am 17.7.2015 hat die KTM Industries AG eine Namensschuldverschreibung in Höhe von EUR 30.000.000,00 mit einer fixen Verzinsung und einer Laufzeit von 10 Jahren begeben.

Die Verbindlichkeiten gegenüber verbundenen Unternehmen belaufen sich auf EUR 2.996.908,83 (Vorjahr: TEUR 1.343) und betreffen Zinsen aus der Anleihe in Höhe von EUR 1.413.698,63 (Vorjahr: TEUR 0), sonstige Verbindlichkeiten in Höhe von EUR 1.468.776,44 (Vorjahr: TEUR 1.321), Lieferungen und Leistungen in Höhe von EUR 110.933,76 (Vorjahr: TEUR 18) sowie Verbindlichkeiten aus Steuerumlagen in Höhe von EUR 3.500,00 (Vorjahr: TEUR 4).

Die sonstigen Verbindlichkeiten in Höhe von EUR 2.256.821,33 (Vorjahr: TEUR 2.672) betreffen im Wesentlichen Zinsen aus den begebenen Anleihen, Schuldscheindarlehen und Namensschuldverschreibungen in Höhe von EUR 1.741.308,87 (Vorjahr: TEUR 2.004) sowie sonstige Verbindlichkeiten in Höhe von EUR 515.512,46 (Vorjahr: TEUR 667).

In den sonstigen Verbindlichkeiten sind Verbindlichkeiten in Höhe von EUR 260.378,44 (Vorjahr: TEUR 253) mit einer Restlaufzeit von mehr als fünf Jahren enthalten.

Im Posten "Sonstige Verbindlichkeiten" sind Aufwendungen in Höhe von EUR 1.996.442,89 (Vorjahr: TEUR 2.294) enthalten, die nach dem Stichtag zahlungswirksam werden.

#### Haftungsverhältnisse

	31.12.2016 TEUR	31.12.2015 TEUR
Bürgschaftserklärung für die Wethje Carbon Composites GmbH, Deutschland	0	5.582
Haftungsgarantie für die Wethje Carbon Composites GmbH, Deutschland, gegen- über Mitsubishi Rayon Co., Ltd., Japan	0	5.635
Bürgschaftserklärung für die AGM Durmont Austria GmbH (vormals: Durmont Teppichbodenfabrik GmbH), Hartberg	0	2.750
Garantie für die Network Performance Channel GmbH, Deutschland, gegenüber IXIA TECHNOLOGIES		
INTERNATIONAL Limeted, Irland	0	658
	0	14.625

Die Haftungsverhältnisse betrafen im Vorjahr in Höhe von TEUR 658 verbundene Unternehmen.

#### IV. Erläuterung zur Gewinn- und Verlustrechnung

#### Umsatzerlöse

Die Umsatzerlöse beinhalten die Weiterverrechnungen laufender Projekte und Erlöse für Dienstleistungen. Im Geschäftsjahr wurden im Inland EUR 9.635.924,28 (Vorjahr: TEUR 8.413), in anderen EU Ländern EUR 257.175,42 (Vorjahr: TEUR 570) und in Drittländer EUR 12.513,00 (Vorjahr: TEUR 10) Umsatz erzielt.

#### Personalaufwand

Die Aufwendungen für Abfertigungen und Leistungen an betriebliche Mitarbeitervorsorgekassen betreffen in Höhe von EUR 20.282,98 (Vorjahr: TEUR 44) Leistungen an betriebliche Mitarbeitervorsorgekassen.

Die Aufwendungen für Abfertigungen und Leistungen an betriebliche Mitarbeitervorsorgekassen setzen sich wie folgt zusammen:

	2016	2015
	EUR	EUR
Vorstände Mitarbeitervorsorgekasse	8.159,78	26.501,49
Veränderung Abfertigungsrückstellung Vorstände	10.800,00	5.500,00
Sonstige Arbeitnehmer	45.901,12	17.805,83
	64.860,90	49.807,32

#### Sonstige betriebliche Aufwendungen

Die übrigen sonstigen betrieblichen Aufwendungen betreffen im Wesentlichen Aufwendungen für konzerninterne Dienstleistungen, Aufwendungen für Vorstandstätigkeiten, Steuerberatungsaufwand sowie Rechts- und Beratungsaufwand.

#### Erträge aus Beteiligungen

Die Erträge aus Beteiligungen in Höhe von EUR 24.287.760,20 (Vorjahr: TEUR 23.797) betreffen Dividendenerträge aus verbundenen Unternehmen.

#### Sonstige Zinsen und ähnliche Erträge

Sonstige Zinsen und ähnliche Erträge betreffen im Wesentlichen Zinsen aus Darlehen in Höhe von EUR 773.552,32 (Vorjahr: TEUR 857).

# Erträge aus dem Abgang von und der Zuschreibung zu Finanzanlagen

Die Erträge aus dem Abgang von Finanzanlagen resultieren in Höhe von EUR 2.717.195,92 (Vorjahr: TEUR 1.391) sowie aus der Zuschreibung zu Finanzanlagen in Höhe von EUR 1.849.000,00 (Vorjahr: TEUR 0).

# Aufwendungen aus Finanzanlagen und aus Wertpapieren des Umlaufvermögens

Die Aufwendungen aus Finanzanlagen und aus Wertpapieren des Umlaufvermögens betreffen in Höhe von EUR 0,00 (Vorjahr: TEUR 2.155) Abschreibungen von verbundenen Unternehmen. Im Vorjahr waren weiters Abschreibungen von Beteiligungen in Höhe von TEUR 3.317 sowie Verluste aus abgegangenen Finanzanlagen in Höhe von TEUR 560 enthalten.

#### Steuern vom Einkommen und vom Ertrag

Die Gesellschaft ist seit der Veranlagung 2014 Gruppenmitglied der Unternehmensgruppe gemäß § 9 KStG der Pierer Konzerngesellschaft mbH, Wels.

Die steuerlichen Ergebnisse der Gruppenmitglieder werden dem Gruppenträger zugerechnet. Die zu leistenden Steuerumlagen zwischen dem Gruppenträger und jedem einzelnen Gruppenmitglied wurde in Form von einer Gruppen- und Steuerumlagevereinbarung geregelt.

Die Steuern vom Einkommen und vom Ertrag enthalten die voraussichtlich an die Gruppenträger zu zahlende Mindestkörperschaftsteuer.

Es existieren temporäre Unterschiede zwischen steuerlichen und unternehmensrechtlichen Wertansätzen im Wesentlichen auf Grund von Bewertungsunterschieden im Sachanlagevermögen und bei der Bewertung von Personalrückstellungen. Da zum Bilanzstichtag weder passive latente Steuern zur Gegenverrechnung, als auch substantielle Hinweise für die Rechtfertigung eines Ansatzes aktiver latenter Steuern vorliegen, wurden keine aktiven latenten Steuern angesetzt.

#### Mitarbeiter

(im Jahresdurchschnitt)

Im Jahresdurchschnitt beschäftigte die Gesellschaft 10 (Vorjahr: 13) Angestellte, davon 3 (Vorjahr: 3) Teilzeitbeschäftigte.

Da der Abschlussprüfer der Gesellschaft auch Abschlussprüfer des Konzernabschlusses der KTM Industries AG ist, wird hinsichtlich der auf das Geschäftsjahr 2016 entfallenden Aufwendungen für den Abschlussprüfer auf die entsprechenden Angaben im Konzernanhang dieser Gesellschaft verwiesen.

#### V. Finanzrisikomanagement

Ein wesentliches Ziel des Finanzrisikomanagements in der KTM Industries AG-Gruppe ist es, die jederzeitige Zahlungsfähigkeit und die finanzielle Flexibilität sicherzustellen. Zu diesem Zweck wird eine Liquiditätsreserve in Form von ungenützten Kreditlinien (Bar- und Avalkredite) und bei Bedarf in Form von Barbeständen bei Banken von hoher Bonität vorgehalten.

Der langfristige Liquiditätsbedarf der Gruppe wurde durch die Emission von Unternehmensanleihen sowie die Aufnahme von Bankkrediten sichergestellt. Die operativen Gesellschaften sind durch kurz- bzw langfristige Finanzierungen selbst finanziert.

Die im Geschäftsjahr 2012 begebene Anleihe der KTM AG mit einem Nominalen von 85,0 Mio EUR und einem fixen Kupon von 4,375 % weist eine Laufzeit bis April 2017 auf. Die Anleiheverbindlichkeit reduzierte sich durch den vorzeitigen Rückkauf eigener Anleihen auf 83,0 Mio EUR.

Im Juni 2016 hat die KTM AG ein Schuldscheindarlehen mit einem gesamten Emissionsvolumen von 120 Mio EUR und Laufzeiten von fünf bis zehn Jahren erfolgreich platziert.

Im August 2013 begab die Pankl Racing Systems AG eine 3,25 % Anleihe mit einer Laufzeit von 2013 bis 2017 über 10 Mio EUR.

Die WP-Gruppe ist durch kurz- und langfristige Lombarddarlehensverträge bzw Bankkredite finanziert.

#### VI. Ergänzende Angaben

Es wird vorgeschlagen, aus dem Bilanzgewinn in Höhe von EUR 19.574.449,36 eine Dividende von EUR 0,03 je Aktie, das sind in Summe EUR 6.761.602,26 auszuschütten und den Restbetrag auf neue Rechnung vorzutragen.

Das bei einem deutschen Schiedsgericht anhängige Verfahren hinsichtlich Gewährleistungsansprüchen aus dem Verkauf der Peguform-Gruppe im Jahr 2012 wurde im Februar 2017 zu 100 % zugunsten der PF Beteiligungsverwaltungs GmbH, eine 100 % Tochter der KTM Industries AG, entschieden. Der Restkaufpreis in Höhe von rund 20,4 Mio EUR steht nun der PF Beteiligungsverwaltungs GmbH zur Gänze zu. Auf Ebene der KTM Industries AG wurde auf Grund dieses Sachverhalts eine Zuschreibung auf Anteile an verbundenen Unternehmen in Höhe von EUR 1.849.000,00 im Jahresabschluss zum 31.12.2016 vorgenommen.

Als Mitglieder des **Aufsichtsrats** waren im Geschäftsjahr 2016 die nachstehenden Herren bestellt:

Josef Blazicek (Vorsitzender)

Dr. Ernst Chalupsky (Stellvertreter des Vorsitzenden)

Mag. Gerald Kiska

Mag. Klaus Rinnerberger

Im Geschäftsjahr 2016 erhielten die Mitglieder des Aufsichtsrats Vergütungen in Höhe von TEUR 28 (Vorjahr: TEUR 53). Die Mitglieder des Vorstands erhielten für das Geschäftsjahr 2016 Bezüge in Höhe von insgesamt TEUR 3.711 (Vorjahr: TEUR 2.754), davon wurden für Tätigkeiten der Vorstände innerhalb des Konzerns TEUR 2.839 (Vorjahr: TEUR 2.156) weiterverrechnet. Weiters erhielten die Mitglieder des Vorstands Bezüge aus Vorperioden in Höhe von TEUR 403 (Vorjahr: TEUR 1.432), davon wurden für Tätigkeiten der Vorstände aus Vorperioden innerhalb des Konzerns TEUR 195 (Vorjahr: TEUR 1.194) weiterverrechnet.

Als kollektiv vertretungsbefugte **Vorstandsmitglieder** waren im Geschäftsjahr 2016 die nachstehenden Herren bestellt:

Dipl.-Ing. Stefan Pierer Mag. Friedrich Roithner Ing. Alfred Hörtenhuber Mag. Wolfgang Plasser

Wels, am 10. März 2017

**Der Vorstand** 

Dipl.-Ing. Stefan Riefer

Ing. Alfred Hörtenhuber

Mag. Friedrich Roithner

Mag. Wolfgang Plasser

Anlage 1 zum Anhang: Anlagenspiegel Anlage 2 zum Anhang: Beteiligungsliste

Anlagenspiegel zum 31. Dezember 2016

		Anschaffungs- und Herstellungskosten	und Herstellur	ıgskosten				Abschreibungen	ınugen			Buchwerte	verte
	Stand am			Umpach-	Stand am	Stand am	Zn-	Ab-	Zn-	Umbu-	Stand am	Stand am	Stand am
	1.1.2016 EUR	Zugänge EUR	Abgänge EUR	ungen EUR	31.12.2016 EUR	1.1.2016 EUR	gänge EUR	gänge EUR	schreibungen EUR	chungen EUR	31.12.2016 EUR	31.12.2016 EUR	31.12.2015 EUR
I. Immaterielle Vermö- gensgegenstände:													
Konzessionen, gewerb- liche Schutzrechte und ähnliche Rechte und Vorteile sowie daraus													
abgeleitete Lizenzen	345.952,14	3.219,00	00'0	0,00	349.171,14	343.042,02	2.948,84	0,00	0,00	0,00	0,00 345.990,86	3.180,28	2.910,12
II. Sachanlagen:													
1. Andere Anlagen, Betriebs- und Ge-	4 207 623 70	67 417 OG	40 474 50	c	1 246 767 03	9664 403 20	70 440 33	2. 6.7 6.7 7.7	C	C	0.00 723.050.43	609 717 44	642 690 40
scriatisadostatidag	61,020,182,1	06, 111. 10	10.174,02	0,0	1.040.707,20	004.180,00	00,014.67	0,000,01	0,00	0,00	123.000, 12	11,11,11	040.000.49
<ol><li>Geleistete Anzahlungen und Anlagen in Bau</li></ol>	8.419,08	5.233,20	13.652,28	00'0	00'0	00'0	00'0	0,00	00'0	00'0	0,00	0,00	8.419,08
	1.306.242,87	72.351,16	31.826,80	00'0	1.346.767,23	654.193,30	79.410,33	10.553,51	00'0	00'0	723.050,12	623.717,11	652.049,57
III. Finanzanlagen:													
<ol> <li>Anteile an verbun- denen Unternehmen</li> </ol>	356.372.150,20	356.372.150,20 <sup>1)</sup> 47.232.546,60 17.216.009,51	7.216.009,51	0,00	0,00 386.388.687,29	6.821.085,01	00,00		4.972.085,01 -1.849.000,00	00'0	00,0	386.388.687,29 <sup>1)</sup> 349.551.065,19	349.551.065,19
2. Beteiligungen	7.840.329,41	00'0	0,00	0,00 -7.840.329,41	00'0	3.257.112,53	00'0	00'0	0,00	0,00 -3.257.112,53	00,00	0,00	4.583.216,88
<ol> <li>Wertpapiere (Wert- rechte) des An-</li> </ol>							į						
lagevermögens	600.271,59	4.824.662,24 2.957.329,52 7.840.329,41	2.957.329,52	7.840.329,41	10.307.933,72	29.999,00	59.999,00 1.817.331,72 <sup>2)</sup>	0,00		0,00 3.257.112,53 5.134.443,25	5.134.443,25	5.173.490,47	540.272,59
	364.812.751,20	52.057.208,84 20.173.339,03	0.173.339,03	0,00	396.696.621,01	10.138.196,54 1.817.331,72	1.817.331,72	4.972.085,01 -1.849.000,00	-1.849.000,00	00'0	0,00 5.134.443,25	391.562.177,76	354.674.554,66
	366.464.946,21	52.132.779,00 20.205.165,83	0.205.165,83	0,00 398	398.392.559,38	11.135.431,86 1	1.899.690,89	4.982.638,52	4.982.638,52 -1.849.000,00	00'0	0,00 6.203.484,23	392.189.075,15	355.329.514,35

davon Umgründungsmehrwert EUR 34.275.720,66
 Abschreibung wurde gegen dotierte Wertberichtigung aufgelöst

### Beteiligungsliste

Die Gesellschaft hält bei folgenden Unternehmen mindestens 20,00 % Anteilsbesitz:

				Ergebnis des letzten
	Kapital-			Geschäfts-
	anteil		Eigenkapital	jahres <sub>1)</sub>
Beteiligungsunternehmen	%	Stichtag	EUR	EUR
Verbundene Unternehmen:				
K KraftFahrZeug Holding GmbH (vormals: CROSS KraftFahrZeug				
Holding GmbH), Wels	100,00	31.12.2016	205.365.201,20	10.421.739,04
PF Beteiligungsver-				
waltungs GmbH, Wels	100,00	31.12.2016	18.073.122,16	4.568.028,98
WP AG, Munderfing	75,86	31.12.2016	33.331.788,32	2.515.342,75
Pankl Racing Sys-				
tems AG, Kapfenberg	94,53	31.12.2016	68.160.465,59	7.713.237,90
KTM AG, Mattighofen 2)	0,28	31.12.2016	316.716.742,45	23.529.692,33
Wertpapiere (Wertrechte) des Anlagevermögen:				
AGM Durmont Austria GmbH (vormals: Durmont Teppichboden- fabrik GmbH), Hartberg	24.00	31.12.2016	7.339.078,35	2.375.606,00
iablik Ollibrij, Hartberg	۷٦,00	01.12.2010	1.000.010,00	2.37 3.000,00

<sup>1)</sup> Jahresüberschuss

<sup>2)</sup> direkt gehalten, auf Grund weiterer indirekt gehaltener Anteil handelt es sich um Anteile an verbundenen Unternehmen



### Bestätigungsvermerk

#### Bericht zum Jahresabschluss

#### Prüfungsurteil

Wir haben den Jahresabschluss der

KTM Industries AG (vormals: CROSS Industries AG), Wels,

bestehend aus der Bilanz zum 31. Dezember 2016, der Gewinn- und Verlustrechnung für das an diesem Stichtag endende Geschäftsjahr und dem Anhang, geprüft.

Nach unserer Beurteilung entspricht der Jahresabschluss den gesetzlichen Vorschriften und vermittelt ein möglichst getreues Bild der Vermögens- und Finanzlage zum 31. Dezember 2016 sowie der Ertragslage der Gesellschaft für das an diesem Stichtag endende Geschäftsjahr in Übereinstimmung mit den österreichischen unternehmensrechtlichen Vorschriften.

#### Grundlage für das Prüfungsurteil

Wir haben unsere Abschlussprüfung in Übereinstimmung mit den österreichischen Grundsätzen ordnungsgemäßer Abschlussprüfung durchgeführt. Diese Grundsätze erfordern die Anwendung der International Standards on Auditing (ISA). Unsere Verantwortlichkeiten nach diesen Vorschriften und Standards sind im Abschnitt "Verantwortlichkeiten des Abschlussprüfers für die Prüfung des Jahresabschlusses" unseres Bestätigungsvermerks weitergehend beschrieben. Wir sind von der Gesellschaft unabhängig in Übereinstimmung mit den österreichischen unternehmensrechtlichen und berufsrechtlichen Vorschriften und wir haben unsere sonstigen beruflichen Pflichten in Übereinstimmung mit diesen Anforderungen erfüllt. Wir sind der Auffassung, dass die von uns erlangten Prüfungsnachweise ausreichend und geeignet sind, um als Grundlage für unser Prüfungsurteil zu dienen.

#### Besonders wichtige Prüfungssachverhalte

Besonders wichtige Prüfungssachverhalte sind solche Sachverhalte, die nach unserem pflichtgemäßen Ermessen am bedeutsamsten für unsere Prüfung des Jahresabschlusses des Geschäftsjahres waren. Diese Sachverhalte wurden im Zusammenhang mit unserer Prüfung des Jahresabschlusses als Ganzem und bei der Bildung unseres Prüfungsurteils hierzu berücksichtigt, und wir geben kein gesondertes Prüfungsurteil zu diesen Sachverhalten ab.



#### Werthaltigkeit der Anteile an verbundenen Unternehmen, der Wertpapiere (Wertrechte) des Anlagevermögens sowie der Forderungen gegenüber verbundenen Unternehmen

Siehe Bilanzierungs- und Bewertungsmethoden Anhang Beilage I/6, Anlage 1 und 2 zum Anhang.

#### Das Risiko für den Abschluss

Die Anteile an verbundenen Unternehmen mit einem Bilanzausweis in Höhe von MEUR 386,4 die Wertpapiere (Wertrechte) des Anlagevermögens in Höhe von MEUR 5,2 sowie die Forderungen gegenüber verbundenen Unternehmen in Höhe von MEUR 71,3 stellen rund 99 % des ausgewiesenen Vermögens im Jahresabschluss der KTM Industries AG zum 31. Dezember 2016 dar.

Anlassbezogen werden Finanzanlagen sowie in diesem Zusammenhang auch Forderungen gegenüber verbundenen Unternehmen von der Gesellschaft einer Werthaltigkeitsüberprüfung unterzogen. Auslöser einer anlassbezogenen Überprüfung ist einerseits eine wesentliche statische Unterdeckung bei der Gegenüberstellung des Beteiligungsansatzes mit dem anteiligen Eigenkapital zum Stichtag und andererseits das Vorliegen von externen und internen Einflussfaktoren, die eine erhebliche Wertminderung auslösen können. Im Anlassfall wird eine Bewertung auf Basis von diskontierten Netto-Zahlungsmittelzuflüssen, die im Wesentlichen von zukünftigen Umsatz- und Margenerwartungen abhängig sind und von abgeleiteten Diskontierungszinssätzen durchgeführt. Diese Bewertung ist mit bedeutenden Schätzunsicherheiten insbesondere betreffend langfristige Planungsannahmen sowie Marktunsicherheiten behaftet. Für den Abschluss besteht das Risiko einer Überbewertung.

#### Unsere Vorgehensweise in der Prüfung

Wir haben die oben beschriebene statische Unterdeckung hinsichtlich des Vorliegens eines Anlassfalles untersucht und das Vorliegen anderer Einflussfaktoren, die einen Anlassfall auslösen könnten, kritisch hinterfragt. Das Unternehmen hat in drei Fällen eine anlassbezogene Werthaltigkeitsprüfung durchgeführt.

Wir haben die der Bewertung zugrunde gelegten Umsätze, Margen, Jahresergebnisse sowie Investitionen mit der aktuellen und vom Vorstand genehmigten Fünfjahresplanung des Konzerns abgeglichen. Um die Angemessenheit der Planungen beurteilen zu können, haben wir uns ein Verständnis über den Planungsprozess verschafft und die verwendeten Annahmen mit der historischen Entwicklung abgeglichen. Wir haben die Annahmen in Gesprächen mit dem Management erörtert und uns in diesem Zuge ein Verständnis darüber verschafft, wie historische Erfahrungen die Planung des Managements beeinflussen.

Darüber hinaus haben wir die Angemessenheit der ermittelten Diskontierungssätze sowie das dazugehörige Berechnungsschema beurteilt und durch Sensitivitätsanalysen ermittelt, ob die getesteten Buchwerte bei möglichen realistischen Veränderungen der Annahmen noch durch den jeweiligen Bewertungsansatz gedeckt sind. Wir haben beurteilt, ob die langfristige Entwicklung des Rentabilitätsniveaus in der Rentenphase konsistent und plausibel erscheint.

Diese Prüfungshandlungen haben wir unter Einbeziehung unserer Bewertungsspezialisten vorgenommen.



Abschließend haben wir untersucht, ob die Erläuterungen des Unternehmens zu Finanzanlagen und Forderungen gegenüber verbundenen Unternehmen im Anhang vollständig und sachgerecht sind.

## Verantwortlichkeiten der gesetzlichen Vertreter und des Prüfungsausschusses für den Jahresabschluss

Die gesetzlichen Vertreter sind verantwortlich für die Aufstellung des Jahresabschlusses und dafür, dass dieser in Übereinstimmung mit den österreichischen unternehmensrechtlichen Vorschriften ein möglichst getreues Bild der Vermögens-, Finanz- und Ertragslage der Gesellschaft vermittelt. Ferner sind die gesetzlichen Vertreter verantwortlich für die internen Kontrollen, die sie als notwendig erachten, um die Aufstellung eines Jahresabschlusses zu ermöglichen, der frei von wesentlichen – beabsichtigten oder unbeabsichtigten – falschen Darstellungen ist.

Bei der Aufstellung des Jahresabschlusses sind die gesetzlichen Vertreter dafür verantwortlich, die Fähigkeit der Gesellschaft zur Fortführung der Unternehmenstätigkeit zu beurteilen, Sachverhalte im Zusammenhang mit der Fortführung der Unternehmenstätigkeit – sofern einschlägig – anzugeben, sowie dafür, den Rechnungslegungsgrundsatz der Fortführung der Unternehmenstätigkeit anzuwenden, es sei denn, die gesetzlichen Vertreter beabsichtigen, entweder die Gesellschaft zu liquidieren oder die Unternehmenstätigkeit einzustellen, oder haben keine realistische Alternative dazu.

Der Prüfungsausschuss ist verantwortlich für die Überwachung des Rechnungslegungsprozesses der Gesellschaft.

# Verantwortlichkeiten des Abschlussprüfers für die Prüfung des Jahresabschlusses

Unsere Ziele sind, hinreichende Sicherheit darüber zu erlangen, ob der Jahresabschluss als Ganzes frei von wesentlichen – beabsichtigten oder unbeabsichtigten – falschen Darstellungen ist und einen Bestätigungsvermerk zu erteilen, der unser Prüfungsurteil beinhaltet. Hinreichende Sicherheit ist ein hohes Maß an Sicherheit, aber keine Garantie dafür, dass eine in Übereinstimmung mit den österreichischen Grundsätzen ordnungsgemäßer Abschlussprüfung, die die Anwendung der ISA erfordern, durchgeführte Abschlussprüfung eine wesentliche falsche Darstellung, falls eine solche vorliegt, stets aufdeckt. Falsche Darstellungen können aus dolosen Handlungen oder Irrtümern resultieren und werden als wesentlich angesehen, wenn von ihnen einzeln oder insgesamt vernünftigerweise erwartet werden könnte, dass sie die auf der Grundlage dieses Jahresabschlusses getroffenen wirtschaftlichen Entscheidungen von Nutzern beeinflussen.

Als Teil einer Abschlussprüfung in Übereinstimmung mit den österreichischen Grundsätzen ordnungsgemäßer Abschlussprüfung, die die Anwendung der ISA erfordern, üben wir während der gesamten Abschlussprüfung pflichtgemäßes Ermessen aus und bewahren eine kritische Grundhaltung.



#### Darüber hinaus gilt:

- Wir identifizieren und beurteilen die Risiken wesentlicher beabsichtigter oder unbeabsichtigter falscher Darstellungen im Abschluss, planen Prüfungshandlungen als Reaktion auf diese Risiken, führen sie durch und erlangen Prüfungsnachweise, die ausreichend und geeignet sind, um als Grundlage für unser Prüfungsurteil zu dienen. Das Risiko, dass aus dolosen Handlungen resultierende wesentliche falsche Darstellungen nicht aufgedeckt werden, ist höher als ein aus Irrtümern resultierendes, da dolose Handlungen betrügerisches Zusammenwirken, Fälschungen, beabsichtigte Unvollständigkeiten, irreführende Darstellungen oder das Außerkraftsetzen interner Kontrollen beinhalten können.
- Wir gewinnen ein Verständnis von dem für die Abschlussprüfung relevanten internen Kontrollsystem, um Prüfungshandlungen zu planen, die unter den gegebenen Umständen angemessen sind, jedoch nicht mit dem Ziel, ein Prüfungsurteil zur Wirksamkeit des internen Kontrollsystems der Gesellschaft abzugeben.
- Wir beurteilen die Angemessenheit der von den gesetzlichen Vertretern angewandten Rechnungslegungsmethoden sowie die Vertretbarkeit der von den gesetzlichen Vertretern dargestellten geschätzten Werte in der Rechnungslegung und damit zusammenhängende Angaben.
- Wir ziehen Schlussfolgerungen über die Angemessenheit der Anwendung des Rechnungslegungsgrundsatzes der Fortführung der Unternehmenstätigkeit durch die gesetzlichen Vertreter sowie, auf der Grundlage der erlangten Prüfungsnachweise, ob eine wesentliche Unsicherheit im Zusammenhang mit Ereignissen oder Gegebenheiten besteht, die bedeutsame Zweifel an der Fähigkeit der Gesellschaft zur Fortführung der Unternehmenstätigkeit aufwerfen kann. Falls wir die Schlussfolgerung ziehen, dass eine wesentliche Unsicherheit besteht, sind wir verpflichtet, in unserem Bestätigungsvermerk auf die dazugehörigen Angaben im Jahresabschluss aufmerksam zu machen oder, falls diese Angaben unangemessen sind, unser Prüfungsurteil zu modifizieren. Wir ziehen unsere Schlussfolgerungen auf der Grundlage der bis zum Datum unseres Bestätigungsvermerks erlangten Prüfungsnachweise. Zukünftige Ereignisse oder Gegebenheiten können jedoch die Abkehr der Gesellschaft von der Fortführung der Unternehmenstätigkeit zur Folge haben.
- Wir beurteilen die Gesamtdarstellung, den Aufbau und den Inhalt des Jahresabschlusses einschließlich der Angaben sowie ob der Jahresabschluss die zugrunde liegenden Geschäftsvorfälle und Ereignisse in einer Weise wiedergibt, dass ein möglichst getreues Bild erreicht wird.
- Wir tauschen uns mit dem Prüfungsausschuss unter anderem über den geplanten Umfang und die geplante zeitliche Einteilung der Abschlussprüfung sowie über bedeutsame Prüfungsfeststellungen, einschließlich etwaiger bedeutsamer Mängel im internen Kontrollsystem, die wir während unserer Abschlussprüfung erkennen, aus.
- Wir geben dem Prüfungsausschuss auch eine Erklärung ab, dass wir die relevanten beruflichen Verhaltensanforderungen zur Unabhängigkeit eingehalten haben und uns mit ihnen über alle Beziehungen und sonstigen Sachverhalte austauschen, von denen vernünftigerweise angenommen werden kann, dass sie sich auf unsere Unabhängigkeit und sofern einschlägig damit zusammenhängende Schutzmaßnahmen auswirken.



— Wir bestimmen von den Sachverhalten, über die wir uns mit dem Prüfungsausschuss ausgetauscht haben, diejenigen Sachverhalte, die am bedeutsamsten für die Prüfung des Konzernabschlusses des Geschäftsjahres waren und daher die besonders wichtigen Prüfungssachverhalte sind. Wir beschreiben diese Sachverhalte in unserem Bestätigungsvermerk, es sei denn, Gesetze oder andere Rechtsvorschriften schließen die öffentliche Angabe des Sachverhalts aus oder wir bestimmen in äußerst seltenen Fällen, dass ein Sachverhalt nicht in unserem Bestätigungsvermerk mitgeteilt werden sollte, weil vernünftigerweise erwartet wird, dass die negativen Folgen einer solchen Mitteilung deren Vorteile für das öffentliche Interesse übersteigen würden.

#### Sonstige gesetzliche und andere rechtliche Anforderungen

#### **Bericht zum Lagebericht**

Der Lagebericht ist auf Grund der österreichischen unternehmensrechtlichen Vorschriften darauf zu prüfen, ob er mit dem Jahresabschluss in Einklang steht und ob er nach den geltenden rechtlichen Anforderungen aufgestellt wurde.

Die gesetzlichen Vertreter sind verantwortlich für die Aufstellung des Lageberichtes in Übereinstimmung mit den österreichischen unternehmensrechtlichen Vorschriften.

Wir haben unsere Prüfung in Übereinstimmung mit den Berufsgrundsätzen zur Prüfung des Lageberichtes durchgeführt.

#### Urteil

Nach unserer Beurteilung ist der Lagebericht nach den geltenden rechtlichen Anforderungen aufgestellt worden, enthält die nach § 243a UGB zutreffenden Angaben, und steht in Einklang mit dem Jahresabschluss.

#### Erklärung

Angesichts der bei der Prüfung des Jahresabschlusses gewonnenen Erkenntnisse und des gewonnenen Verständnisses über die Gesellschaft und ihr Umfeld wurden wesentliche fehlerhafte Angaben im Lagebericht nicht festgestellt.



#### Auftragsverantwortlicher Wirtschaftsprüfer

Der für die Abschlussprüfung auftragsverantwortliche Wirtschaftsprüfer ist Herr Mag. Ernst Pichler.

Linz, am 10. März 2017

nd Steuer

KPMG Austria GmbH Wirtschaftsprüfungs- und Steuerberatungsgesellschaft

> Mag. Ernst Pichler Wirtschaftsprüfer

### ERKLÄRUNG DER GESETZLICHEN VERTRETER

Wir bestätigen nach bestem Wissen, dass der im Einklang mit den maßgebenden Rechnungslegungsstandards aufgestellte Konzernabschluss ein möglichst getreues Bild der Vermögens-, Finanz- und Ertragslage des Konzerns vermittelt, dass der Konzernlagebericht den Geschäftsverlauf, das Geschäftsergebnis und die Lage des Konzerns so darstellt, dass ein möglichst getreues Bild der Vermögens-, Finanz- und Ertragslage des Konzerns entsteht, und dass der Konzernlagebericht die wesentlichen Risiken und Ungewissheiten beschreibt, denen der Konzern ausgesetzt ist.

Wir bestätigen nach bestem Wissen, dass der im Einklang mit den maßgebenden Rechnungslegungsstandards aufgestellte Jahresabschluss des Mutterunternehmens ein möglichst getreues Bild der Vermögens-, Finanz- und Ertragslage des Unternehmens vermittelt, dass der Lagebericht den Geschäftsverlauf, das Geschäftsergebnis und die Lage des Unternehmens so darstellt, dass ein möglichst getreues Bild der Vermögens-, Finanz- und Ertragslage entsteht, und dass der Lagebericht die wesentlichen Risiken und Ungewissheiten beschreibt, denen das Unternehmen ausgesetzt ist.

Wels, im März 2017

Der Vorstand der KTM Industries AG

DI Stefan Pierer

Mag. Friedrich Roithner

Ing. Alfred Hörtenhuber

Mag. Wolfgang Plasser